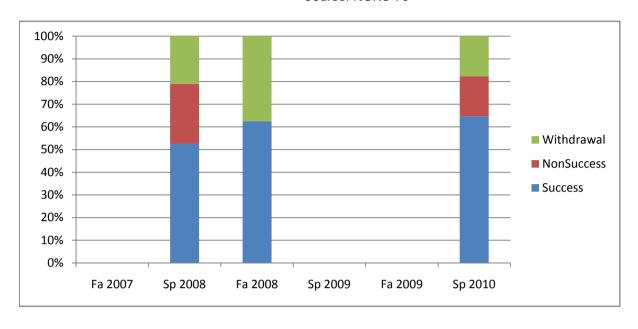
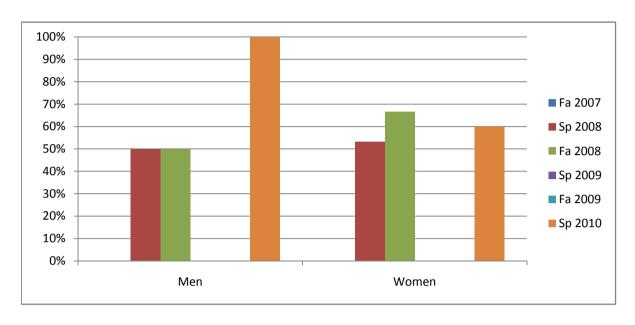
Chabot Success, Non-Success, and Withdrawal Rates By Semester Course: NURS 70



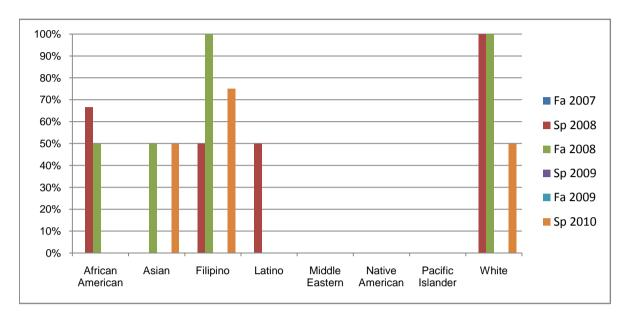
	Fa 2007	Sp 2008	Fa 2008	Sp 2009	Fa 2009	Sp 2010
Success	0%	53%	63%	0%	0%	65%
Non-Success	0%	26%	0%	0%	0%	18%
Withdrawal	0%	21%	38%	0%	0%	18%
Total Percent	0%	100%	100%	0%	0%	100%
Total Enrolled	0	19	8	0	0	17

Chabot Success Rates By Gender and Semester Course: NURS 70



	Fa 2007	Sp 2008	Fa 2008	Sp 2009	Fa 2009	Sp 2010
Men						
Success	0%	50%	50%	0%	0%	100%
Non-Success	0%	25%	0%	0%	0%	0%
Withdrawal	0%	25%	50%	0%	0%	0%
Total Percent	0%	100%	100%	0%	0%	100%
Total Enrolled	0	4	2	0	0	2
Women						
Success	0%	53%	67%	0%	0%	60%
Non-Success	0%	27%	0%	0%	0%	20%
Withdrawal	0%	20%	33%	0%	0%	20%
Total Percent	0%	100%	100%	0%	0%	100%
Total Enrolled	0	15	6	0	0	15

Chabot Success Rates By Ethnicity and Semester Course: NURS 70



		Fa 2007	Sp 2008	Fa 2008	Sp 2009	Fa 2009	Sp 2010
African Ar	merican						
	Success	0%	67%	50%	0%	0%	0%
	Non-Success	0%	33%	0%	0%	0%	0%
	Withdrawal	0%	0%	50%	0%	0%	0%
	Total Percent	0%	100%	100%	0%	0%	0%
	Total Enrolled	0	6	2	0	0	0
Asian							
	Success	0%	0%	50%	0%	0%	50%
	Non-Success	0%	50%	0%	0%	0%	0%
	Withdrawal	0%	50%	50%	0%	0%	50%
	Total Percent	0%	100%	100%	0%	0%	100%
	Total Enrolled	0	4	2	0	0	2
Filipino							
	Success	0%	50%	100%	0%	0%	75%
	Non-Success	0%	0%	0%	0%	0%	25%
	Withdrawal	0%	50%	0%	0%	0%	0%
	Total Percent	0%	100%	100%	0%	0%	100%
	Total Enrolled	0	4	2	0	0	8
Latino							
	Success	0%		0%	0%		0%
	Non-Success	0%		0%	0%		0%
	Withdrawal	0%	0%	100%	0%	0%	0%
	Total Percent	0%	100%	100%	0%	0%	0%
	Total Enrolled	0	2	1	0	0	0
Middle Ea	stern						
	Success	0%	0%	0%	0%		0%
	Non-Success	0%	0%	0%	0%	0%	0%
	Withdrawal	0%	0%	0%	0%	0%	0%

	Total Percent	0%	0%	0%	0%	0%	0%
	Total Enrolled	0	0	0	0	0	0
Native Ar	nerican						
	Success	0%	0%	0%	0%	0%	0%
	Non-Success	0%	0%	0%	0%	0%	0%
	Withdrawal	0%	0%	0%	0%	0%	0%
	Total Percent	0%	0%	0%	0%	0%	0%
	Total Enrolled	0	0	0	0	0	0
Pacific Is	lander						
	Success	0%	0%	0%	0%	0%	0%
	Non-Success	0%	0%	0%	0%	0%	0%
	Withdrawal	0%	0%	0%	0%	0%	0%
	Total Percent	0%	0%	0%	0%	0%	0%
	Total Enrolled	0	0	0	0	0	0
White							
	Success	0%	100%	100%	0%	0%	50%
	Non-Success	0%	0%	0%	0%	0%	25%
	Withdrawal	0%	0%	0%	0%	0%	25%
	Total Percent	0%	100%	100%	0%	0%	100%
	Total Enrolled	0	2	1	0	0	4