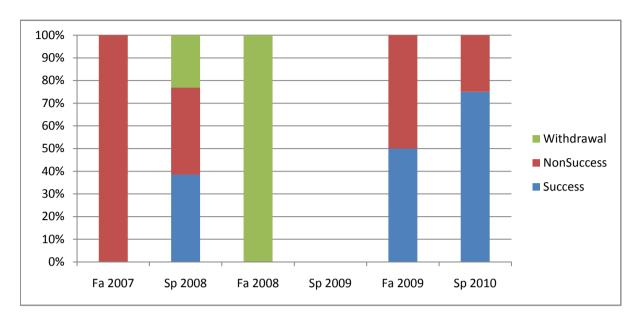
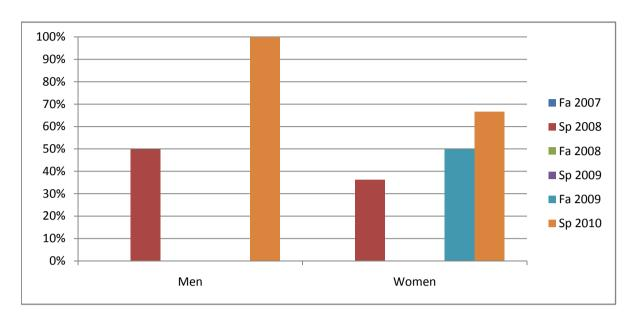
Chabot Success, Non-Success, and Withdrawal Rates By Semester Course: NURS 81



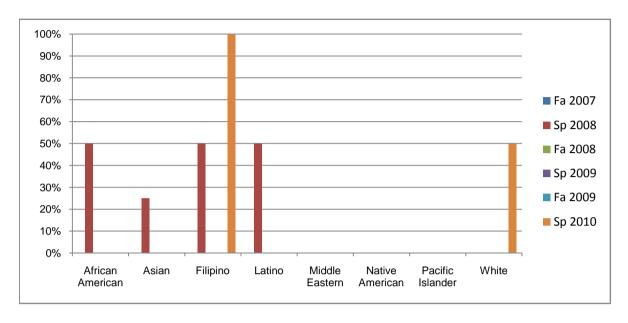
	Fa 2007	Sp 2008	Fa 2008	Sp 2009	Fa 2009	Sp 2010
Success	0%	38%	0%	0%	50%	75%
Non-Success	100%	38%	0%	0%	50%	25%
Withdrawal	0%	23%	100%	0%	0%	0%
Total Percent	100%	100%	100%	0%	100%	100%
Total Enrolled	1	13	1	0	2	4

Chabot Success Rates By Gender and Semester Course: NURS 81



	Fa 2007	Sp 2008	Fa 2008	Sp 2009	Fa 2009	Sp 2010
Men		•		•		•
Success	0%	50%	0%	0%	0%	100%
Non-Success	0%	50%	0%	0%	0%	0%
Withdrawal	0%	0%	100%	0%	0%	0%
Total Percent	0%	100%	100%	0%	0%	100%
Total Enrolled	0	2	1	0	0	1
Women						
Success	0%	36%	0%	0%	50%	67%
Non-Success	100%	36%	0%	0%	50%	33%
Withdrawal	0%	27%	0%	0%	0%	0%
Total Percent	100%	100%	0%	0%	100%	100%
Total Enrolled	1	11	0	0	2	3

Chabot Success Rates By Ethnicity and Semester Course: NURS 81



	Fa 2007	Sp 2008	Fa 2008	Sp 2009	Fa 2009	Sp 2010
African American		-		-		-
Success	0	% 50%	0%	0%	0%	0%
Non-Succ	cess 100°	% 50%	0%	0%	0%	0%
Withdrawa	al 0º	% 0%	0%	0%	0%	0%
Total Perc	cent 100°	% 100%	0%	0%	0%	0%
Total Enro	olled	1 4	۰ ا	0	0	0
Asian						
Success	0,	% 25%	0%	0%	0%	0%
Non-Succ	cess 0°	% 0%	0%	0%	0%	0%
Withdrawa	al 0º	% 75%	100%	0%	0%	0%
Total Perc	cent 0°	% 100%	100%	0%	0%	0%
Total Enro	olled	0	1	0	0	0
Filipino						
Success	0	% 50%	0%	0%	0%	100%
Non-Succ	cess 0°	% 50%	0%	0%	0%	0%
Withdrawa	al 0º	% 0%	0%	0%	0%	0%
Total Perc	cent 0°	% 100%	0%	0%	0%	100%
Total Enro	olled	0 2	2 0	0	0	2
Latino						
Success	0	% 50%	0%	0%	0%	0%
Non-Succ				0%	0%	0%
Withdrawa	al 0º	% 0%	0%	0%	0%	0%
Total Perc	cent 0°	% 100%	0%	0%	0%	0%
Total Enro	olled	0 2	2 0	0	0	0
Middle Eastern						
Success	0				0%	0%
Non-Succ				0%	0%	0%
Withdrawa	al 0º	% 0%	0%	0%	0%	0%

	Total Percent	0%	0%	0%	0%	0%	0%
	Total Enrolled	0	0	0	0	0	0
Native Ar	nerican						
	Success	0%	0%	0%	0%	0%	0%
	Non-Success	0%	0%	0%	0%	0%	0%
	Withdrawal	0%	0%	0%	0%	0%	0%
	Total Percent	0%	0%	0%	0%	0%	0%
	Total Enrolled	0	0	0	0	0	0
Pacific Is	lander						
	Success	0%	0%	0%	0%	0%	0%
	Non-Success	0%	0%	0%	0%	100%	0%
	Withdrawal	0%	0%	0%	0%	0%	0%
	Total Percent	0%	0%	0%	0%	100%	0%
	Total Enrolled	0	0	0	0	1	0
White							
	Success	0%	0%	0%	0%	0%	50%
	Non-Success	0%	100%	0%	0%	0%	50%
	Withdrawal	0%	0%	0%	0%	0%	0%
	Total Percent	0%	100%	0%	0%	0%	100%
	Total Enrolled	0	1	0	0	0	2