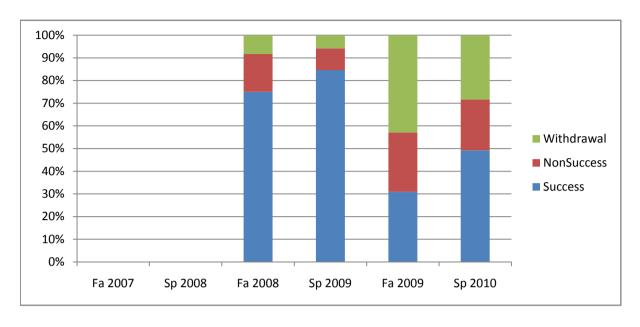
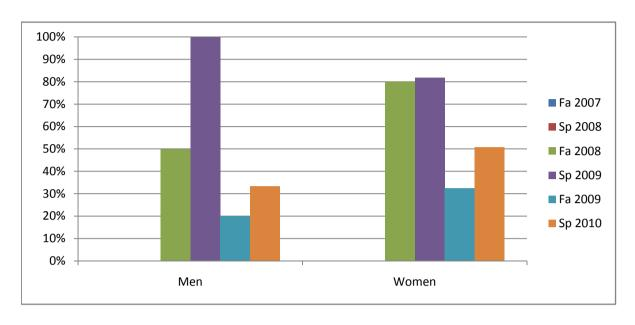
Chabot Success, Non-Success, and Withdrawal Rates By Semester Course: NURS 87



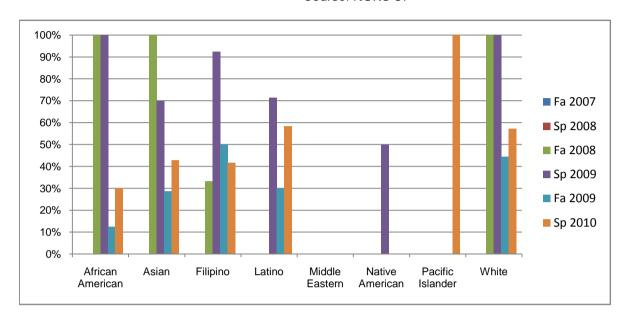
	Fa 2007	Sp 2008	Fa 2008	Sp 2009	Fa 2009	Sp 2010
Success	0%	0%	75%	85%	31%	49%
Non-Success	0%	0%	17%	10%	26%	22%
Withdrawal	0%	0%	8%	6%	43%	28%
Total Percent	0%	0%	100%	100%	100%	100%
Total Enrolled	0	0	12	52	42	67

Chabot Success Rates By Gender and Semester Course: NURS 87



	Fa 2007	Sp 2008	Fa 2008	Sp 2009	Fa 2009	Sp 2010
Men		•		•		
Success	0%	0%	50%	100%	20%	33%
Non-Success	0%	0%	0%	0%	20%	33%
Withdrawal	0%	0%	50%	0%	60%	33%
Total Percent	0%	0%	100%	100%	100%	100%
Total Enrolled	0	0	2	6	5	6
Women						
Success	0%	0%	80%	82%	32%	51%
Non-Success	0%	0%	20%	11%	27%	21%
Withdrawal	0%	0%	0%	7%	41%	28%
Total Percent	0%	0%	100%	100%	100%	100%
Total Enrolled	0	0	10	44	37	61

Chabot Success Rates By Ethnicity and Semester Course: NURS 87



		Fa 2007	Sp 2008	Fa 2008	Sp 2009	Fa 2009	Sp 2010
African Ar	nerican						
	Success	0%	0%	100%	100%	13%	30%
	Non-Success	0%	0%	0%	0%	38%	40%
	Withdrawal	0%	0%	0%	0%	50%	30%
	Total Percent	0%	0%	100%	100%	100%	100%
	Total Enrolled	0	0	1	1	8	10
Asian							
	Success	0%	0%	100%	70%	29%	43%
	Non-Success	0%	0%	0%	20%	14%	14%
	Withdrawal	0%	0%	0%	10%	57%	43%
	Total Percent	0%	0%	100%	100%	100%	100%
	Total Enrolled	0	0	3	10	7	7
Filipino							
	Success	0%	0%	33%	92%	50%	42%
	Non-Success	0%	0%	33%	0%	17%	17%
	Withdrawal	0%	0%	33%	8%	33%	42%
	Total Percent	0%	0%	100%	100%	100%	100%
	Total Enrolled	0	0	3	13	6	12
Latino							
	Success	0%	0%	0%	71%	30%	58%
	Non-Success	0%	0%	100%	29%	30%	17%
	Withdrawal	0%	0%	0%	0%	40%	25%
	Total Percent	0%	0%	100%	100%	100%	100%
	Total Enrolled	0	0	1	7	10	12
Middle Ea	stern						
	Success	0%	0%	0%	0%	0%	0%
	Non-Success	0%	0%	0%	0%	0%	0%
	Withdrawal	0%	0%	0%	0%	0%	0%

	Total Percent	0%	0%	0%	0%	0%	0%
	Total Enrolled	0	0	0	0	0	0
Native A	merican						
	Success	0%	0%	0%	50%	0%	0%
	Non-Success	0%	0%	0%	50%	0%	0%
	Withdrawal	0%	0%	0%	0%	0%	0%
	Total Percent	0%	0%	0%	100%	0%	0%
	Total Enrolled	0	0	0	2	0	0
Pacific Is	slander						
	Success	0%	0%	0%	0%	0%	100%
	Non-Success	0%	0%	0%	0%	0%	0%
	Withdrawal	0%	0%	0%	0%	0%	0%
	Total Percent	0%	0%	0%	0%	0%	100%
	Total Enrolled	0	0	0	0	0	1
White							
	Success	0%	0%	100%	100%	44%	57%
	Non-Success	0%	0%	0%	0%	22%	29%
	Withdrawal	0%	0%	0%	0%	33%	14%
	Total Percent	0%	0%	100%	100%	100%	100%
	Total Enrolled	0	0	3	13	9	21