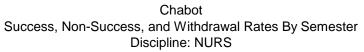
Discipline: NURS

Sp 2009

Fa 2009

Sp 2010



	Fa 2007	Sp 2008	Fa 2008	Sp 2009	Fa 2009	Sp 2010
Success	85%	89%	87%	92%	85%	79%
Non-Success	3%	7%	4%	4%	7%	11%
Withdrawal	12%	5%	9%	4%	8%	10%
Total Percent	100%	100%	100%	100%	100%	100%
Total Enrolled	439	531	517	345	558	382

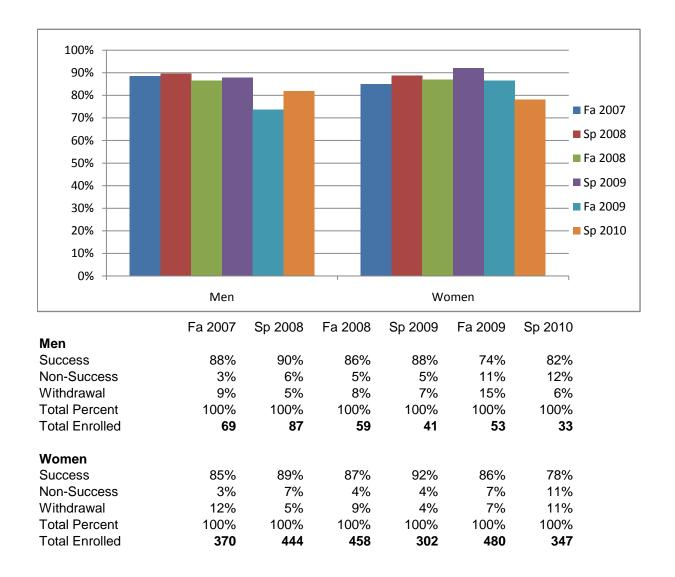
Fa 2008

Sp 2008

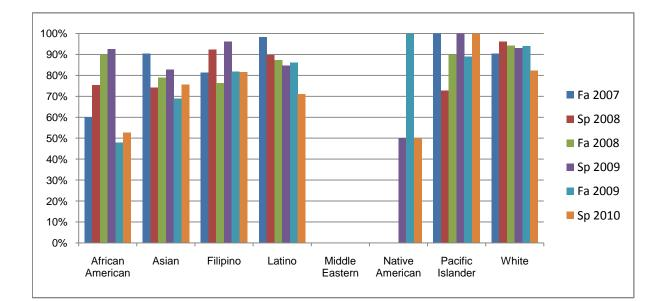
Fa 2007

30% 20% 10% 0%

Chabot Success Rates By Gender and Semester Discipline: NURS



Ethnicity_Totals_Discipline



Chabot Success Rates By Ethnicity and Semester Discipline: NURS

		Fa 2007	Sp 2008	Fa 2008	Sp 2009	Fa 2009	Sp 2010
African American							
	Success	60%	75%	90%	93%	48%	53%
	Non-Success	9%	25%	0%	4%	24%	21%
	Withdrawal	31%	0%	10%	4%	28%	26%
	Total Percent	100%	100%	100%	100%	100%	100%
	Total Enrolled	45	57	30	27	25	19
Asian							
	Success	90%	74%	79%	83%	69%	76%
	Non-Success	6%	7%	3%	9%	9%	8%
	Withdrawal	3%	19%	18%	9%	22%	16%
	Total Percent	100%	100%	100%	100%	100%	100%
	Total Enrolled	31	54	76	35	74	49
Filipino							
•	Success	81%	92%	76%	96%	82%	82%
	Non-Success	4%	2%	6%	3%	10%	10%
	Withdrawal	15%	5%	18%	1%	8%	8%
	Total Percent	100%	100%	100%	100%	100%	100%
	Total Enrolled	112	129	114	77	99	87
Latino							
	Success	98%	90%	87%	85%	86%	71%
	Non-Success	2%	9%	9%	10%	8%	16%
	Withdrawal	0%	1%	4%	5%	6%	13%
	Total Percent	100%	100%	100%	100%	100%	100%
	Total Enrolled	61	77	47	39	87	38
Middle E	astern						
	Success	0%	0%	0%	0%	0%	0%
	Non-Success	0%	0%	0%	0%	0%	0%
	Withdrawal	0%	0%	0%	0%	0%	0%

	Total Percent	0%	0%	0%	0%	0%	0%	
	Total Enrolled	0	0	0	0	0	0	
Native A	merican							
	Success	0%	0%	0%	50%	100%	50%	
	Non-Success	0%	0%	0%	50%	0%	0%	
	Withdrawal	0%	0%	0%	0%	0%	50%	
	Total Percent	0%	0%	0%	100%	100%	100%	
	Total Enrolled	0	0	0	2	12	4	
Pacific Islander								
	Success	100%	73%	90%	100%	89%	100%	
	Non-Success	0%	18%	10%	0%	11%	0%	
	Withdrawal	0%	9%	0%	0%	0%	0%	
	Total Percent	100%	100%	100%	100%	100%	100%	
	Total Enrolled	16	22	10	7	18	7	
White								
	Success	90%	96%	94%	93%	94%	82%	
	Non-Success	1%	2%	2%	2%	2%	12%	
	Withdrawal	9%	2%	3%	5%	4%	5%	
	Total Percent	100%	100%	100%	100%	100%	100%	
	Total Enrolled	136	154	206	127	200	153	