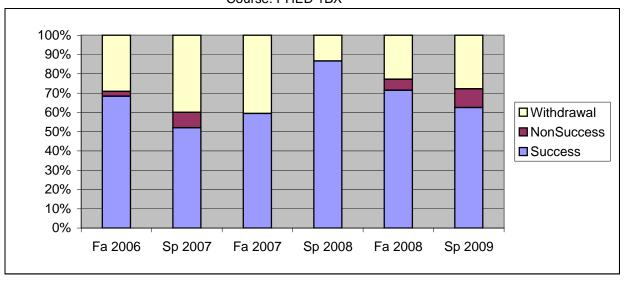
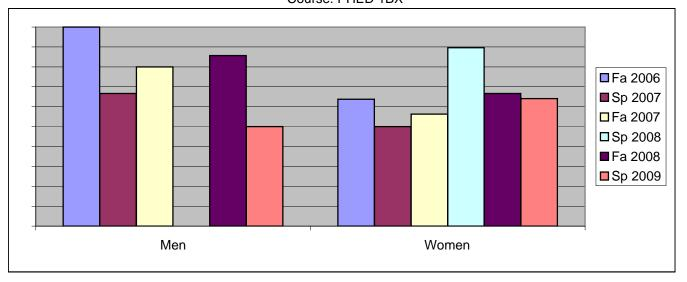
Chabot Success, Non-Success, and Withdrawal Rates By Semester Course: PHED 1BX



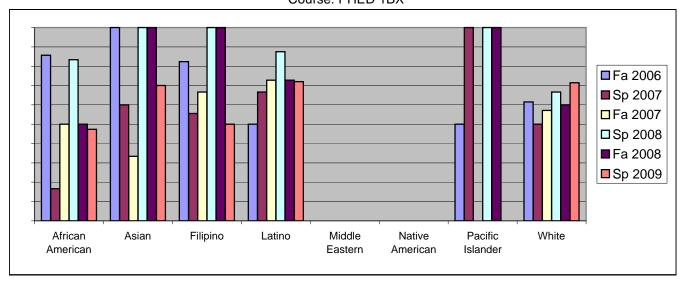
|                | Fa 2006 | Sp 2007 | Fa 2007 | Sp 2008 | Fa 2008 | Sp 2009 |
|----------------|---------|---------|---------|---------|---------|---------|
| Success        | 68%     | 52%     | 59%     | 87%     | 71%     | 63%     |
| Non-Success    | 3%      | 8%      | 0%      | 0%      | 6%      | 10%     |
| Withdrawal     | 29%     | 40%     | 41%     | 13%     | 23%     | 28%     |
| Total Percent  | 100%    | 100%    | 100%    | 100%    | 100%    | 100%    |
| Total Enrolled | 79      | 50      | 37      | 30      | 35      | 72      |

Chabot Success Rates By Gender and Semester Course: PHED 1BX



|                | Fa 2006 | Sp 2007 | Fa 2007 | Sp 2008 | Fa 2008 | Sp 2009 |
|----------------|---------|---------|---------|---------|---------|---------|
| Men            |         | •       |         | ·       |         |         |
| Success        | 100%    | 67%     | 80%     | 0%      | 86%     | 50%     |
| Non-Success    | 0%      | 0%      | 0%      | 0%      | 0%      | 13%     |
| Withdrawal     | 0%      | 33%     | 20%     | 100%    | 14%     | 38%     |
| Total Percent  | 100%    | 100%    | 100%    | 100%    | 100%    | 100%    |
| Total Enrolled | 8       | 3       | 5       | 1       | 7       | 8       |
| Women          |         |         |         |         |         |         |
| Success        | 64%     | 50%     | 56%     | 90%     | 67%     | 64%     |
| Non-Success    | 3%      | 9%      | 0%      | 0%      | 7%      | 9%      |
| Withdrawal     | 33%     | 41%     | 44%     | 10%     | 26%     | 27%     |
| Total Percent  | 100%    | 100%    | 100%    | 100%    | 100%    | 100%    |
| Total Enrolled | 69      | 46      | 32      | 29      | 27      | 64      |

Chabot Success Rates By Ethnicity and Semester Course: PHED 1BX



|           |                | Fa 2006 | Sp 2007 | Fa 2007 | Sp 2008 | Fa 2008 | Sp 2009 |
|-----------|----------------|---------|---------|---------|---------|---------|---------|
| African A | merican        |         |         |         |         |         |         |
|           | Success        | 86%     | 17%     | 50%     | 83%     | 50%     | 47%     |
|           | Non-Success    | 0%      | 17%     | 0%      | 0%      | 10%     | 16%     |
|           | Withdrawal     | 14%     | 67%     | 50%     | 17%     | 40%     | 37%     |
|           | Total Percent  | 100%    | 100%    | 100%    | 100%    | 100%    | 100%    |
|           | Total Enrolled | 7       | 6       | 8       | 12      | 10      | 19      |
| Asian     |                |         |         |         |         |         |         |
|           | Success        | 100%    | 60%     | 33%     | 100%    | 100%    | 70%     |
|           | Non-Success    | 0%      | 0%      | 0%      | 0%      | 0%      | 10%     |
|           | Withdrawal     | 0%      | 40%     | 67%     | 0%      | 0%      | 20%     |
|           | Total Percent  | 100%    | 100%    | 100%    | 100%    | 100%    | 100%    |
|           | Total Enrolled | 10      | 5       | 3       | 4       | 4       | 10      |
| Filipino  |                |         |         |         |         |         |         |
|           | Success        | 82%     | 56%     | 67%     | 100%    | 100%    | 50%     |
|           | Non-Success    | 0%      | 0%      | 0%      | 0%      | 0%      | 17%     |
|           | Withdrawal     | 18%     | 44%     | 33%     | 0%      | 0%      | 33%     |
|           | Total Percent  | 100%    | 100%    | 100%    | 100%    | 100%    | 100%    |
|           | Total Enrolled | 17      | 9       | 3       | 1       | 3       | 6       |
| Latino    |                |         |         |         |         |         |         |
|           | Success        | 50%     | 67%     | 73%     | 88%     | 73%     | 72%     |
|           | Non-Success    | 9%      | 13%     | 0%      | 0%      | 0%      | 4%      |
|           | Withdrawal     | 41%     | 20%     | 27%     | 13%     | 27%     | 24%     |
|           | Total Percent  | 100%    | 100%    | 100%    | 100%    | 100%    | 100%    |
|           | Total Enrolled | 22      | 15      | 11      | 8       | 11      | 25      |
| Middle E  | astern         |         |         |         |         |         |         |
|           | Success        | 0%      | 0%      | 0%      | 0%      | 0%      | 0%      |
|           | Non-Success    | 0%      | 0%      | 0%      | 0%      | 0%      | 0%      |
|           | Withdrawal     | 0%      | 0%      | 0%      | 0%      | 0%      | 0%      |
|           | Total Percent  | 0%      | 0%      | 0%      | 0%      | 0%      | 0%      |
|           | Total Enrolled | 0       | 0       | 0       | 0       | 0       | 0       |
| Native A  | merican        |         |         |         |         |         |         |
|           | Success        | 0%      | 0%      | 0%      |         |         |         |
|           | Non-Success    | 0%      | 0%      | 0%      | 0%      | 0%      | 0%      |
|           | Withdrawal     | 0%      | 100%    | 0%      | 0%      | 0%      | 0%      |
|           |                |         |         |         |         |         |         |

|            | Total Percent  | 0%    | 100% | 0%    | 0%   | 0%    | 0%     |  |
|------------|----------------|-------|------|-------|------|-------|--------|--|
|            | Total Enrolled | 0     | 2    | 0     | 0    | 0     | 0      |  |
| Pacific Is | slander        |       |      |       |      |       |        |  |
|            | Success        | 50%   | 100% | 0%    | 100% | 100%  | 0%     |  |
|            | Non-Success    | 0%    | 0%   | 0%    | 0%   | 0%    | 0%     |  |
|            | Withdrawal     | 50%   | 0%   | 100%  | 0%   | 0%    | 100%   |  |
|            | Total Percent  | 100%  | 100% | 100%  | 100% | 100%  | 100%   |  |
|            | Total Enrolled | 2     | 1    | 1     | 1    | 1     | 1      |  |
| White      |                |       |      |       |      |       |        |  |
|            | Success        | 62%   | 50%  | 57%   | 67%  | 60%   | 71%    |  |
|            |                | 0= /0 | 0070 | 01 /0 | 01/0 | 00 /0 | 1 1 70 |  |
|            | Non-Success    | 0%    | 17%  | 0%    | 0%   | 20%   | 0%     |  |
|            |                |       |      |       |      |       |        |  |
|            | Non-Success    | 0%    | 17%  | 0%    | 0%   | 20%   | 0%     |  |