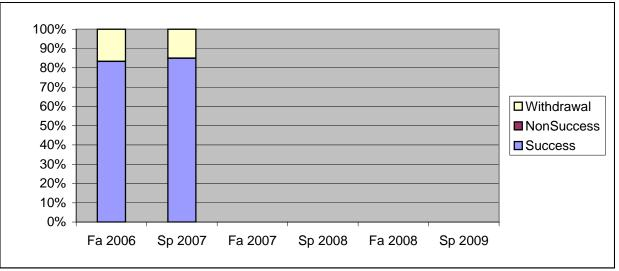
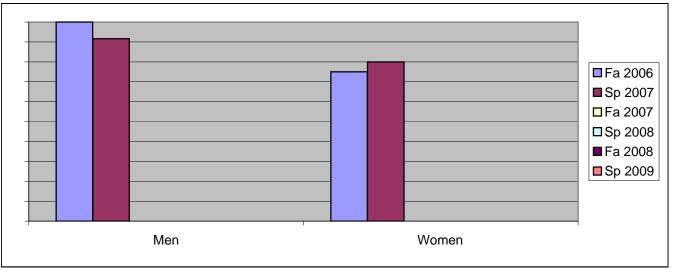
Chabot Success, Non-Success, and Withdrawal Rates By Semester Course: PHED 1TN2



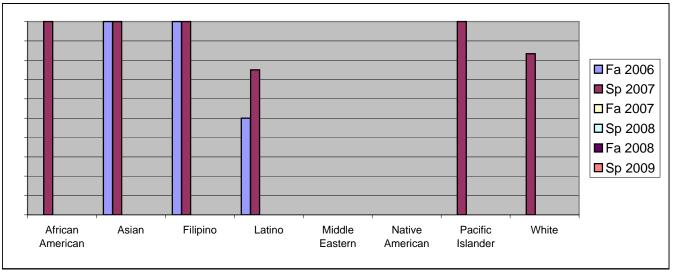
	Fa 2006	Sp 2007	Fa 2007	Sp 2008	Fa 2008	Sp 2009
Success	83%	85%	0%	0%	0%	0%
Non-Success	0%	0%	0%	0%	0%	0%
Withdrawal	17%	15%	0%	0%	0%	0%
Total Percent	100%	100%	0%	0%	0%	0%
Total Enrolled	6	20	0	0	0	0

## Chabot Success Rates By Gender and Semester Course: PHED 1TN2



	Fa 2006	Sp 2007	Fa 2007	Sp 2008	Fa 2008	Sp 2009
Men						
Success	100%	92%	0%	0%	0%	0%
Non-Success	0%	0%	0%	0%	0%	0%
Withdrawal	0%	8%	0%	0%	0%	0%
Total Percent	100%	100%	0%	0%	0%	0%
Total Enrolled	2	12	0	0	0	0
Women						
Success	75%	80%	0%	0%	0%	0%
Non-Success	0%	0%	0%	0%	0%	0%
Withdrawal	25%	20%	0%	0%	0%	0%
Total Percent	100%	100%	0%	0%	0%	0%
Total Enrolled	4	5	0	0	0	0

Chabot Success Rates By Ethnicity and Semester Course: PHED 1TN2



		Fa 2006	Sp 2007	Fa 2007	Sp 2008	Fa 2008	Sp 2009	
African American								
	Success	0%	100%	0%	0%	0%	0%	
	Non-Success	0%	0%		0%	0%	0%	
	Withdrawal	0%	0%	0%	0%	0%	0%	
	Total Percent	0%	100%	0%	0%	0%	0%	
	Total Enrolled	0	1	0	0	0	0	
Asian								
	Success	100%	100%	0%	0%	0%	0%	
	Non-Success	0%	0%	0%	0%	0%	0%	
	Withdrawal	0%	0%	0%	0%	0%	0%	
	Total Percent	100%	100%	0%	0%	0%	0%	
	Total Enrolled	2	4	0	0	0	0	
Filipino								
	Success	100%	100%	0%	0%	0%	0%	
	Non-Success	0%	0%	0%	0%	0%	0%	
	Withdrawal	0%	0%	0%	0%	0%	0%	
	Total Percent	100%	100%	0%	0%	0%	0%	
	Total Enrolled	1	2	0	0	0	0	
Latino								
	Success	50%	75%	0%	0%	0%	0%	
	Non-Success	0%	0%	0%	0%	0%	0%	
	Withdrawal	50%	25%	0%	0%	0%	0%	
	Total Percent	100%	100%	0%	0%	0%	0%	
	Total Enrolled	2	4	0	0	0	0	
Middle Eastern								
	Success	0%	0%	0%	0%	0%	0%	
	Non-Success	0%	0%	0%	0%	0%	0%	
	Withdrawal	0%	0%	0%	0%	0%	0%	
	Total Percent	0%	0%	0%	0%	0%	0%	
	Total Enrolled	0	0	0	0	0	0	
Native American								
	Success	0%	0%	0%	0%	0%	0%	
	Non-Success	0%	0%	0%	0%	0%	0%	
	Withdrawal	0%	0%	0%	0%	0%	0%	

	Total Percent	0%	0%	0%	0%	0%	0%
	Total Enrolled	0	0	0	0	0	0
Pacific Is	slander						
	Success	0%	100%	0%	0%	0%	0%
	Non-Success	0%	0%	0%	0%	0%	0%
	Withdrawal	0%	0%	0%	0%	0%	0%
	Total Percent	0%	100%	0%	0%	0%	0%
	Total Enrolled	0	1	0	0	0	0
White							
	Success	0%	83%	0%	0%	0%	0%
	Non-Success	0%	0%	0%	0%	0%	0%
	Withdrawal	0%	17%	0%	0%	0%	0%
	Total Percent	0%	100%	0%	0%	0%	0%
	Total Enrolled	0	6	0	0	0	0