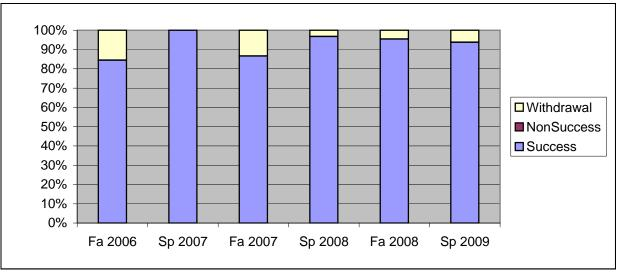
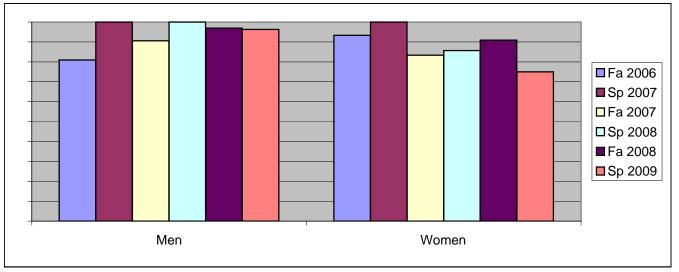
Chabot Success, Non-Success, and Withdrawal Rates By Semester Course: PHED 27



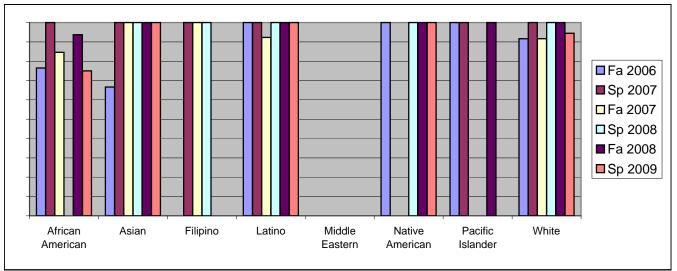
	Fa 2006	Sp 2007	Fa 2007	Sp 2008	Fa 2008	Sp 2009
Success	84%	100%	87%	97%	95%	94%
Non-Success	0%	0%	0%	0%	0%	0%
Withdrawal	16%	0%	13%	3%	5%	6%
Total Percent	100%	100%	100%	100%	100%	100%
Total Enrolled	58	19	45	31	44	32

Chabot Success Rates By Gender and Semester Course: PHED 27



	Fa 2006	Sp 2007	Fa 2007	Sp 2008	Fa 2008	Sp 2009
Men						
Success	81%	100%	91%	100%	97%	96%
Non-Success	0%	0%	0%	0%	0%	0%
Withdrawal	19%	0%	9%	0%	3%	4%
Total Percent	100%	100%	100%	100%	100%	100%
Total Enrolled	42	14	32	24	33	27
Women						
Success	93%	100%	83%	86%	91%	75%
Non-Success	0%	0%	0%	0%	0%	0%
Withdrawal	7%	0%	17%	14%	9%	25%
Total Percent	100%	100%	100%	100%	100%	100%
Total Enrolled	15	4	12	7	11	4

Chabot Success Rates By Ethnicity and Semester Course: PHED 27



		Fa 2006	Sp 2007	Fa 2007	Sp 2008	Fa 2008	Sp 2009
African A							
	Success	76%	100%				
	Non-Success	0%	0%				
	Withdrawal	24%	0%	15%			
	Total Percent	100%	100%	100%	100%	100%	100%
	Total Enrolled	17	1	13	1	16	4
Asian							
	Success	67%	100%	100%	100%	100%	100%
	Non-Success	0%	0%	0%	0%	0%	0%
	Withdrawal	33%	0%	0%	0%	0%	0%
	Total Percent	100%	100%	100%	100%	100%	100%
	Total Enrolled	3	2	2	6	4	3
Filipino							
-	Success	0%	100%	100%	100%	0%	0%
	Non-Success	0%	0%	0%	0%	0%	0%
	Withdrawal	0%	0%	0%	0%	0%	0%
	Total Percent	0%	100%	100%	100%	0%	0%
	Total Enrolled	0	2	1	1	0	0
Latino							
	Success	100%	100%	92%	100%	100%	100%
	Non-Success	0%	0%	0%	0%	0%	0%
	Withdrawal	0%	0%	8%	0%	0%	0%
	Total Percent	100%	100%	100%	100%	100%	100%
	Total Enrolled	15	2	13	4	13	1
Middle E	astern						
	Success	0%	0%	0%	0%	0%	0%
	Non-Success	0%	0%	0%	0%	0%	0%
	Withdrawal	0%	0%	0%	0%	0%	0%
	Total Percent	0%	0%	0%	0%	0%	
	Total Enrolled	0	0	0	0		
Native A							
	Success	100%	0%	0%	100%	100%	100%
	Non-Success	0%	0%	0%			
	Withdrawal	0%	0%	0%			
		270	270	270	270	270	• • •

	Total Percent	100%	0%	0%	100%	100%	100%
	Total Enrolled	1	0	0	1	1	1
Pacific Is	slander						
	Success	100%	100%	0%	0%	100%	0%
	Non-Success	0%	0%	0%	0%	0%	0%
	Withdrawal	0%	0%	0%	0%	0%	0%
	Total Percent	100%	100%	0%	0%	100%	0%
	Total Enrolled	1	1	0	0	1	0
White							
	Success	92%	100%	92%	100%	100%	94%
	Non-Success	0%	0%	0%	0%	0%	0%
	Withdrawal	8%	0%	8%	0%	0%	6%
	Total Percent	100%	100%	100%	100%	100%	100%