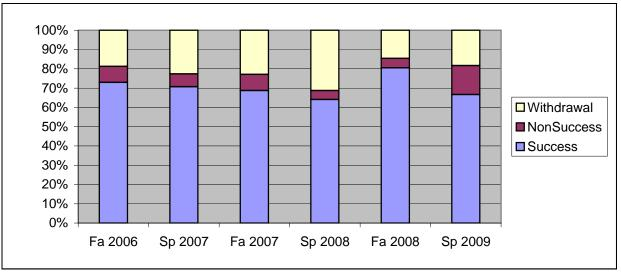
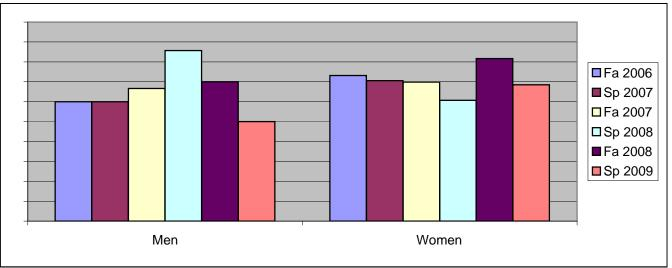
Chabot Success, Non-Success, and Withdrawal Rates By Semester Course: PHED 2AB



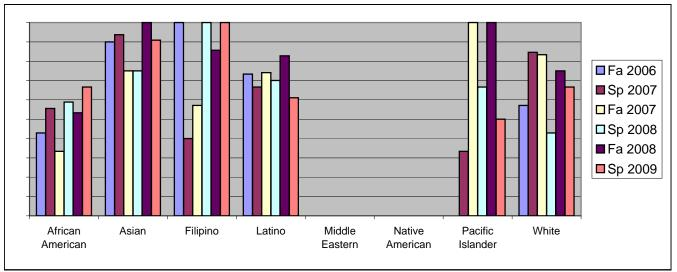
	Fa 2006	Sp 2007	Fa 2007	Sp 2008	Fa 2008	Sp 2009
Success	73%	71%	69%	64%	80%	67%
Non-Success	8%	7%	8%	5%	5%	15%
Withdrawal	19%	23%	23%	31%	15%	18%
Total Percent	100%	100%	100%	100%	100%	100%
Total Enrolled	48	75	83	64	82	60

Chabot Success Rates By Gender and Semester Course: PHED 2AB



	Fa 2006	Sp 2007	Fa 2007	Sp 2008	Fa 2008	Sp 2009
Men						
Success	60%	60%	67%	86%	70%	50%
Non-Success	40%	20%	11%	0%	10%	17%
Withdrawal	0%	20%	22%	14%	20%	33%
Total Percent	100%	100%	100%	100%	100%	100%
Total Enrolled	5	5	9	7	10	6
Momon						
Women						
Success	73%	71%	70%	61%	82%	69%
Non-Success	5%	6%	8%	5%	4%	15%
Withdrawal	22%	24%	22%	34%	14%	17%
Total Percent	100%	100%	100%	100%	100%	100%
Total Enrolled	41	68	73	56	71	54

Chabot Success Rates By Ethnicity and Semester Course: PHED 2AB



		Fa 2006	Sp 2007	Fa 2007	Sp 2008	Fa 2008	Sp 2009
African A							
	Success	43%					
	Non-Success	0%		0%			
	Withdrawal	57%		67%		33%	
	Total Percent	100%				100%	
	Total Enrolled	7	9	6	17	15	12
Asian							
	Success	90%					
	Non-Success	10%		0%			
	Withdrawal	0%	6%	25%		0%	
	Total Percent	100%					
	Total Enrolled	10	16	12	16	12	11
Filipino							
	Success	100%		57%			
	Non-Success	0%	0%	29%		0%	
	Withdrawal	0%	60%	14%	0%	14%	0%
	Total Percent	100%	100%	100%	100%	100%	100%
	Total Enrolled	5	5	14	5	7	1
Latino							
	Success	73%	67%	74%	70%	83%	61%
	Non-Success	20%	7%	11%	0%	3%	11%
	Withdrawal	7%	27%	15%	30%	14%	28%
	Total Percent	100%	100%	100%	100%	100%	100%
	Total Enrolled	15	15	27	10	29	18
Middle E	astern						
	Success	0%	0%	0%	0%	0%	0%
	Non-Success	0%	0%	0%	0%	0%	0%
	Withdrawal	0%	0%	0%	0%	0%	0%
	Total Percent	0%	0%	0%	0%	0%	0%
	Total Enrolled	0	0	0	0	0	0
Native A	merican						
	Success	0%	0%	0%	0%	0%	0%
	Non-Success	0%	0%	0%	0%	0%	0%
	Withdrawal	0%	0%	0%	100%	0%	0%

	Total Percent	0%	0%	0%	100%	0%	0%
	Total Enrolled	0	0	0	1	0	0
Pacific Is	slander						
	Success	0%	33%	100%	67%	100%	50%
	Non-Success	0%	33%	0%	0%	0%	50%
	Withdrawal	0%	33%	0%	33%	0%	0%
	Total Percent	0%	100%	100%	100%	100%	100%
	Total Enrolled	0	3	2	3	1	2
White							
	Success	57%	85%	83%	43%	75%	67%
	Non-Success	0%	8%	0%	14%	13%	17%
	Withdrawal	43%	8%	17%	43%	13%	17%
	Total Percent	100%	100%	100%	100%	100%	100%