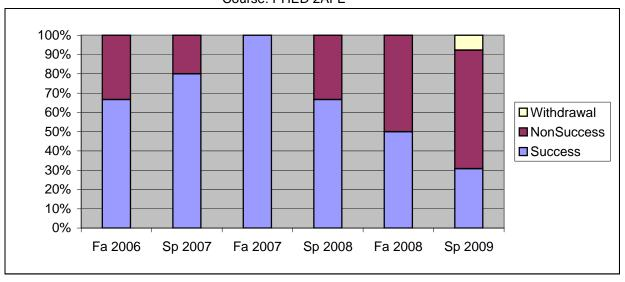
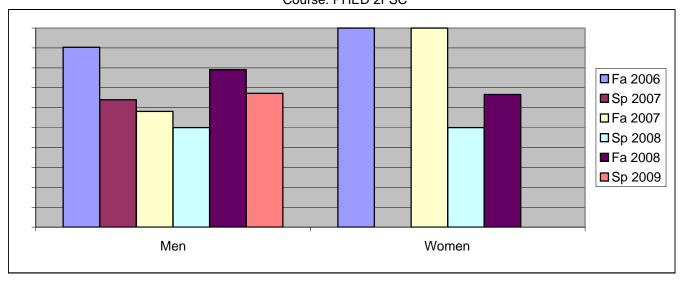
Chabot Success, Non-Success, and Withdrawal Rates By Semester Course: PHED 2AFE



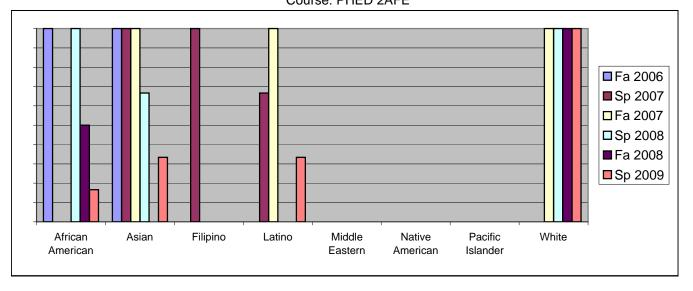
	Fa 2006	Sp 2007	Fa 2007	Sp 2008	Fa 2008	Sp 2009
Success	67%	80%	100%	67%	50%	31%
Non-Success	33%	20%	0%	33%	50%	62%
Withdrawal	0%	0%	0%	0%	0%	8%
Total Percent	100%	100%	100%	100%	100%	100%
Total Enrolled	3	5	3	6	6	13

Chabot Success Rates By Gender and Semester Course: PHED 2FSC



	Fa 2006	Sp 2007	Fa 2007	Sp 2008	Fa 2008	Sp 2009
Men		•		·		•
Success	90%	64%	58%	50%	79%	67%
Non-Success	0%	12%	0%	7%	0%	9%
Withdrawal	10%	24%	42%	43%	21%	23%
Total Percent	100%	100%	100%	100%	100%	100%
Total Enrolled	31	25	43	30	43	64
Women						
Success	100%	0%	100%	50%	67%	0%
Non-Success	0%	0%	0%	25%	0%	0%
Withdrawal	0%	0%	0%	25%	33%	100%
Total Percent	100%	0%	100%	100%	100%	100%
Total Enrolled	3	0	1	4	3	2

Chabot Success Rates By Ethnicity and Semester Course: PHED 2AFE



		Fa 2006	Sp 2007	Fa 2007	Sp 2008	Fa 2008	Sp 2009	
African American								
	Success	100%	0%				17%	
	Non-Success	0%	0%					
	Withdrawal	0%	0%	0%	0%	0%	0%	
	Total Percent	100%	0%					
	Total Enrolled	1	0	0	1	2	6	
Asian								
	Success	100%	100%		67%	0%	33%	
	Non-Success	0%	0%	0%	33%	100%	67%	
	Withdrawal	0%	0%	0%	0%	0%	0%	
	Total Percent	100%	100%	100%	100%	100%	100%	
	Total Enrolled	1	1	1	3	1	3	
Filipino								
	Success	0%	100%	0%	0%	0%	0%	
	Non-Success	0%	0%	0%	0%	0%	0%	
	Withdrawal	0%	0%	0%	0%	0%	0%	
	Total Percent	0%	100%	0%	0%	0%	0%	
	Total Enrolled	0	1	0	0	0	0	
Latino								
	Success	0%	67%	100%	0%	0%	33%	
	Non-Success	0%	33%	0%	100%	0%	33%	
	Withdrawal	0%	0%	0%	0%	0%	33%	
	Total Percent	0%	100%	100%	100%	0%	100%	
	Total Enrolled	0	3	1	1	0	3	
Middle Ea	astern							
	Success	0%	0%	0%	0%	0%	0%	
	Non-Success	0%	0%	0%	0%	0%	0%	
	Withdrawal	0%	0%	0%	0%	0%	0%	
	Total Percent	0%	0%	0%	0%	0%	0%	
	Total Enrolled	0	0	0	0	0	0	
Native American								
	Success	0%	0%	0%	0%	0%	0%	
	Non-Success	0%	0%	0%	0%	0%	0%	
	Withdrawal	0%	0%	0%	0%	0%	0%	

	Total Percent	0%	0%	0%	0%	0%	0%
	Total Enrolled	0	0	0	0	0	0
Pacific Is	slander						
	Success	0%	0%	0%	0%	0%	0%
	Non-Success	0%	0%	0%	0%	100%	0%
	Withdrawal	0%	0%	0%	0%	0%	0%
	Total Percent	0%	0%	0%	0%	100%	0%
	Total Enrolled	0	0	0	0	1	0
White							
	Success	0%	0%	100%	100%	100%	100%
	Non-Success	100%	0%	0%	0%	0%	0%
	Withdrawal	0%	0%	0%	0%	0%	0%
	Total Percent	100%	0%	100%	100%	100%	100%
	Total Enrolled	1	0	1	1	2	1