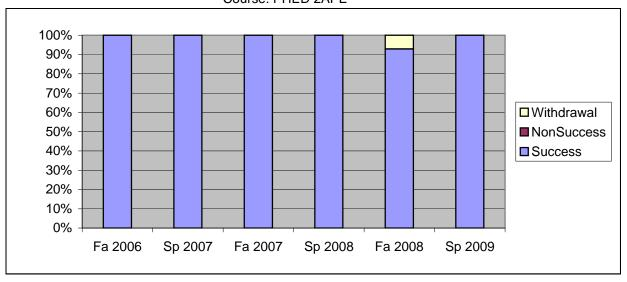
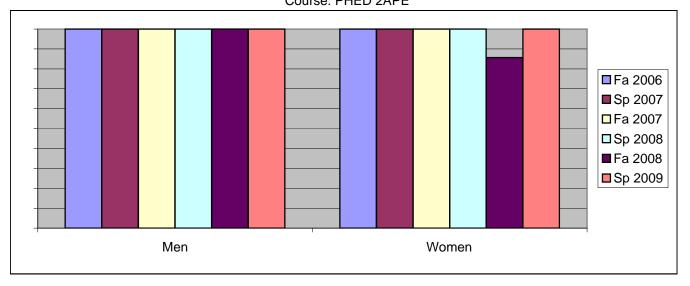
Chabot Success, Non-Success, and Withdrawal Rates By Semester Course: PHED 2APE



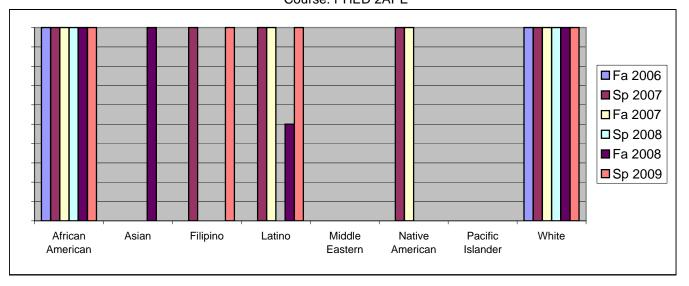
	Fa 2006	Sp 2007	Fa 2007	Sp 2008	Fa 2008	Sp 2009
Success	100%	100%	100%	100%	93%	100%
Non-Success	0%	0%	0%	0%	0%	0%
Withdrawal	0%	0%	0%	0%	7%	0%
Total Percent	100%	100%	100%	100%	100%	100%
Total Enrolled	7	25	10	13	14	10

Chabot Success Rates By Gender and Semester Course: PHED 2APE



	Fa 2006	Sp 2007	Fa 2007	Sp 2008	Fa 2008	Sp 2009
Men				-		-
Success	100%	100%	100%	100%	100%	100%
Non-Success	0%	0%	0%	0%	0%	0%
Withdrawal	0%	0%	0%	0%	0%	0%
Total Percent	100%	100%	100%	100%	100%	100%
Total Enrolled	3	13	6	7	7	5
Women						
Success	100%	100%	100%	100%	86%	100%
Non-Success	0%	0%	0%	0%	0%	0%
Withdrawal	0%	0%	0%	0%	14%	0%
Total Percent	100%	100%	100%	100%	100%	100%
Total Enrolled	4	12	4	6	7	5

Chabot Success Rates By Ethnicity and Semester Course: PHED 2APE



		Fa 2006	Sp 2007	Fa 2007	Sp 2008	Fa 2008	Sp 2009	
African American								
	Success	100%	100%	100%	100%	100%	100%	
	Non-Success	0%	0%	0%	0%	0%	0%	
	Withdrawal	0%	0%	0%	0%	0%	0%	
	Total Percent	100%	100%	100%	100%	100%	100%	
	Total Enrolled	3	5	1	3	5	2	
Asian								
	Success	0%	0%	0%	0%	100%	0%	
	Non-Success	0%	0%	0%	0%	0%	0%	
	Withdrawal	0%	0%	0%	0%	0%	0%	
	Total Percent	0%	0%	0%	0%	100%	0%	
	Total Enrolled	0	0	0	0	1	0	
Filipino								
	Success	0%	100%	0%	0%	0%	100%	
	Non-Success	0%	0%	0%	0%	0%	0%	
	Withdrawal	0%	0%	0%	0%	0%	0%	
	Total Percent	0%	100%	0%	0%	0%	100%	
	Total Enrolled	0	2	0	0	0	1	
Latino								
	Success	0%	100%	100%	0%	50%	100%	
	Non-Success	0%	0%	0%	0%	0%	0%	
	Withdrawal	0%	0%	0%	0%	50%	0%	
	Total Percent	0%	100%	100%	0%	100%	100%	
	Total Enrolled	0	4	1	0	2	2	
Middle Eastern								
	Success	0%	0%	0%	0%	0%	0%	
	Non-Success	0%	0%	0%	0%	0%	0%	
	Withdrawal	0%	0%	0%	0%	0%	0%	
	Total Percent	0%	0%	0%	0%	0%	0%	
	Total Enrolled	0	0	0	0	0	0	
Native American								
	Success	0%	100%		0%		0%	
	Non-Success	0%	0%		0%		0%	
	Withdrawal	0%	0%	0%	0%	0%	0%	

	Total Percent	0%	100%	100%	0%	0%	0%	
	Total Enrolled	0	1	1	0	0	0	
Pacific Is	slander							
	Success	0%	0%	0%	0%	0%	0%	
	Non-Success	0%	0%	0%	0%	0%	0%	
	Withdrawal	0%	0%	0%	0%	0%	0%	
	Total Percent	0%	0%	0%	0%	0%	0%	
	Total Enrolled	0	0	0	0	0	0	
White								
	Success	100%	100%	100%	100%	100%	100%	
	Non-Success	0%	0%	0%	0%	0%	0%	
	Withdrawal	0%	0%	0%	0%	0%	0%	
	Total Percent	100%	100%	100%	100%	100%	100%	
	Total Enrolled	4	12	7	9	5	5	