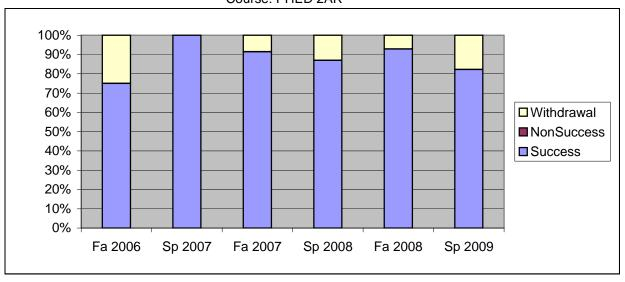
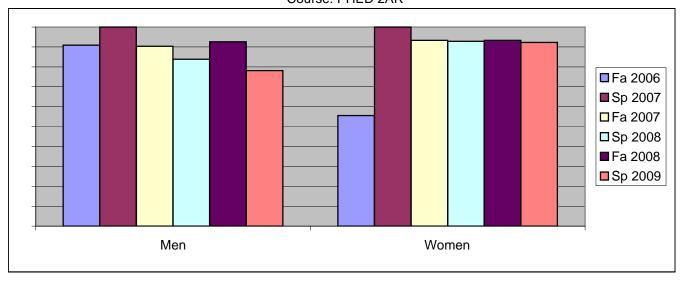
Chabot Success, Non-Success, and Withdrawal Rates By Semester Course: PHED 2AR



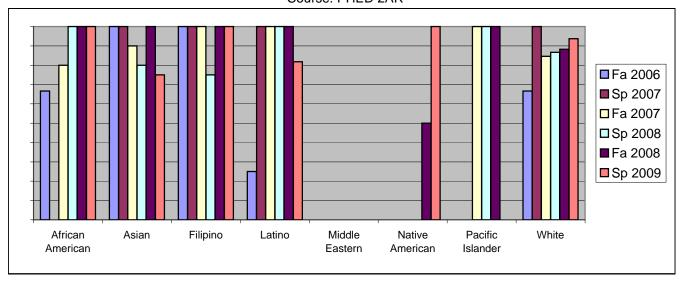
	Fa 2006	Sp 2007	Fa 2007	Sp 2008	Fa 2008	Sp 2009
Success	75%	100%	91%	87%	93%	82%
Non-Success	0%	0%	0%	0%	0%	0%
Withdrawal	25%	0%	9%	13%	7%	18%
Total Percent	100%	100%	100%	100%	100%	100%
Total Enrolled	20	25	47	46	42	45

Chabot Success Rates By Gender and Semester Course: PHED 2AR



	Fa 2006	Sp 2007	Fa 2007	Sp 2008	Fa 2008	Sp 2009
Men		-		-		
Success	91%	100%	90%	84%	93%	78%
Non-Success	0%	0%	0%	0%	0%	0%
Withdrawal	9%	0%	10%	16%	7%	22%
Total Percent	100%	100%	100%	100%	100%	100%
Total Enrolled	11	18	31	31	27	32
Women						
Success	56%	100%	93%	93%	93%	92%
Non-Success	0%	0%	0%	0%	0%	0%
Withdrawal	44%	0%	7%	7%	7%	8%
Total Percent	100%	100%	100%	100%	100%	100%
Total Enrolled	9	7	15	14	15	13

Chabot Success Rates By Ethnicity and Semester Course: PHED 2AR



		Fa 2006	Sp 2007	Fa 2007	Sp 2008	Fa 2008	Sp 2009
African A	merican						
	Success	67%	0%	80%	100%	100%	100%
	Non-Success	0%	0%	0%	0%	0%	0%
	Withdrawal	33%	0%	20%	0%	0%	0%
	Total Percent	100%	0%	100%	100%	100%	100%
	Total Enrolled	3	0	5	3	1	1
Asian							
	Success	100%	100%	90%	80%	100%	75%
	Non-Success	0%	0%	0%	0%	0%	0%
	Withdrawal	0%	0%	10%	20%	0%	25%
	Total Percent	100%	100%	100%	100%	100%	100%
	Total Enrolled	5	3	10	5	7	8
Filipino							
-	Success	100%	100%	100%	75%	100%	100%
	Non-Success	0%	0%	0%	0%	0%	0%
	Withdrawal	0%	0%	0%	25%	0%	0%
	Total Percent	100%	100%	100%	100%	100%	100%
	Total Enrolled	3	6	3	4	4	2
Latino							
	Success	25%	100%	100%	100%	100%	82%
	Non-Success	0%	0%	0%	0%	0%	0%
	Withdrawal	75%	0%	0%	0%	0%	18%
	Total Percent	100%	100%	100%	100%	100%	100%
	Total Enrolled	4	. 4	9	11	4	11
Middle Eastern							
	Success	0%	0%	0%	0%	0%	0%
	Non-Success	0%	0%	0%	0%	0%	0%
	Withdrawal	0%	0%	0%	0%	0%	0%

	Total Percent	0%	0%	0%	0%	0%	0%
	Total Enrolled	0	0	0	0	0	0
Native A	merican						
	Success	0%	0%	0%	0%	50%	100%
	Non-Success	0%	0%	0%	0%	0%	0%
	Withdrawal	0%	0%	0%	100%	50%	0%
	Total Percent	0%	0%	0%	100%	100%	100%
	Total Enrolled	0	0	0	1	2	1
Pacific I	slander						
	Success	0%	0%	100%	100%	100%	0%
	Non-Success	0%	0%	0%	0%	0%	0%
	Withdrawal	0%	0%	0%	0%	0%	100%
	Total Percent	0%	0%	100%	100%	100%	100%
	Total Enrolled	0	0	1	2	2	3
White							
	Success	67%	100%	85%	87%	88%	94%
	Non-Success	0%	0%	0%	0%	0%	0%
	Withdrawal	33%	0%	15%	13%	12%	6%
	Total Percent	100%	100%	100%	100%	100%	100%
	Total Enrolled	3	9	13	15	17	16