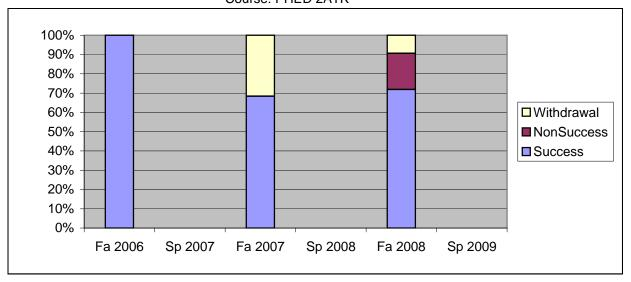
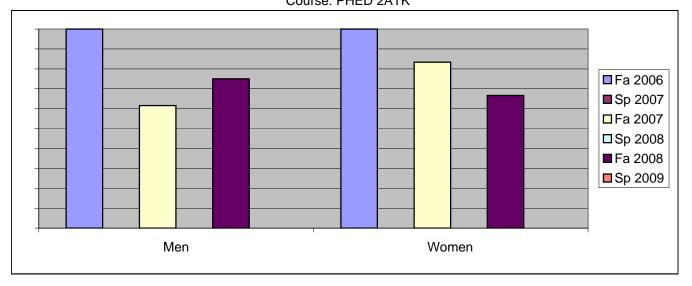
Chabot Success, Non-Success, and Withdrawal Rates By Semester Course: PHED 2ATK



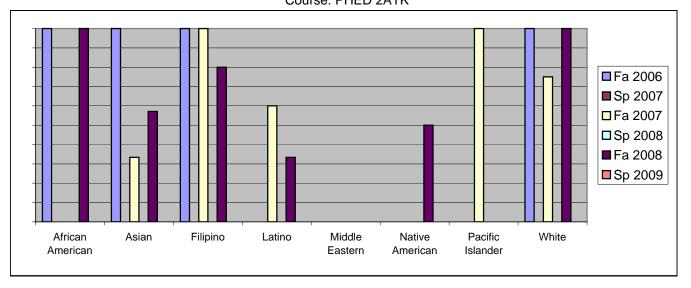
	Fa 2006	Sp 2007	Fa 2007	Sp 2008	Fa 2008	Sp 2009
Success	100%	0%	68%	0%	72%	0%
Non-Success	0%	0%	0%	0%	19%	0%
Withdrawal	0%	0%	32%	0%	9%	0%
Total Percent	100%	0%	100%	0%	100%	0%
Total Enrolled	10	0	19	0	32	0

Chabot Success Rates By Gender and Semester Course: PHED 2ATK



	Fa 2006	Sp 2007	Fa 2007	Sp 2008	Fa 2008	Sp 2009
Men		•		·		•
Success	100%	0%	62%	0%	75%	0%
Non-Success	0%	0%	0%	0%	15%	0%
Withdrawal	0%	0%	38%	0%	10%	0%
Total Percent	100%	0%	100%	0%	100%	0%
Total Enrolled	7	0	13	0	20	0
Women						
Success	100%	0%	83%	0%	67%	0%
Non-Success	0%	0%	0%	0%	25%	0%
Withdrawal	0%	0%	17%	0%	8%	0%
Total Percent	100%	0%	100%	0%	100%	0%
Total Enrolled	3	0	6	0	12	0

Chabot Success Rates By Ethnicity and Semester Course: PHED 2ATK



		Fa 2006	Sp 2007	Fa 2007	Sp 2008	Fa 2008	Sp 2009		
African American									
	Success	100%	0%	0%	0%	100%	0%		
	Non-Success	0%	0%	0%	0%	0%	0%		
	Withdrawal	0%	0%	100%	0%				
	Total Percent	100%	0%	100%	0%	100%	0%		
	Total Enrolled	1	0	1	0	3	0		
Asian									
	Success	100%	0%	33%	0%	57%	0%		
	Non-Success	0%	0%	0%	0%	29%	0%		
	Withdrawal	0%	0%	67%	0%	14%	0%		
	Total Percent	100%	0%	100%	0%	100%	0%		
	Total Enrolled	4	0	3	0	7	0		
Filipino									
	Success	100%	0%	100%	0%	80%	0%		
	Non-Success	0%	0%	0%	0%	0%	0%		
	Withdrawal	0%	0%	0%	0%	20%	0%		
	Total Percent	100%	0%	100%	0%	100%	0%		
	Total Enrolled	1	0	2	0	5	0		
Latino									
	Success	0%	0%	60%	0%	33%	0%		
	Non-Success	0%	0%	0%	0%	67%	0%		
	Withdrawal	0%	0%	40%	0%	0%	0%		
	Total Percent	0%	0%	100%	0%	100%	0%		
	Total Enrolled	0	0	5	0	6	0		
Middle E	astern								
	Success	0%	0%	0%	0%	0%	0%		
	Non-Success	0%	0%	0%	0%	0%	0%		
	Withdrawal	0%	0%	0%	0%	0%	0%		
	Total Percent	0%	0%	0%	0%	0%	0%		
	Total Enrolled	0	0	0	0	0	0		
Native A	merican								
	Success	0%	0%						
	Non-Success	0%	0%						
	Withdrawal	0%	0%	0%	0%	50%	0%		

	Total Percent	0%	0%	0%	0%	100%	0%
	Total Enrolled	0	0	0	0	2	0
Pacific Is	slander						
	Success	0%	0%	100%	0%	0%	0%
	Non-Success	0%	0%	0%	0%	0%	0%
	Withdrawal	0%	0%	0%	0%	0%	0%
	Total Percent	0%	0%	100%	0%	0%	0%
	Total Enrolled	0	0	1	0	0	0
White							
	Success	100%	0%	75%	0%	100%	0%
	Non-Success	0%	0%	0%	0%	0%	0%
	Withdrawal	0%	0%	25%	0%	0%	0%
	Total Percent	100%	0%	100%	0%	100%	0%
	Total Enrolled	3	0	4	0	7	0