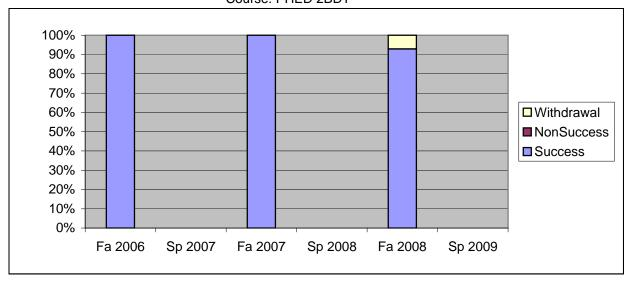
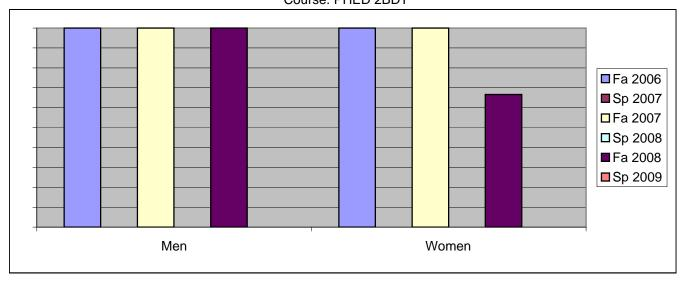
Chabot
Success, Non-Success, and Withdrawal Rates By Semester
Course: PHED 2BDT



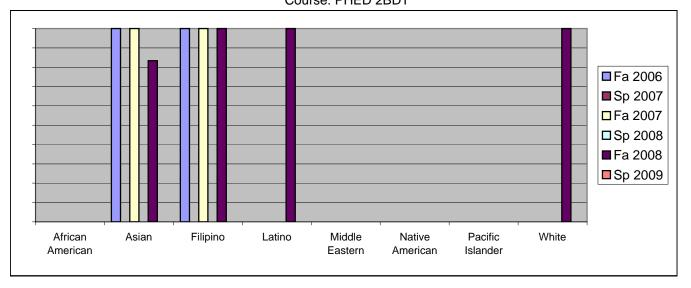
	Fa 2006	Sp 2007	Fa 2007	Sp 2008	Fa 2008	Sp 2009
Success	100%	0%	100%	0%	93%	0%
Non-Success	0%	0%	0%	0%	0%	0%
Withdrawal	0%	0%	0%	0%	7%	0%
Total Percent	100%	0%	100%	0%	100%	0%
Total Enrolled	15	0	12	0	14	0

Chabot Success Rates By Gender and Semester Course: PHED 2BDT



	Fa 2006	Sp 2007	Fa 2007	Sp 2008	Fa 2008	Sp 2009
Men		•		·		
Success	100%	0%	100%	0%	100%	0%
Non-Success	0%	0%	0%	0%	0%	0%
Withdrawal	0%	0%	0%	0%	0%	0%
Total Percent	100%	0%	100%	0%	100%	0%
Total Enrolled	9	0	10	0	11	0
Women						
Success	100%	0%	100%	0%	67%	0%
Non-Success	0%	0%	0%	0%	0%	0%
Withdrawal	0%	0%	0%	0%	33%	0%
Total Percent	100%	0%	100%	0%	100%	0%
Total Enrolled	5	0	2	0	3	0

Chabot Success Rates By Ethnicity and Semester Course: PHED 2BDT



		Fa 2006	Sp 2007	Fa 2007	Sp 2008	Fa 2008	Sp 2009
African Ame	rican						
Sı	uccess	0%	0%	0%	0%	0%	0%
N	on-Success	0%	0%	0%	0%	0%	0%
W	ithdrawal	0%	0%	0%	0%	0%	0%
To	otal Percent	0%	0%	0%	0%	0%	0%
To	otal Enrolled	0	0	0	0	0	0
Asian							
	uccess	100%	0%	100%	0%	83%	0%
N	on-Success	0%	0%	0%	0%	0%	0%
W	/ithdrawal	0%	0%	0%	0%	17%	0%
To	otal Percent	100%	0%	100%	0%	100%	0%
To	otal Enrolled	9	0	11	0	6	0
Filipino							
	uccess	100%	0%	100%	0%	100%	0%
	on-Success	0%	0%	0%	0%	0%	0%
	'ithdrawal	0%	0%	0%	0%	0%	0%
	otal Percent	100%	0%	100%	0%	100%	0%
	otal Enrolled	3	0	1	0	2	0
Latino							
	uccess	0%	0%	0%	0%	100%	0%
	on-Success	0%	0%	0%	0%	0%	0%
	'ithdrawal	0%	0%	0%	0%	0%	
	otal Percent	0%	0%	0%	0%	100%	
	otal Enrolled	0	0	0	0	2	0
Middle Easte							
	uccess	0%	0%	0%	0%	0%	0%
	on-Success	0%	0%	0%	0%	0%	
	'ithdrawal	0%	0%	0%	0%	0%	
	otal Percent	0%	0%	0%	0%		
	otal Enrolled	0	0	0	0	0	0
Native Amer							
	uccess	0%	0%	0%	0%	0%	
	on-Success	0%	0%	0%	0%	0%	0%
W	'ithdrawal	0%	0%	0%	0%	0%	0%

	Total Percent	0%	0%	0%	0%	0%	0%	
	Total Enrolled	0	0	0	0	0	0	
Pacific Is	lander							
	Success	0%	0%	0%	0%	0%	0%	
	Non-Success	0%	0%	0%	0%	0%	0%	
	Withdrawal	0%	0%	0%	0%	0%	0%	
	Total Percent	0%	0%	0%	0%	0%	0%	
	Total Enrolled	0	0	0	0	0	0	
White								
	Success	0%	0%	0%	0%	100%	0%	
	Non-Success	0%	0%	0%	0%	0%	0%	
	Withdrawal	0%	0%	0%	0%	0%	0%	
	Total Percent	0%	0%	0%	0%	100%	0%	
	Total Enrolled	0	0	0	0	3	0	