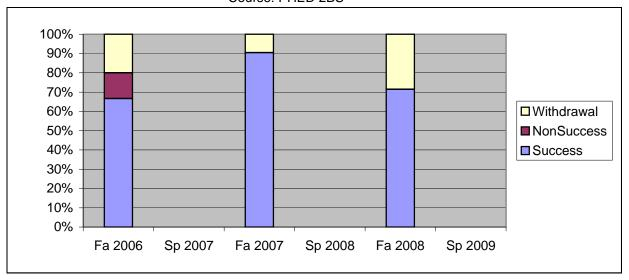
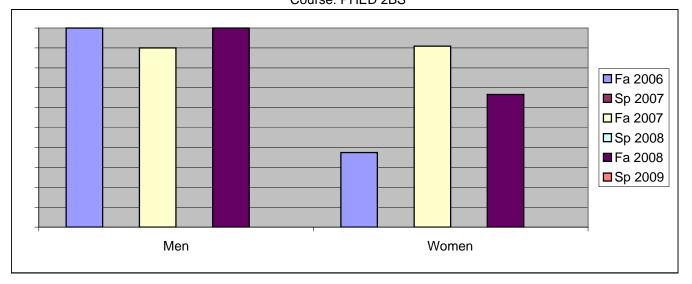
Chabot Success, Non-Success, and Withdrawal Rates By Semester Course: PHED 2BS



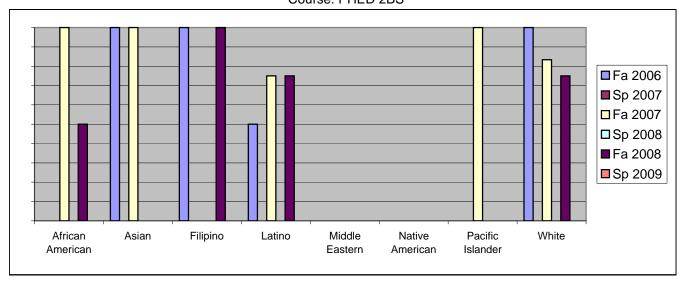
	Fa 2006	Sp 2007	Fa 2007	Sp 2008	Fa 2008	Sp 2009
Success	67%	0%	90%	0%	71%	0%
Non-Success	13%	0%	0%	0%	0%	0%
Withdrawal	20%	0%	10%	0%	29%	0%
Total Percent	100%	0%	100%	0%	100%	0%
Total Enrolled	15	0	21	0	14	0

Chabot Success Rates By Gender and Semester Course: PHED 2BS



	Fa 2006	Sp 2007	Fa 2007	Sp 2008	Fa 2008	Sp 2009
Men		-		-		-
Success	100%	0%	90%	0%	100%	0%
Non-Success	0%	0%	0%	0%	0%	0%
Withdrawal	0%	0%	10%	0%	0%	0%
Total Percent	100%	0%	100%	0%	100%	0%
Total Enrolled	7	0	10	0	2	0
Women						
Success	38%	0%	91%	0%	67%	0%
Non-Success	25%	0%	0%	0%	0%	0%
Withdrawal	38%	0%	9%	0%	33%	0%
Total Percent	100%	0%	100%	0%	100%	0%
Total Enrolled	8	0	11	0	12	0

Chabot Success Rates By Ethnicity and Semester Course: PHED 2BS



		Fa 2006	Sp 2007	Fa 2007	Sp 2008	Fa 2008	Sp 2009	
African American								
	Success	0%			0%			
	Non-Success	50%	0%		0%			
	Withdrawal	50%			0%			
	Total Percent	100%					0%	
	Total Enrolled	2	0	6	0	4	0	
Asian								
	Success	100%			0%			
	Non-Success	0%			0%			
	Withdrawal	0%	0%		0%			
	Total Percent	100%				0%	0%	
	Total Enrolled	3	0	3	0	0	0	
Filipino								
	Success	100%	0%	0%	0%	100%	0%	
	Non-Success	0%	0%	0%	0%	0%	0%	
	Withdrawal	0%	0%	0%	0%	0%	0%	
	Total Percent	100%	0%	0%	0%	100%	0%	
	Total Enrolled	3	0	0	0	2	0	
Latino								
	Success	50%	0%	75%	0%	75%	0%	
	Non-Success	17%	0%	0%	0%	0%	0%	
	Withdrawal	33%	0%	25%	0%	25%	0%	
	Total Percent	100%	0%	100%	0%	100%	0%	
	Total Enrolled	6	0	4	0	4	0	
Middle Eastern								
	Success	0%	0%	0%	0%	0%	0%	
	Non-Success	0%	0%	0%	0%	0%	0%	
	Withdrawal	0%	0%	0%	0%	0%	0%	
	Total Percent	0%	0%	0%	0%	0%	0%	
	Total Enrolled	0	0	0	0	0	0	
Native American								
	Success	0%						
	Non-Success	0%	0%	0%				
	Withdrawal	0%	0%	0%	0%	0%	0%	

	Total Percent	0%	0%	0%	0%	0%	0%
	Total Enrolled	0	0	0	0	0	0
Pacific Is	slander						
	Success	0%	0%	100%	0%	0%	0%
	Non-Success	0%	0%	0%	0%	0%	0%
	Withdrawal	0%	0%	0%	0%	0%	0%
	Total Percent	0%	0%	100%	0%	0%	0%
	Total Enrolled	0	0	1	0	0	0
White							
	Success	100%	0%	83%	0%	75%	0%
	Non-Success	0%	0%	0%	0%	0%	0%
	Withdrawal	0%	0%	17%	0%	25%	0%
	Total Percent	100%	0%	100%	0%	100%	0%
	Total Enrolled	1	0	6	0	4	0