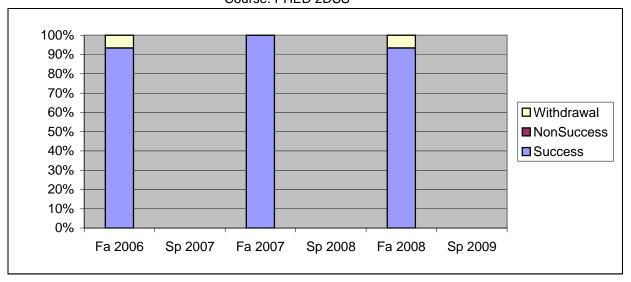
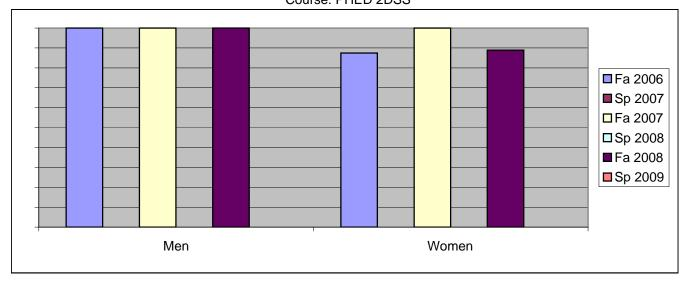
Chabot Success, Non-Success, and Withdrawal Rates By Semester Course: PHED 2DSS



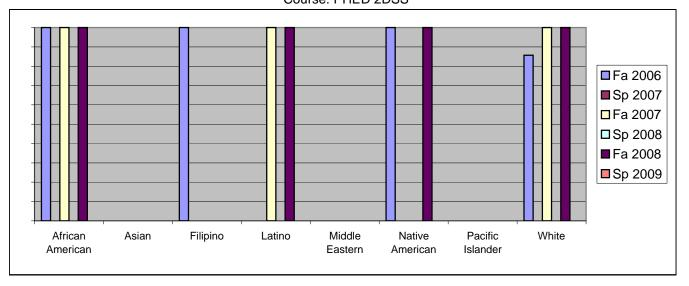
	Fa 2006	Sp 2007	Fa 2007	Sp 2008	Fa 2008	Sp 2009
Success	93%	0%	100%	0%	93%	0%
Non-Success	0%	0%	0%	0%	0%	0%
Withdrawal	7%	0%	0%	0%	7%	0%
Total Percent	100%	0%	100%	0%	100%	0%
Total Enrolled	15	0	17	0	15	0

Chabot Success Rates By Gender and Semester Course: PHED 2DSS



	Fa 2006	Sp 2007	Fa 2007	Sp 2008	Fa 2008	Sp 2009
Men		•		·		
Success	100%	0%	100%	0%	100%	0%
Non-Success	0%	0%	0%	0%	0%	0%
Withdrawal	0%	0%	0%	0%	0%	0%
Total Percent	100%	0%	100%	0%	100%	0%
Total Enrolled	7	0	7	0	6	0
Women						
Success	88%	0%	100%	0%	89%	0%
Non-Success	0%	0%	0%	0%	0%	0%
Withdrawal	13%	0%	0%	0%	11%	0%
Total Percent	100%	0%	100%	0%	100%	0%
Total Enrolled	8	0	10	0	9	0

Chabot Success Rates By Ethnicity and Semester Course: PHED 2DSS



		Fa 2006	Sp 2007	Fa 2007	Sp 2008	Fa 2008	Sp 2009
African A	merican						
	Success	100%	0%	100%	0%	100%	0%
	Non-Success	0%	0%				
	Withdrawal	0%	0%	0%	0%	0%	0%
	Total Percent	100%	0%	100%	0%	100%	0%
	Total Enrolled	5	0	3	0	5	0
Asian							
	Success	0%					
	Non-Success	0%	0%	0%	0%	0%	0%
	Withdrawal	0%	0%	0%	0%	0%	0%
	Total Percent	0%	0%	0%	0%	0%	0%
	Total Enrolled	0	0	0	0	0	0
Filipino							
	Success	100%	0%	0%	0%	0%	0%
	Non-Success	0%	0%	0%	0%	0%	0%
	Withdrawal	0%	0%	0%	0%	0%	0%
	Total Percent	100%	0%	0%	0%	0%	0%
	Total Enrolled	1	0	0	0	0	0
Latino							
	Success	0%	0%	100%	0%	100%	0%
	Non-Success	0%	0%	0%	0%	0%	0%
	Withdrawal	0%	0%	0%	0%	0%	0%
	Total Percent	0%	0%	100%	0%	100%	0%
	Total Enrolled	0	0	3	0	1	0
Middle E	astern						
	Success	0%	0%	0%	0%	0%	0%
	Non-Success	0%	0%	0%	0%	0%	0%
	Withdrawal	0%	0%	0%	0%	0%	0%
	Total Percent	0%	0%	0%	0%	0%	0%
	Total Enrolled	0	0	0	0	0	0
Native Ar	merican						
	Success	100%	0%	0%	0%	100%	0%
	Non-Success	0%	0%	0%	0%	0%	0%
	Withdrawal	0%	0%	0%	0%	0%	0%

	Total Percent	100%	0%	0%	0%	100%	0%	
	Total Enrolled	1	0	0	0	1	0	
Pacific Is	slander							
	Success	0%	0%	0%	0%	0%	0%	
	Non-Success	0%	0%	0%	0%	0%	0%	
	Withdrawal	0%	0%	0%	0%	100%	0%	
	Total Percent	0%	0%	0%	0%	100%	0%	
	Total Enrolled	0	0	0	0	1	0	
White								
wnite								
vvnite	Success	86%	0%	100%	0%	100%	0%	
wnite	Success Non-Success	86% 0%	0% 0%	100% 0%	0% 0%	100% 0%	0% 0%	
wnite					- , -			
white	Non-Success	0%	0%	0%	0%	0%	0%	