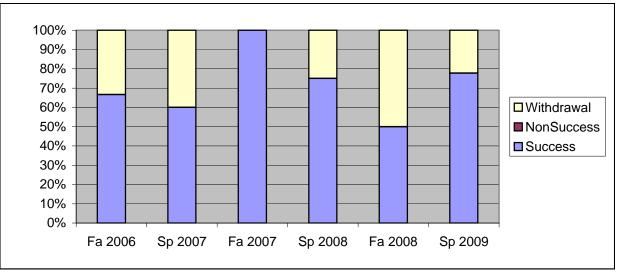
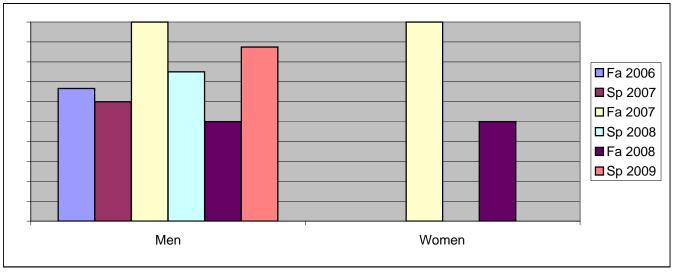
Chabot Success, Non-Success, and Withdrawal Rates By Semester Course: PHED 2IAK



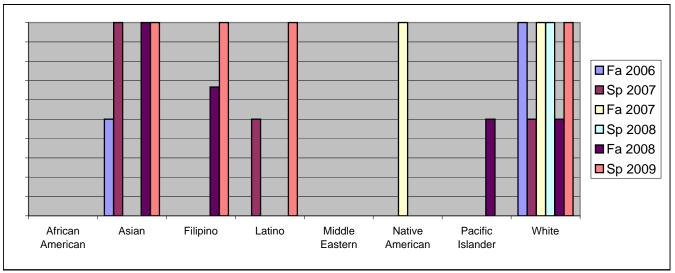
	Fa 2006	Sp 2007	Fa 2007	Sp 2008	Fa 2008	Sp 2009
Success	67%	60%	100%	75%	50%	78%
Non-Success	0%	0%	0%	0%	0%	0%
Withdrawal	33%	40%	0%	25%	50%	22%
Total Percent	100%	100%	100%	100%	100%	100%
Total Enrolled	3	5	2	4	10	9

Chabot Success Rates By Gender and Semester Course: PHED 2IAK



	Fa 2006	Sp 2007	Fa 2007	Sp 2008	Fa 2008	Sp 2009
Men						
Success	67%	60%	100%	75%	50%	88%
Non-Success	0%	0%	0%	0%	0%	0%
Withdrawal	33%	40%	0%	25%	50%	13%
Total Percent	100%	100%	100%	100%	100%	100%
Total Enrolled	3	5	1	4	8	8
Women						
Success	0%	0%	100%	0%	50%	0%
Non-Success	0%	0%	0%	0%	0%	0%
Withdrawal	0%	0%	0%	0%	50%	100%
Total Percent	0%	0%	100%	0%	100%	100%
Total Enrolled	0	0	1	0	2	1

Chabot Success Rates By Ethnicity and Semester Course: PHED 2IAK



		Fa 2006	Sp 2007	Fa 2007	Sp 2008	Fa 2008	Sp 2009		
African American									
	Success	0%	0%	0%	0%	0%	0%		
	Non-Success	0%	0%	0%	0%	0%	0%		
	Withdrawal	0%	0%	0%	100%	0%	0%		
	Total Percent	0%	0%	0%	100%	0%	0%		
	Total Enrolled	0	0	0	1	0	0		
Asian									
	Success	50%	100%	0%	0%	100%	100%		
	Non-Success	0%	0%	0%	0%	0%	0%		
	Withdrawal	50%	0%	0%	0%	0%	0%		
	Total Percent	100%	100%	0%	0%	100%	100%		
	Total Enrolled	2	1	0	0	1	1		
Filipino									
	Success	0%	0%	0%	0%	67%	100%		
	Non-Success	0%	0%	0%	0%	0%	0%		
	Withdrawal	0%	0%	0%	0%	33%	0%		
	Total Percent	0%	0%	0%	0%	100%	100%		
	Total Enrolled	0	0	0	0	3	1		
Latino									
	Success	0%	50%	0%	0%	0%	100%		
	Non-Success	0%	0%	0%	0%	0%	0%		
	Withdrawal	0%	50%	0%	0%	100%	0%		
	Total Percent	0%	100%	0%	0%	100%	100%		
	Total Enrolled	0	2	0	0	1	2		
Middle E	astern								
	Success	0%	0%	0%	0%	0%	0%		
	Non-Success	0%	0%	0%	0%	0%	0%		
	Withdrawal	0%	0%	0%	0%	0%	0%		
	Total Percent	0%	0%	0%	0%	0%	0%		
	Total Enrolled	0	0	0	0	0	0		
Native A	merican								
	Success	0%	0%	100%	0%	0%	0%		
	Non-Success	0%	0%	0%	0%	0%	0%		
	Withdrawal	0%	0%	0%	0%	100%	0%		

	Total Percent	0%	0%	100%	0%	100%	0%
	Total Enrolled	0	0	1	0	1	0
Pacific Is	slander						
	Success	0%	0%	0%	0%	50%	0%
	Non-Success	0%	0%	0%	0%	0%	0%
	Withdrawal	0%	0%	0%	0%	50%	0%
	Total Percent	0%	0%	0%	0%	100%	0%
	Total Enrolled	0	0	0	0	2	0
White							
	Success	100%	50%	100%	100%	50%	100%
	Non-Success	0%	0%	0%	0%	0%	0%
	Withdrawal	0%	50%	0%	0%	50%	0%
	Total Percent	100%	100%	100%	100%	100%	100%
	Total Enrolled	1	2	1	2	2	2