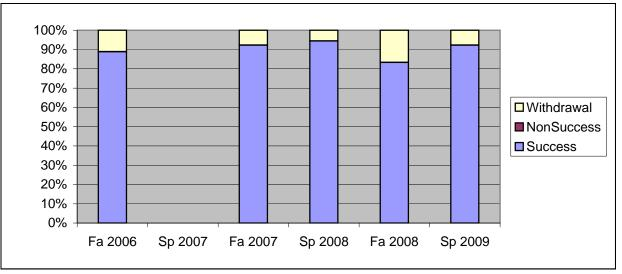
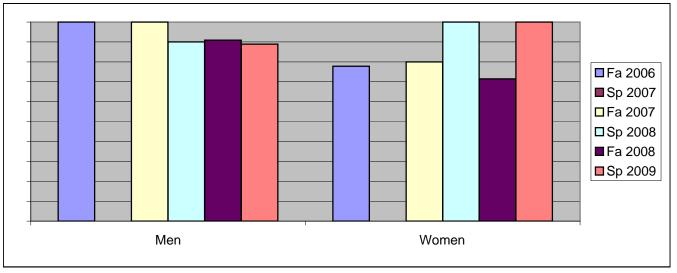
Chabot Success, Non-Success, and Withdrawal Rates By Semester Course: PHED 2ISE



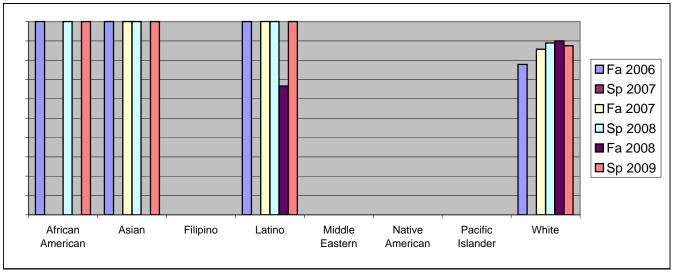
	Fa 2006	Sp 2007	Fa 2007	Sp 2008	Fa 2008	Sp 2009
Success	89%	0%	92%	94%	83%	92%
Non-Success	0%	0%	0%	0%	0%	0%
Withdrawal	11%	0%	8%	6%	17%	8%
Total Percent	100%	0%	100%	100%	100%	100%
Total Enrolled	18	0	13	18	18	13

Chabot Success Rates By Gender and Semester Course: PHED 2ISE



	Fa 2006	Sp 2007	Fa 2007	Sp 2008	Fa 2008	Sp 2009
Men						
Success	100%	0%	100%	90%	91%	89%
Non-Success	0%	0%	0%	0%	0%	0%
Withdrawal	0%	0%	0%	10%	9%	11%
Total Percent	100%	0%	100%	100%	100%	100%
Total Enrolled	9	0	8	10	11	9
Women						
Success	78%	0%	80%	100%	71%	100%
Non-Success	0%	0%	0%	0%	0%	0%
Withdrawal	22%	0%	20%	0%	29%	0%
Total Percent	100%	0%	100%	100%	100%	100%
Total Enrolled	9	0	5	7	7	4

Chabot Success Rates By Ethnicity and Semester Course: PHED 2ISE



		Fa 2006	Sp 2007	Fa 2007	Sp 2008	Fa 2008	Sp 2009	
African American								
	Success	100%	0%	0%	100%	0%	100%	
	Non-Success	0%	0%					
	Withdrawal	0%	0%	0%	0%	0%	0%	
	Total Percent	100%	0%					
	Total Enrolled	3	0	0	1	0	1	
Asian								
	Success	100%	0%					
	Non-Success	0%	0%			0%		
	Withdrawal	0%	0%					
	Total Percent	100%	0%		100%	0%	100%	
	Total Enrolled	4	0	2	4	0	1	
Filipino								
	Success	0%	0%			0%		
	Non-Success	0%	0%					
	Withdrawal	0%	0%					
	Total Percent	0%	0%	0%	0%	0%	0%	
	Total Enrolled	0	0	0	0	0	0	
Latino								
	Success	100%	0%					
	Non-Success	0%	0%					
	Withdrawal	0%	0%			33%		
	Total Percent	100%	0%					
	Total Enrolled	2	0	4	1	6	2	
Middle E								
	Success	0%	0%					
	Non-Success	0%	0%					
	Withdrawal	0%	0%					
	Total Percent	0%	0%					
	Total Enrolled	0	0	0	0	0	0	
Native A								
	Success	0%	0%					
	Non-Success	0%	0%					
	Withdrawal	0%	0%	0%	0%	0%	0%	

	Total Percent	0%	0%	0%	0%	0%	0%
	Total Enrolled	0	0	0	0	0	0
Pacific Is	slander						
	Success	0%	0%	0%	0%	0%	0%
	Non-Success	0%	0%	0%	0%	0%	0%
	Withdrawal	0%	0%	0%	0%	0%	0%
	Total Percent	0%	0%	0%	0%	0%	0%
	Total Enrolled	0	0	0	0	0	0
White							
	Success	78%	0%	86%	89%	90%	88%
	Non-Success	0%	0%	0%	0%	0%	0%
	Withdrawal	22%	0%	14%	11%	10%	13%
	Total Percent	100%	0%	100%	100%	100%	100%
	Total Enrolled	9	0	7	9	10	8