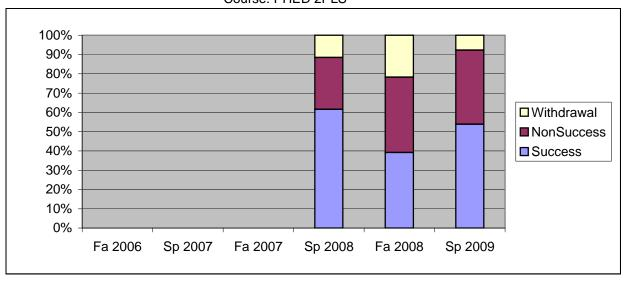
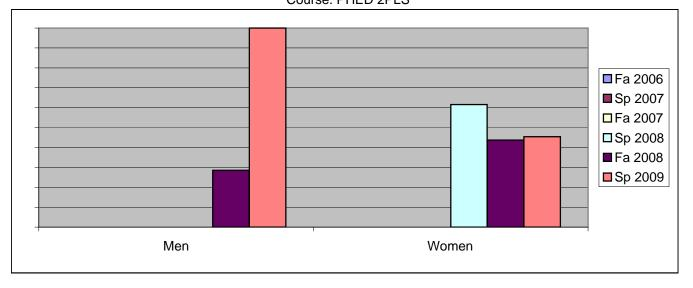
Chabot Success, Non-Success, and Withdrawal Rates By Semester Course: PHED 2PLS



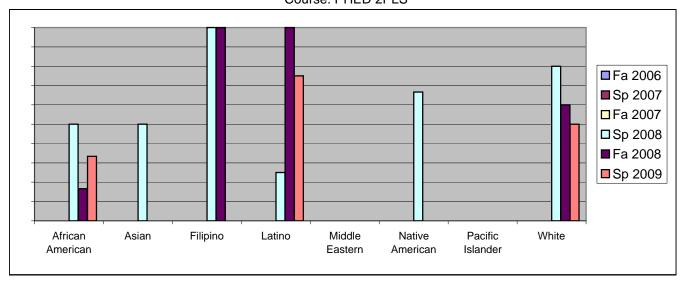
	Fa 2006	Sp 2007	Fa 2007	Sp 2008	Fa 2008	Sp 2009
Success	0%	0%	0%	62%	39%	54%
Non-Success	0%	0%	0%	27%	39%	38%
Withdrawal	0%	0%	0%	12%	22%	8%
Total Percent	0%	0%	0%	100%	100%	100%
Total Enrolled	0	0	0	26	23	13

Chabot Success Rates By Gender and Semester Course: PHED 2PLS



	Fa 2006	Sp 2007	Fa 2007	Sp 2008	Fa 2008	Sp 2009	
Men		•		·		·	
Success	0%	0%	0%	0%	29%	100%	
Non-Success	0%	0%	0%	0%	57%	0%	
Withdrawal	0%	0%	0%	0%	14%	0%	
Total Percent	0%	0%	0%	0%	100%	100%	
Total Enrolled	0	0	0	0	7	2	
Women							
Success	0%	0%	0%	62%	44%	45%	
Non-Success	0%	0%	0%	27%	31%	45%	
Withdrawal	0%	0%	0%	12%	25%	9%	
Total Percent	0%	0%	0%	100%	100%	100%	
Total Enrolled	0	0	0	26	16	11	

Chabot Success Rates By Ethnicity and Semester Course: PHED 2PLS



		Fa 2006	Sp 2007	Fa 2007	Sp 2008	Fa 2008	Sp 2009
African A	American						
	Success	0%	0%	0%	50%	17%	33%
	Non-Success	0%			0%		33%
	Withdrawal	0%					33%
	Total Percent	0%	0%	0%	100%	100%	100%
	Total Enrolled	0	0	0	2	6	3
Asian							
	Success	0%					
	Non-Success	0%					
	Withdrawal	0%	0%				0%
	Total Percent	0%					0%
	Total Enrolled	0	0	0	2	1	0
Filipino							
	Success	0%	0%				0%
	Non-Success	0%					100%
	Withdrawal	0%	0%				0%
	Total Percent	0%	0%	0%	100%	100%	100%
	Total Enrolled	0	0	0	1	3	1
Latino							
	Success	0%	0%				75%
	Non-Success	0%	0%				25%
	Withdrawal	0%	0%	0%			0%
	Total Percent	0%	0%	0%	100%	100%	100%
	Total Enrolled	0	0	0	4	1	4
Middle Eastern							
	Success	0%	0%				0%
	Non-Success	0%	0%				0%
	Withdrawal	0%					
	Total Percent	0%	0%	0%	0%	0%	0%
	Total Enrolled	0	0	0	0	0	0
Native A							
	Success	0%	0%				0%
	Non-Success	0%	0%				0%
	Withdrawal	0%	0%	0%	0%	0%	0%

	Total Percent	0%	0%	0%	100%	0%	0%	
	Total Enrolled	0	0	0	3	0	0	
Pacific Is	slander							
	Success	0%	0%	0%	0%	0%	0%	
	Non-Success	0%	0%	0%	0%	0%	0%	
	Withdrawal	0%	0%	0%	0%	100%	0%	
	Total Percent	0%	0%	0%	0%	100%	0%	
	Total Enrolled	0	0	0	0	1	0	
White								
	Success	0%	0%	0%	80%	60%	50%	
	Non-Success	0%	0%	0%	0%	20%	50%	
	Withdrawal	0%	0%	0%	20%	20%	0%	
	Total Percent	0%	0%	0%	100%	100%	100%	
	Total Enrolled	0	0	0	10	5	4	