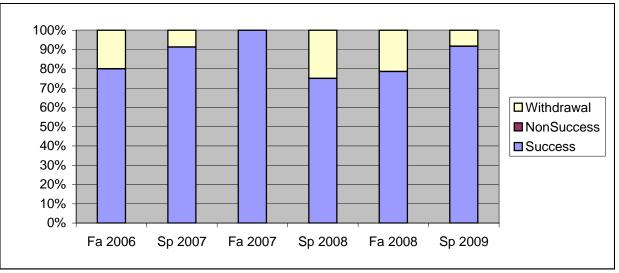
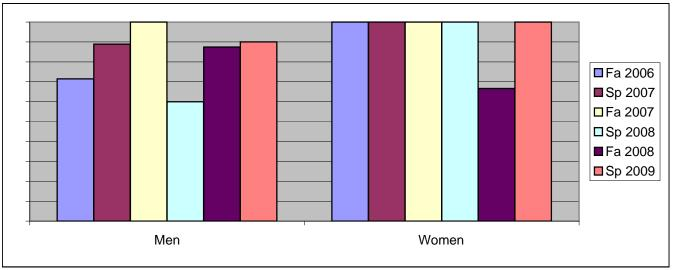
Chabot Success, Non-Success, and Withdrawal Rates By Semester Course: PHED 2RB



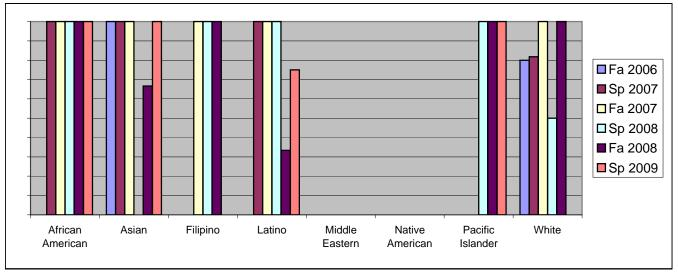
	Fa 2006	Sp 2007	Fa 2007	Sp 2008	Fa 2008	Sp 2009
Success	80%	91%	100%	75%	79%	92%
Non-Success	0%	0%	0%	0%	0%	0%
Withdrawal	20%	9%	0%	25%	21%	8%
Total Percent	100%	100%	100%	100%	100%	100%
Total Enrolled	10	23	12	8	14	12

Chabot Success Rates By Gender and Semester Course: PHED\_2RB



	Fa 2006	Sp 2007	Fa 2007	Sp 2008	Fa 2008	Sp 2009
Men						
Success	71%	89%	100%	60%	88%	90%
Non-Success	0%	0%	0%	0%	0%	0%
Withdrawal	29%	11%	0%	40%	13%	10%
Total Percent	100%	100%	100%	100%	100%	100%
Total Enrolled	7	18	6	5	8	10
Women						
Success	100%	100%	100%	100%	67%	100%
Non-Success	0%	0%	0%	0%	0%	0%
Withdrawal	0%	0%	0%	0%	33%	0%
Total Percent	100%	100%	100%	100%	100%	100%
Total Enrolled	3	4	5	3	6	2

Chabot Success Rates By Ethnicity and Semester Course: PHED 2RB



		Fa 2006	Sp 2007	Fa 2007	Sp 2008	Fa 2008	Sp 2009		
African American									
	Success	0%	100%	100%	100%	100%	100%		
	Non-Success	0%	0%	0%	0%	0%	0%		
	Withdrawal	0%	0%	0%	0%	0%	0%		
	Total Percent	0%	100%	100%	100%	100%	100%		
	Total Enrolled	0	2	1	1	2	4		
Asian									
	Success	100%	100%	100%	0%	67%	100%		
	Non-Success	0%	0%	0%	0%	0%	0%		
	Withdrawal	0%	0%	0%	100%	33%	0%		
	Total Percent	100%	100%	100%	100%	100%	100%		
	Total Enrolled	2	2	2	1	3	2		
Filipino									
	Success	0%	0%	100%	100%	100%	0%		
	Non-Success	0%	0%	0%	0%	0%	0%		
	Withdrawal	100%	0%	0%	0%	0%	0%		
	Total Percent	100%	0%	100%	100%	100%	0%		
	Total Enrolled	1	0	1	1	1	0		
Latino									
	Success	0%	100%	100%	100%	33%	75%		
	Non-Success	0%	0%	0%	0%	0%	0%		
	Withdrawal	0%	0%	0%	0%	67%	25%		
	Total Percent	0%	100%	100%	100%	100%	100%		
	Total Enrolled	0	4	1	2	3	4		
Middle Eastern									
	Success	0%	0%	0%	0%	0%	0%		
	Non-Success	0%	0%	0%	0%	0%	0%		
	Withdrawal	0%	0%	0%	0%	0%	0%		
	Total Percent	0%	0%	0%	0%	0%	0%		
	Total Enrolled	0	0	0	0	0	0		
Native American									
	Success	0%	0%		0%				
	Non-Success	0%	0%		0%		0%		
	Withdrawal	0%	0%	0%	0%	0%	0%		

	Total Percent	0%	0%	0%	0%	0%	0%
	Total Enrolled	0	0	0	0	0	0
Pacific Is	slander						
	Success	0%	0%	0%	100%	100%	100%
	Non-Success	0%	0%	0%	0%	0%	0%
	Withdrawal	0%	0%	0%	0%	0%	0%
	Total Percent	0%	0%	0%	100%	100%	100%
	Total Enrolled	0	0	0	1	1	1
White							
	Success	80%	82%	100%	50%	100%	0%
	Non-Success	0%	0%	0%	0%	0%	0%
	Withdrawal	20%	18%	0%	50%	0%	0%
	Total Percent	100%	100%	100%	100%	100%	0%
	Total Enrolled	5	11	6	2	4	0