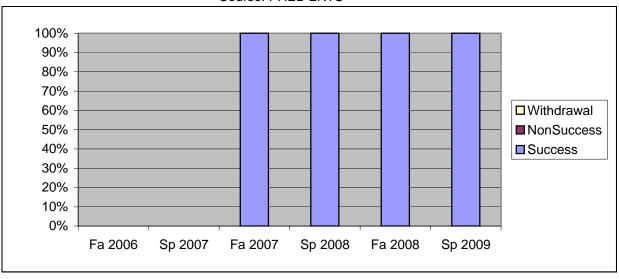
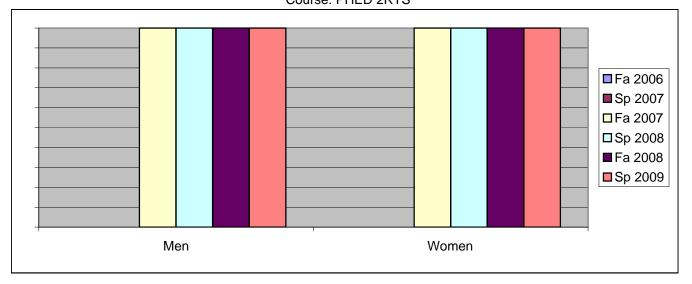
Chabot Success, Non-Success, and Withdrawal Rates By Semester Course: PHED 2RTS



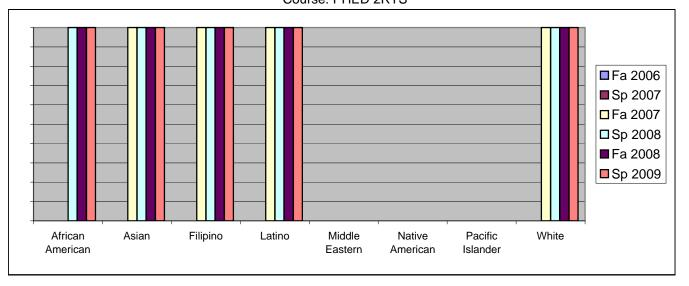
	Fa 2006	Sp 2007	Fa 2007	Sp 2008	Fa 2008	Sp 2009
Success	0%	0%	100%	100%	100%	100%
Non-Success	0%	0%	0%	0%	0%	0%
Withdrawal	0%	0%	0%	0%	0%	0%
Total Percent	0%	0%	100%	100%	100%	100%
Total Enrolled	0	0	6	13	9	14

Chabot Success Rates By Gender and Semester Course: PHED 2RTS



	Fa 2006	Sp 2007	Fa 2007	Sp 2008	Fa 2008	Sp 2009
Men		•		·		•
Success	0%	0%	100%	100%	100%	100%
Non-Success	0%	0%	0%	0%	0%	0%
Withdrawal	0%	0%	0%	0%	0%	0%
Total Percent	0%	0%	100%	100%	100%	100%
Total Enrolled	0	0	5	10	7	13
Women						
Success	0%	0%	100%	100%	100%	100%
Non-Success	0%	0%	0%	0%	0%	0%
Withdrawal	0%	0%	0%	0%	0%	0%
Total Percent	0%	0%	100%	100%	100%	100%
Total Enrolled	0	0	1	3	2	1

Chabot Success Rates By Ethnicity and Semester Course: PHED 2RTS



		Fa 2006	Sp 2007	Fa 2007	Sp 2008	Fa 2008	Sp 2009	
African American								
	Success	0%	0%				100%	
	Non-Success	0%	0%					
	Withdrawal	0%						
	Total Percent	0%				100%	100%	
	Total Enrolled	0	0	0	1	1	1	
Asian								
	Success	0%						
	Non-Success	0%						
	Withdrawal	0%	0%	0%			0%	
	Total Percent	0%	0%			100%	100%	
	Total Enrolled	0	0	2	2	1	5	
Filipino								
	Success	0%						
	Non-Success	0%	0%					
	Withdrawal	0%	0%	0%	0%	0%		
	Total Percent	0%	0%	100%				
	Total Enrolled	0	0	1	2	2	2	
Latino								
	Success	0%	0%					
	Non-Success	0%	0%					
	Withdrawal	0%						
	Total Percent	0%	0%	100%	100%			
	Total Enrolled	0	0	1	4	3	2	
Middle E	astern							
	Success	0%	0%					
	Non-Success	0%						
	Withdrawal	0%						
	Total Percent	0%						
	Total Enrolled	0	0	0	0	0	0	
Native American								
	Success	0%						
	Non-Success	0%	0%					
	Withdrawal	0%	0%	0%	0%	0%	0%	

	Total Percent	0%	0%	0%	0%	0%	0%
	Total Enrolled	0	0	0	0	0	0
Pacific Is	slander						
	Success	0%	0%	0%	0%	0%	0%
	Non-Success	0%	0%	0%	0%	0%	0%
	Withdrawal	0%	0%	0%	0%	0%	0%
	Total Percent	0%	0%	0%	0%	0%	0%
	Total Enrolled	0	0	0	0	0	0
White							
	Success	0%	0%	100%	100%	100%	100%
	Non-Success	0%	0%	0%	0%	0%	0%
	Withdrawal	0%	0%	0%	0%	0%	0%
	Total Percent	0%	0%	100%	100%	100%	100%
	Total Enrolled	0	0	2	4	2	3