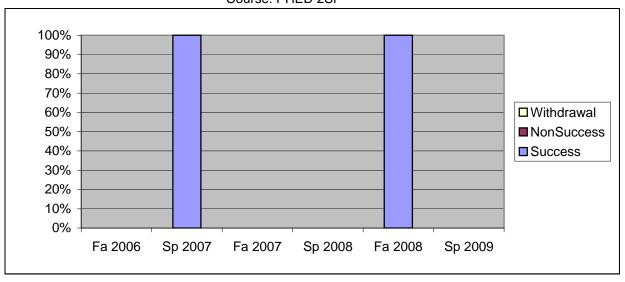
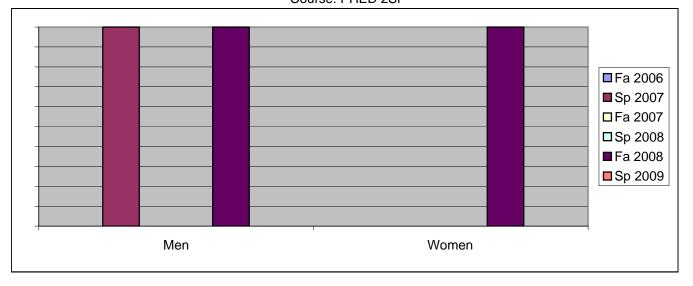
Chabot Success, Non-Success, and Withdrawal Rates By Semester Course: PHED 2SP



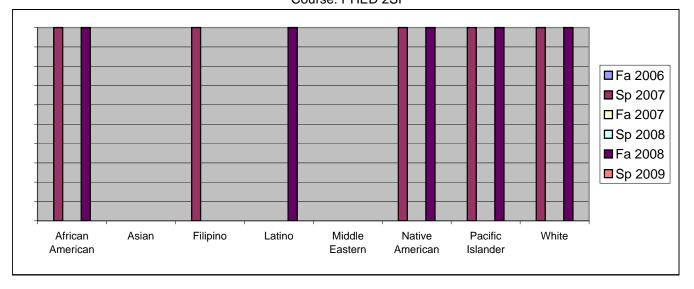
	Fa 2006	Sp 2007	Fa 2007	Sp 2008	Fa 2008	Sp 2009
Success	0%	100%	0%	0%	100%	0%
Non-Success	0%	0%	0%	0%	0%	0%
Withdrawal	0%	0%	0%	0%	0%	0%
Total Percent	0%	100%	0%	0%	100%	0%
Total Enrolled	0	25	0	0	75	0

Chabot Success Rates By Gender and Semester Course: PHED 2SP



	Fa 2006	Sp 2007	Fa 2007	Sp 2008	Fa 2008	Sp 2009
Men						
Success	0%	100%	0%	0%	100%	0%
Non-Success	0%	0%	0%	0%	0%	0%
Withdrawal	0%	0%	0%	0%	0%	0%
Total Percent	0%	100%	0%	0%	100%	0%
Total Enrolled	0	25	0	0	74	0
Women						
Success	0%	0%	0%	0%	100%	0%
Non-Success	0%	0%	0%	0%	0%	0%
Withdrawal	0%	0%	0%	0%	0%	0%
Total Percent	0%	0%	0%	0%	100%	0%
Total Enrolled	0	0	0	0	100%	0

Chabot Success Rates By Ethnicity and Semester Course: PHED 2SP



		Fa 2006	Sp 2007	Fa 2007	Sp 2008	Fa 2008	Sp 2009
African A	American						
	Success	0%					
	Non-Success	0%					
	Withdrawal	0%					
	Total Percent	0%					
	Total Enrolled	0	14	0	0	31	0
Asian							
	Success	0%					
	Non-Success	0%					
	Withdrawal	0%					
	Total Percent	0%					0%
	Total Enrolled	0	0	0	0	0	0
Filipino							
	Success	0%					
	Non-Success	0%					
	Withdrawal	0%	0%	0%	0%	0%	0%
	Total Percent	0%	100%	0%	0%	0%	0%
	Total Enrolled	0	2	0	0	0	0
Latino							
	Success	0%	0%	0%	0%	100%	0%
	Non-Success	0%	0%	0%	0%	0%	0%
	Withdrawal	0%	0%	0%	0%	0%	0%
	Total Percent	0%	0%	0%	0%	100%	0%
	Total Enrolled	0	0	0	0	7	0
Middle E	astern						
	Success	0%	0%	0%	0%	0%	0%
	Non-Success	0%	0%	0%	0%	0%	0%
	Withdrawal	0%	0%	0%	0%	0%	0%
	Total Percent	0%	0%	0%	0%	0%	0%
	Total Enrolled	0	0	0	0	0	0
Native A	merican						
	Success	0%	100%	0%	0%	100%	0%
	Non-Success	0%	0%	0%	0%	0%	0%
	Withdrawal	0%	0%	0%	0%	0%	0%

	Total Percent	0%	100%	0%	0%	100%	0%
	Total Enrolled	0	1	0	0	2	0
Pacific Is	slander						
	Success	0%	100%	0%	0%	100%	0%
	Non-Success	0%	0%	0%	0%	0%	0%
	Withdrawal	0%	0%	0%	0%	0%	0%
	Total Percent	0%	100%	0%	0%	100%	0%
	Total Enrolled	0	1	0	0	8	0
White							
	Success	0%	100%	0%	0%	100%	0%
	Non-Success	0%	0%	0%	0%	0%	0%
	Withdrawal	0%	0%	0%	0%	0%	0%
	Total Percent	0%	100%	0%	0%	100%	0%
	Total Enrolled	0	1	0	0	24	0