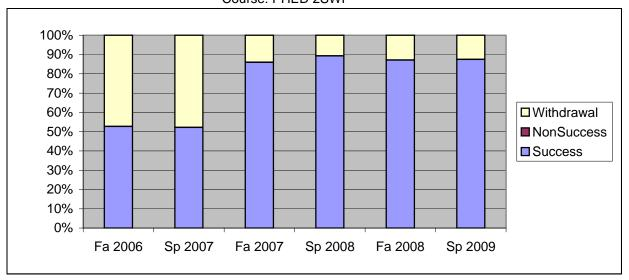
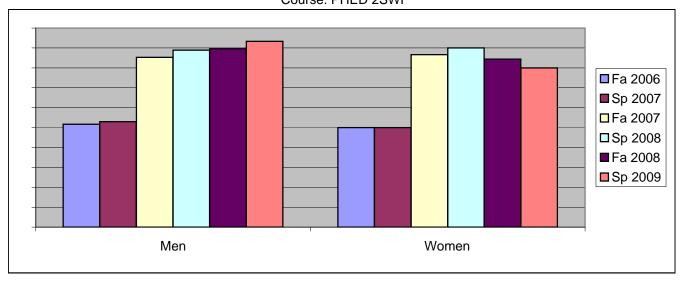
Chabot Success, Non-Success, and Withdrawal Rates By Semester Course: PHED 2SWF



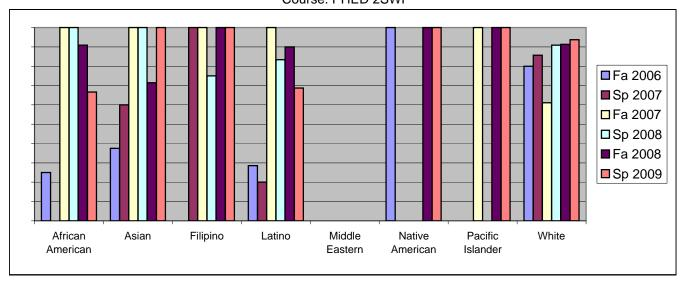
	Fa 2006	Sp 2007	Fa 2007	Sp 2008	Fa 2008	Sp 2009
Success	53%	52%	86%	89%	87%	88%
Non-Success	0%	0%	0%	0%	0%	0%
Withdrawal	47%	48%	14%	11%	13%	13%
Total Percent	100%	100%	100%	100%	100%	100%
Total Enrolled	55	23	64	28	62	56

Chabot Success Rates By Gender and Semester Course: PHED 2SWF



	Fa 2006	Sp 2007	Fa 2007	Sp 2008	Fa 2008	Sp 2009
Men		•		·		•
Success	52%	53%	85%	89%	90%	93%
Non-Success	0%	0%	0%	0%	0%	0%
Withdrawal	48%	47%	15%	11%	10%	7%
Total Percent	100%	100%	100%	100%	100%	100%
Total Enrolled	29	17	34	18	29	30
Women						
Success	50%	50%	87%	90%	84%	80%
Non-Success	0%	0%	0%	0%	0%	0%
Withdrawal	50%	50%	13%	10%	16%	20%
Total Percent	100%	100%	100%	100%	100%	100%
Total Enrolled	24	6	30	10	32	25

Chabot Success Rates By Ethnicity and Semester Course: PHED 2SWF



		Fa 2006	Sp 2007	Fa 2007	Sp 2008	Fa 2008	Sp 2009	
African American								
	Success	25%	0%		100%	91%		
	Non-Success	0%	0%		0%	0%	0%	
	Withdrawal	75%	100%	0%	0%	9%	33%	
	Total Percent	100%	100%		100%	100%		
	Total Enrolled	4	1	6	3	11	3	
Asian								
	Success	38%			100%	71%		
	Non-Success	0%	0%		0%	0%	0%	
	Withdrawal	63%	40%	0%	0%	29%	0%	
	Total Percent	100%					100%	
	Total Enrolled	8	5	6	2	7	9	
Filipino								
	Success	0%	100%		75%	100%	100%	
	Non-Success	0%	0%		0%	0%	0%	
	Withdrawal	100%	0%	0%	25%	0%	0%	
	Total Percent	100%	100%	100%	100%	100%	100%	
	Total Enrolled	2	1	5	4	2	3	
Latino								
	Success	29%	20%	100%	83%	90%	69%	
	Non-Success	0%	0%	0%	0%	0%	0%	
	Withdrawal	71%	80%	0%	17%	10%	31%	
	Total Percent	100%	100%	100%	100%	100%	100%	
	Total Enrolled	14	5	12	6	10	16	
Middle Eastern								
	Success	0%	0%	0%	0%	0%	0%	
	Non-Success	0%	0%	0%	0%	0%	0%	
	Withdrawal	0%	0%	0%	0%	0%	0%	
	Total Percent	0%	0%	0%	0%	0%	0%	
	Total Enrolled	0	0	0	0	0	0	
Native American								
	Success	100%	0%		0%			
	Non-Success	0%	0%	0%	0%		0%	
	Withdrawal	0%	0%	0%	0%	0%	0%	

Total Percent	100%	0%	0%	0%	100%	100%
Total Enrolled	1	0	0	0	1	1
slander						
Success	0%	0%	100%	0%	100%	100%
Non-Success	0%	0%	0%	0%	0%	0%
Withdrawal	100%	0%	0%	0%	0%	0%
Total Percent	100%	0%	100%	0%	100%	100%
Total Enrolled	1	0	1	0	2	1
Success	80%	86%	61%	91%	91%	94%
Non-Success	0%	0%	0%	0%	0%	0%
Withdrawal	20%	14%	39%	9%	9%	6%
Total Percent	100%	100%	100%	100%	100%	100%
Total Enrolled	20	7	18	11	23	16
	Slander Success Non-Success Withdrawal Total Percent Total Enrolled Success Non-Success Withdrawal Total Percent	slander 0% Success 0% Non-Success 0% Withdrawal 100% Total Percent 100% Total Enrolled 1 Success 80% Non-Success 0% Withdrawal 20% Total Percent 100%	slander Success 0% 0% Non-Success 0% 0% Withdrawal 100% 0% Total Percent 100% 0% Total Enrolled 1 0 Success 80% 86% Non-Success 0% 0% Withdrawal 20% 14% Total Percent 100% 100%	slander Success 0% 0% 100% Non-Success 0% 0% 0% Withdrawal 100% 0% 0% Total Percent 100% 0% 100% Total Enrolled 1 0 1 Success 80% 86% 61% Non-Success 0% 0% 0% Withdrawal 20% 14% 39% Total Percent 100% 100% 100%	slander Success 0% 0% 100% 0% Non-Success 0% 0% 0% 0% Withdrawal 100% 0% 0% 0% Total Percent 100% 0% 100% 0% Total Enrolled 1 0 1 0 Success 80% 86% 61% 91% Non-Success 0% 0% 0% 0% Withdrawal 20% 14% 39% 9% Total Percent 100% 100% 100% 100%	slander Success 0% 0% 100% 0% 100% Non-Success 0% 0% 0% 0% 0% 0% Withdrawal 100% 0% 0% 0% 0% 0% Total Percent 100% 0% 100% 0% 100% Total Enrolled 1 0 1 0 2 Success 80% 86% 61% 91% 91% Non-Success 0% 0% 0% 0% 0% Withdrawal 20% 14% 39% 9% 9% Total Percent 100% 100% 100% 100% 100%