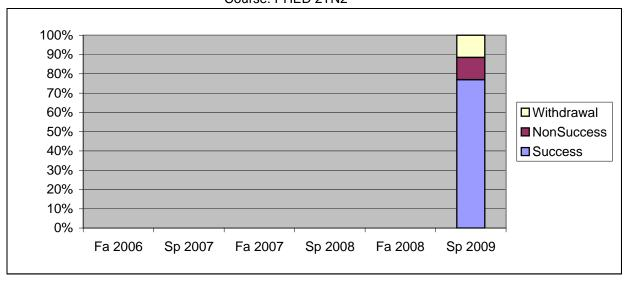
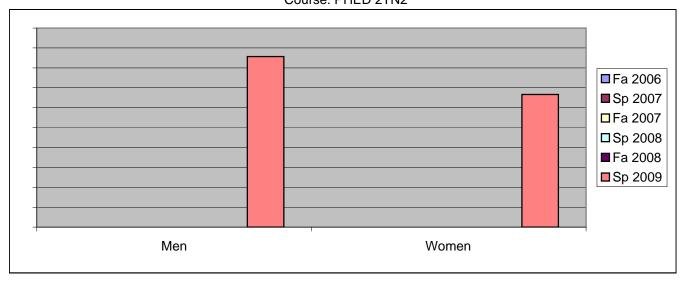
Chabot Success, Non-Success, and Withdrawal Rates By Semester Course: PHED 2TN2



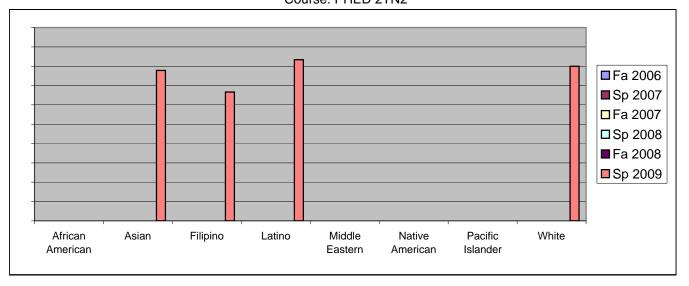
	Fa 2006	Sp 2007	Fa 2007	Sp 2008	Fa 2008	Sp 2009
Success	0%	0%	0%	0%	0%	77%
Non-Success	0%	0%	0%	0%	0%	12%
Withdrawal	0%	0%	0%	0%	0%	12%
Total Percent	0%	0%	0%	0%	0%	100%
Total Enrolled	0	0	0	0	0	26

Chabot Success Rates By Gender and Semester Course: PHED 2TN2



	Fa 2006	Sp 2007	Fa 2007	Sp 2008	Fa 2008	Sp 2009
Men		•		•		•
Success	0%	0%	0%	0%	0%	86%
Non-Success	0%	0%	0%	0%	0%	14%
Withdrawal	0%	0%	0%	0%	0%	0%
Total Percent	0%	0%	0%	0%	0%	100%
Total Enrolled	0	0	0	0	0	14
Women						
Success	0%	0%	0%	0%	0%	67%
Non-Success	0%	0%	0%	0%	0%	8%
Withdrawal	0%	0%	0%	0%	0%	25%
Total Percent	0%	0%	0%	0%	0%	100%
Total Enrolled	0	0	0	0	0	12

Chabot Success Rates By Ethnicity and Semester Course: PHED 2TN2



		Fa 2006	Sp 2007	Fa 2007	Sp 2008	Fa 2008	Sp 2009		
African American									
	Success	0%	0%	0%	0%	0%	0%		
	Non-Success	0%	0%	0%	0%	0%	0%		
	Withdrawal	0%	0%	0%	0%	0%	0%		
	Total Percent	0%	0%	0%	0%	0%	0%		
	Total Enrolled	0	0	0	0	0	0		
Asian									
	Success	0%	0%	0%	0%	0%	78%		
	Non-Success	0%	0%	0%	0%	0%	22%		
	Withdrawal	0%	0%	0%	0%	0%	0%		
	Total Percent	0%	0%	0%	0%	0%	100%		
	Total Enrolled	0	0	0	0	0	9		
Filipino									
	Success	0%	0%	0%	0%	0%	67%		
	Non-Success	0%	0%	0%	0%	0%	0%		
	Withdrawal	0%	0%	0%	0%	0%	33%		
	Total Percent	0%	0%	0%	0%	0%	100%		
	Total Enrolled	0	0	0	0	0	6		
Latino									
	Success	0%	0%	0%	0%	0%	83%		
	Non-Success	0%	0%	0%	0%	0%	17%		
	Withdrawal	0%	0%	0%	0%	0%	0%		
	Total Percent	0%	0%	0%	0%	0%	100%		
	Total Enrolled	0	0	0	0	0	6		
Middle E	astern								
	Success	0%	0%	0%	0%	0%	0%		
	Non-Success	0%	0%	0%	0%	0%	0%		
	Withdrawal	0%	0%	0%	0%	0%	0%		
	Total Percent	0%	0%	0%	0%	0%	0%		
	Total Enrolled	0	0	0	0	0	0		
Native Ar	merican								
	Success	0%	0%						
	Non-Success	0%	0%	0%	0%	0%	0%		
	Withdrawal	0%	0%	0%	0%	0%	0%		

	Total Percent	0%	0%	0%	0%	0%	0%
	Total Enrolled	0	0	0	0	0	0
Pacific Is	slander						
	Success	0%	0%	0%	0%	0%	0%
	Non-Success	0%	0%	0%	0%	0%	0%
	Withdrawal	0%	0%	0%	0%	0%	0%
	Total Percent	0%	0%	0%	0%	0%	0%
	Total Enrolled	0	0	0	0	0	0
White							
	Success	0%	0%	0%	0%	0%	80%
	Non-Success	0%	0%	0%	0%	0%	0%
	Withdrawal	0%	0%	0%	0%	0%	20%
	Total Percent	0%	0%	0%	0%	0%	100%
	Total Enrolled	0	0	0	0	0	5