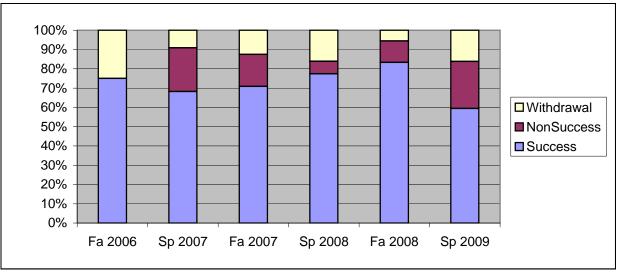
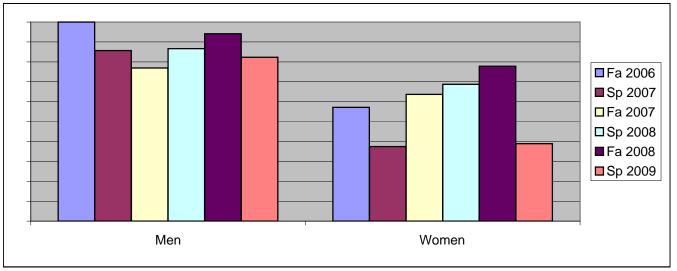
Chabot Success, Non-Success, and Withdrawal Rates By Semester Course: PHED 2VBI



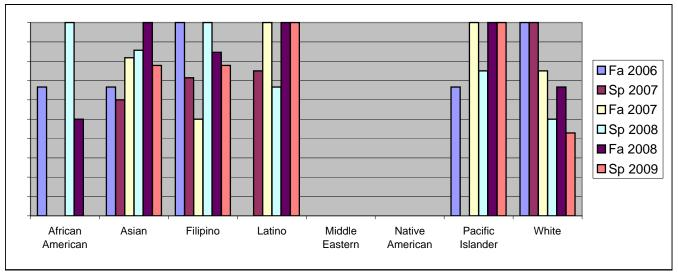
	Fa 2006	Sp 2007	Fa 2007	Sp 2008	Fa 2008	Sp 2009
Success	75%	68%	71%	77%	83%	59%
Non-Success	0%	23%	17%	6%	11%	24%
Withdrawal	25%	9%	13%	16%	6%	16%
Total Percent	100%	100%	100%	100%	100%	100%
Total Enrolled	24	22	24	31	36	37

Chabot Success Rates By Gender and Semester Course: PHED 2VBI



	Fa 2006	Sp 2007	Fa 2007	Sp 2008	Fa 2008	Sp 2009
Men						
Success	100%	86%	77%	87%	94%	82%
Non-Success	0%	14%	15%	7%	0%	18%
Withdrawal	0%	0%	8%	7%	6%	0%
Total Percent	100%	100%	100%	100%	100%	100%
Total Enrolled	9	14	13	15	17	17
Women						
Success	57%	38%	64%	69%	78%	39%
Non-Success	0%	38%	18%	6%	17%	33%
Withdrawal	43%	25%	18%	25%	6%	28%
Total Percent	100%	100%	100%	100%	100%	100%
Total Enrolled	14	8	11	16	18	18

Chabot Success Rates By Ethnicity and Semester Course: PHED 2VBI



		Fa 2006	Sp 2007	Fa 2007	Sp 2008	Fa 2008	Sp 2009		
African American									
	Success	67%	0%		100%				
	Non-Success	0%	50%		0%				
	Withdrawal	33%	50%		0%				
	Total Percent	100%	100%						
	Total Enrolled	3	2	1	2	2	5		
Asian									
	Success	67%	60%		86%				
	Non-Success	0%	40%		14%				
	Withdrawal	33%	0%		0%				
	Total Percent	100%	100%				100%		
	Total Enrolled	3	5	11	7	4	9		
Filipino									
	Success	100%	71%				78%		
	Non-Success	0%	14%	50%	0%	15%	22%		
	Withdrawal	0%	14%	0%	0%	0%	0%		
	Total Percent	100%	100%	100%	100%	100%	100%		
	Total Enrolled	6	7	2	4	13	9		
Latino									
	Success	0%	75%	100%	67%	100%	100%		
	Non-Success	0%	25%	0%	0%	0%	0%		
	Withdrawal	100%	0%	0%	33%	0%	0%		
	Total Percent	100%	100%	100%	100%				
	Total Enrolled	2	4	1	6	5	2		
Middle E	astern								
	Success	0%	0%	0%	0%	0%	0%		
	Non-Success	0%	0%	0%	0%	0%	0%		
	Withdrawal	0%	0%	0%	0%	0%	0%		
	Total Percent	0%	0%	0%	0%	0%	0%		
	Total Enrolled	0	0	0	0	0	0		
Native A	merican								
	Success	0%	0%	0%	0%	0%	0%		
	Non-Success	0%	0%	100%	0%	0%	0%		
	Withdrawal	0%	0%	0%	0%	0%	0%		

	Total Percent	0%	0%	100%	0%	0%	0%
	Total Enrolled	0	0	1	0	0	0
Pacific Is	slander						
	Success	67%	0%	100%	75%	100%	100%
	Non-Success	0%	0%	0%	25%	0%	0%
	Withdrawal	33%	0%	0%	0%	0%	0%
	Total Percent	100%	0%	100%	100%	100%	100%
	Total Enrolled	3	0	1	4	1	1
White							
	Success	100%	100%	75%	50%	67%	43%
	Non-Success	0%	0%	25%	0%	17%	14%
	Withdrawal	0%	0%	0%	50%	17%	43%
	Total Percent	100%	100%	100%	100%	100%	100%
	Total Enrolled	3	2	4	6	6	7