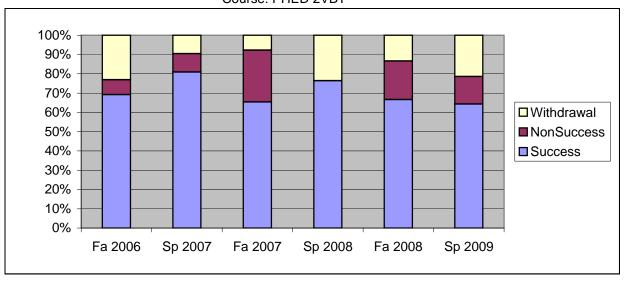
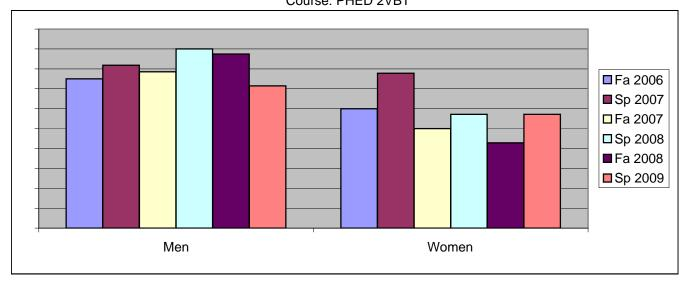
Chabot Success, Non-Success, and Withdrawal Rates By Semester Course: PHED 2VBT



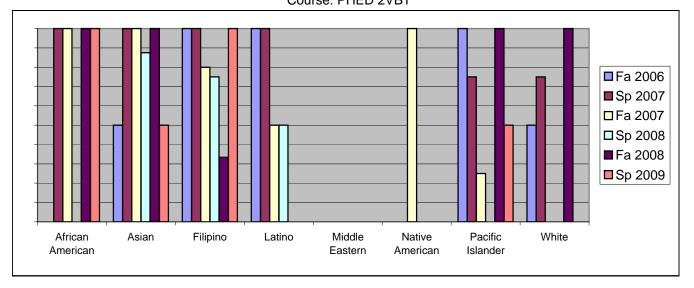
	Fa 2006	Sp 2007	Fa 2007	Sp 2008	Fa 2008	Sp 2009
Success	69%	81%	65%	76%	67%	64%
Non-Success	8%	10%	27%	0%	20%	14%
Withdrawal	23%	10%	8%	24%	13%	21%
Total Percent	100%	100%	100%	100%	100%	100%
Total Enrolled	13	21	26	17	15	14

Chabot Success Rates By Gender and Semester Course: PHED 2VBT



	Fa 2006	Sp 2007	Fa 2007	Sp 2008	Fa 2008	Sp 2009
Men		-		-		
Success	75%	82%	79%	90%	88%	71%
Non-Success	0%	0%	21%	0%	13%	14%
Withdrawal	25%	18%	0%	10%	0%	14%
Total Percent	100%	100%	100%	100%	100%	100%
Total Enrolled	8	11	14	10	8	7
Women						
Success	60%	78%	50%	57%	43%	57%
Non-Success	20%	22%	33%	0%	29%	14%
Withdrawal	20%	0%	17%	43%	29%	29%
Total Percent	100%	100%	100%	100%	100%	100%
Total Enrolled	5	9	12	7	7	7

Chabot Success Rates By Ethnicity and Semester Course: PHED 2VBT



		Fa 2006	Sp 2007	Fa 2007	Sp 2008	Fa 2008	Sp 2009	
African American								
	Success	0%	100%		0%			
	Non-Success	0%	0%		0%			
	Withdrawal	100%	0%		0%			
	Total Percent	100%	100%					
	Total Enrolled	1	1	2	0	1	2	
Asian								
	Success	50%	100%		88%			
	Non-Success	0%	0%		0%			
	Withdrawal	50%	0%		13%			
	Total Percent	100%					100%	
	Total Enrolled	2	2	4	8	4	4	
Filipino								
	Success	100%	100%		75%			
	Non-Success	0%	0%		0%	33%	0%	
	Withdrawal	0%	0%	0%	25%	33%	0%	
	Total Percent	100%	100%	100%	100%	100%	100%	
	Total Enrolled	1	4	5	4	3	2	
Latino								
	Success	100%	100%	50%	50%	0%	0%	
	Non-Success	0%	0%	25%	0%		0%	
	Withdrawal	0%	0%	25%	50%	0%	0%	
	Total Percent	100%	100%	100%	100%	100%	0%	
	Total Enrolled	1	2	4	2	2	0	
Middle Ea	astern							
	Success	0%	0%	0%	0%	0%	0%	
	Non-Success	0%	0%	0%	0%	0%	0%	
	Withdrawal	0%	0%	0%	0%	0%	0%	
	Total Percent	0%	0%	0%	0%	0%	0%	
	Total Enrolled	0	0	0	0	0	0	
Native American								
	Success	0%	0%	100%	0%	0%	0%	
	Non-Success	0%	0%	0%	0%	0%	0%	
	Withdrawal	0%	0%	0%	0%	0%	0%	

	Total Percent	0%	0%	100%	0%	0%	0%
	Total Enrolled	0	0	1	0	0	0
Pacific Is	slander						
	Success	100%	75%	25%	0%	100%	50%
	Non-Success	0%	25%	75%	0%	0%	50%
	Withdrawal	0%	0%	0%	0%	0%	0%
	Total Percent	100%	100%	100%	0%	100%	100%
	Total Enrolled	2	4	4	0	1	2
White							
	Success	50%	75%	0%	0%	100%	0%
	Non-Success	0%	25%	100%	0%	0%	0%
	Withdrawal	50%	0%	0%	100%	0%	100%
	Total Percent	100%	100%	100%	100%	100%	100%
	Total Enrolled	2	4	2	1	2	2