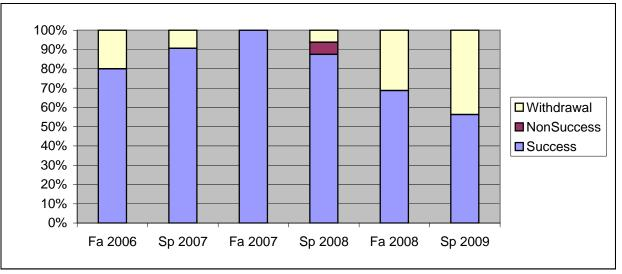
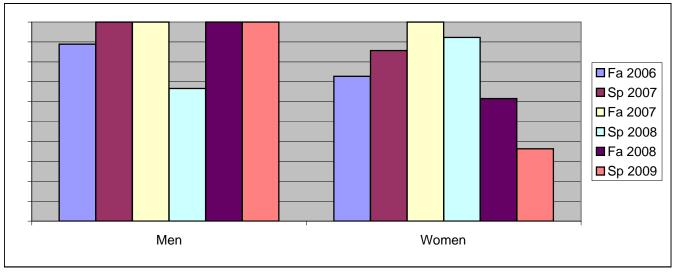
Chabot Success, Non-Success, and Withdrawal Rates By Semester Course: PHED 2WFF



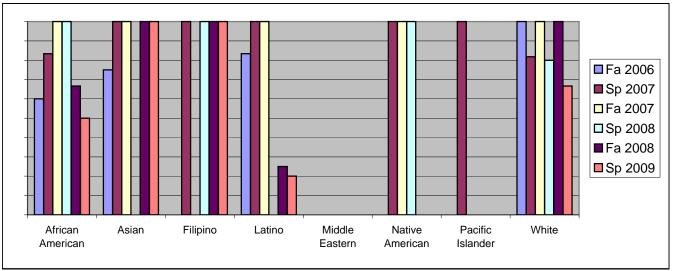
	Fa 2006	Sp 2007	Fa 2007	Sp 2008	Fa 2008	Sp 2009
Success	80%	91%	100%	88%	69%	56%
Non-Success	0%	0%	0%	6%	0%	0%
Withdrawal	20%	9%	0%	6%	31%	44%
Total Percent	100%	100%	100%	100%	100%	100%
Total Enrolled	20	32	14	16	16	16

Chabot Success Rates By Gender and Semester Course: PHED 2WFF



	Fa 2006	Sp 2007	Fa 2007	Sp 2008	Fa 2008	Sp 2009
Men						
Success	89%	100%	100%	67%	100%	100%
Non-Success	0%	0%	0%	0%	0%	0%
Withdrawal	11%	0%	0%	33%	0%	0%
Total Percent	100%	100%	100%	100%	100%	100%
Total Enrolled	9	11	6	3	3	5
Women						
Success	73%	86%	100%	92%	62%	36%
Non-Success	0%	0%	0%	8%	0%	0%
Withdrawal	27%	14%	0%	0%	38%	64%
Total Percent	100%	100%	100%	100%	100%	100%
Total Enrolled	11	21	8	13	13	11

Chabot Success Rates By Ethnicity and Semester Course: PHED 2WFF



		Fa 2006	Sp 2007	Fa 2007	Sp 2008	Fa 2008	Sp 2009
African A							
	Success	60%	83%				
	Non-Success	0%	0%	0%			
	Withdrawal	40%	17%	0%	0%	33%	50%
	Total Percent	100%	100%				
	Total Enrolled	5	6	1	6	6	4
Asian							
	Success	75%	100%		0%		
	Non-Success	0%	0%	0%			
	Withdrawal	25%	0%	0%	0%	0%	0%
	Total Percent	100%	100%				
	Total Enrolled	4	4	3	0	2	3
Filipino							
	Success	0%	100%	0%		100%	
	Non-Success	0%	0%	0%		0%	
	Withdrawal	0%	0%	0%	0%	0%	0%
	Total Percent	0%	100%	0%	100%	100%	100%
	Total Enrolled	0	3	0	3	1	1
Latino							
	Success	83%	100%	100%	0%	25%	20%
	Non-Success	0%	0%	0%	0%	0%	0%
	Withdrawal	17%	0%	0%	100%	75%	80%
	Total Percent	100%	100%	100%	100%	100%	100%
	Total Enrolled	6	3	4	1	4	5
Middle E	astern						
	Success	0%	0%	0%	0%	0%	0%
	Non-Success	0%	0%	0%	0%	0%	0%
	Withdrawal	0%	0%	0%	0%	0%	0%
	Total Percent	0%	0%	0%	0%	0%	0%
	Total Enrolled	0	0	0	0	0	0
Native A	merican						
	Success	0%	100%	100%	100%	0%	0%
	Non-Success	0%	0%	0%	0%	0%	0%
	Withdrawal	0%	0%	0%	0%	0%	0%

	Total Percent	0%	100%	100%	100%	0%	0%
	Total Enrolled	0	1	1	1	0	0
Pacific Is	slander						
	Success	0%	100%	0%	0%	0%	0%
	Non-Success	0%	0%	0%	0%	0%	0%
	Withdrawal	0%	0%	0%	0%	0%	0%
	Total Percent	0%	100%	0%	0%	0%	0%
	Total Enrolled	0	1	0	0	0	0
White							
	Success	100%	82%	100%	80%	100%	67%
	Non-Success	0%	0%	0%	20%	0%	0%
	Withdrawal	0%	18%	0%	0%	0%	33%
	Total Percent	100%	100%	100%	100%	100%	100%
	Total Enrolled	5	11	3	5	2	3