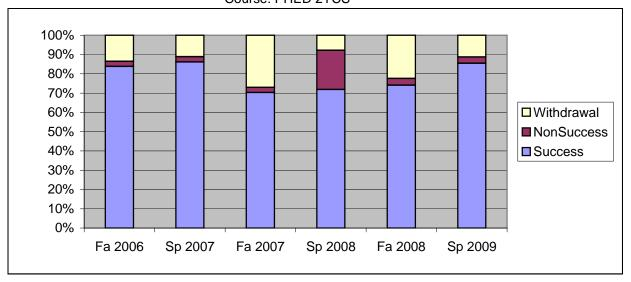
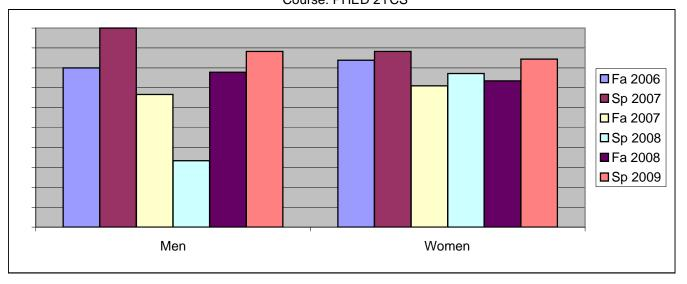
Chabot Success, Non-Success, and Withdrawal Rates By Semester Course: PHED 2YCS



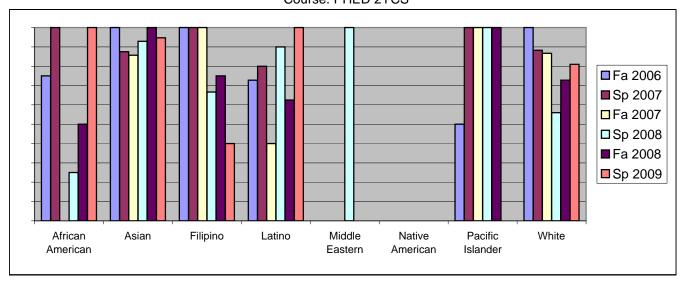
	Fa 2006	Sp 2007	Fa 2007	Sp 2008	Fa 2008	Sp 2009
Success	84%	86%	70%	72%	74%	85%
Non-Success	3%	3%	3%	20%	3%	3%
Withdrawal	14%	11%	27%	8%	22%	11%
Total Percent	100%	100%	100%	100%	100%	100%
Total Enrolled	37	36	37	64	58	62

Chabot Success Rates By Gender and Semester Course: PHED 2YCS



	Fa 2006	Sp 2007	Fa 2007	Sp 2008	Fa 2008	Sp 2009
Men		•		·		
Success	80%	100%	67%	33%	78%	88%
Non-Success	20%	0%	0%	33%	0%	6%
Withdrawal	0%	0%	33%	33%	22%	6%
Total Percent	100%	100%	100%	100%	100%	100%
Total Enrolled	5	1	6	6	9	17
Women						
Success	84%	88%	71%	77%	73%	84%
Non-Success	0%	3%	3%	18%	4%	2%
Withdrawal	16%	9%	26%	5%	22%	13%
Total Percent	100%	100%	100%	100%	100%	100%
Total Enrolled	31	34	31	57	49	45

Chabot Success Rates By Ethnicity and Semester Course: PHED 2YCS



		Fa 2006	Sp 2007	Fa 2007	Sp 2008	Fa 2008	Sp 2009
African A	merican						
	Success	75%	100%	0%	25%	50%	100%
	Non-Success	0%	0%	0%	50%	25%	0%
	Withdrawal	25%	0%	100%	25%	25%	0%
	Total Percent	100%	100%	100%	100%	100%	100%
	Total Enrolled	4	1	1	4	4	2
Asian							
	Success	100%	88%	86%	93%	100%	95%
	Non-Success	0%	13%	0%	7%	0%	0%
	Withdrawal	0%	0%	14%	0%	0%	5%
	Total Percent	100%	100%	100%	100%	100%	100%
	Total Enrolled	3	8	7	14	10	19
Filipino							
	Success	100%	100%	100%	67%	75%	40%
	Non-Success	0%	0%	0%	0%	0%	20%
	Withdrawal	0%	0%	0%	33%	25%	40%
	Total Percent	100%	100%	100%	100%	100%	100%
	Total Enrolled	1	2	1	3	4	5
Latino							
	Success	73%	80%	40%	90%	63%	100%
	Non-Success	0%	0%	10%	0%	6%	0%
	Withdrawal	27%	20%	50%	10%	31%	0%
	Total Percent	100%	100%	100%	100%	100%	100%
	Total Enrolled	11	5	10	10	16	9
Middle E	astern						
	Success	0%	0%		100%	0%	
	Non-Success	0%	0%	0%		0%	0%
	Withdrawal	0%	0%	0%		0%	0%
	Total Percent	0%	0%	0%	100%	0%	0%
	Total Enrolled	0	0	0	1	0	0
Native Ar							
	Success	0%	0%				
	Non-Success	0%	0%			0%	
	Withdrawal	0%	0%	0%	0%	0%	0%

	Total Percent	0%	0%	0%	0%	0%	0%	
	Total Enrolled	0	0	0	0	0	0	
Pacific Is	slander							
	Success	50%	100%	100%	100%	100%	0%	
	Non-Success	0%	0%	0%	0%	0%	0%	
	Withdrawal	50%	0%	0%	0%	0%	0%	
	Total Percent	100%	100%	100%	100%	100%	0%	
	Total Enrolled	2	1	1	1	1	0	
White	Total Enrolled	2	1	1	1	1	0	
White	Total Enrolled Success	2 100%	1 88%	1 87%	1 56%	1 73%	0 81%	
White		_	-	•	•	•	-	
White	Success	100%	88%	87%	56%	73%	81%	
White	Success Non-Success	100% 0%	88% 0%	87% 0%	56% 36%	73% 0%	81% 0%	