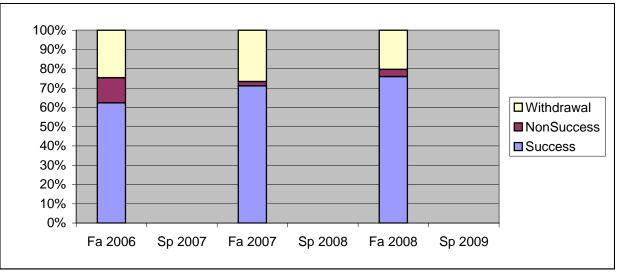
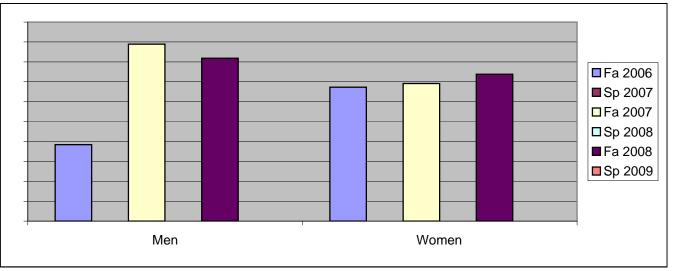
Chabot Success, Non-Success, and Withdrawal Rates By Semester Course: PHED 2YO



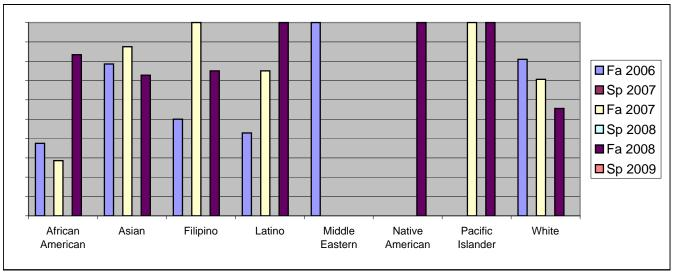
	Fa 2006	Sp 2007	Fa 2007	Sp 2008	Fa 2008	Sp 2009
Success	62%	0%	71%	0%	76%	0%
Non-Success	13%	0%	2%	0%	4%	0%
Withdrawal	25%	0%	27%	0%	20%	0%
Total Percent	100%	0%	100%	0%	100%	0%
Total Enrolled	69	0	90	0	54	0

Chabot Success Rates By Gender and Semester Course: PHED 2YO



	Fa 2006	Sp 2007	Fa 2007	Sp 2008	Fa 2008	Sp 2009
Men						
Success	38%	0%	89%	0%	82%	0%
Non-Success	31%	0%	0%	0%	0%	0%
Withdrawal	31%	0%	11%	0%	18%	0%
Total Percent	100%	0%	100%	0%	100%	0%
Total Enrolled	13	0	9	0	11	0
Women						
Success	67%	0%	69%	0%	74%	0%
Non-Success	9%	0%	2%	0%	5%	0%
Withdrawal	24%	0%	28%	0%	21%	0%
Total Percent	100%	0%	100%	0%	100%	0%
Total Enrolled	55	0	81	0	42	0

Chabot Success Rates By Ethnicity and Semester Course: PHED 2YO



		Fa 2006	Sp 2007	Fa 2007	Sp 2008	Fa 2008	Sp 2009
African A	merican						
	Success	38%	0%	29%	0%	83%	0%
	Non-Success	25%	0%	14%	0%	0%	0%
	Withdrawal	38%	0%	57%	0%	17%	0%
	Total Percent	100%	0%	100%	0%	100%	0%
	Total Enrolled	8	0	7	0	6	0
Asian							
	Success	79%	0%	88%	0%	73%	0%
	Non-Success	0%	0%	4%	0%	0%	0%
	Withdrawal	21%	0%	8%	0%	27%	0%
	Total Percent	100%	0%	100%	0%	100%	0%
	Total Enrolled	14	0	24	0	11	0
Filipino							
	Success	50%	0%	100%	0%	75%	0%
	Non-Success	17%	0%	0%	0%	0%	0%
	Withdrawal	33%	0%	0%	0%	25%	0%
	Total Percent	100%	0%	100%	0%	100%	0%
	Total Enrolled	6	0	3	0	4	0
Latino							
	Success	43%	0%	75%	0%	100%	0%
	Non-Success	29%	0%	0%	0%	0%	0%
	Withdrawal	29%	0%	25%	0%	0%	0%
	Total Percent	100%	0%	100%	0%	100%	0%
	Total Enrolled	14	0	12	0	10	0
Middle E	astern						
	Success	100%	0%				0%
	Non-Success	0%	0%				0%
	Withdrawal	0%	0%	0%	0%	0%	0%
	Total Percent	100%	0%	0%	0%	0%	0%
	Total Enrolled	1	0	0	0	0	0
Native A	nerican						
	Success	0%	0%				0%
	Non-Success	0%	0%				0%
	Withdrawal	0%	0%	0%	0%	0%	0%

	Total Percent	0%	0%	0%	0%	100%	0%
	Total Enrolled	0	0	0	0	1	0
Pacific Is	slander						
	Success	0%	0%	100%	0%	100%	0%
	Non-Success	0%	0%	0%	0%	0%	0%
	Withdrawal	0%	0%	0%	0%	0%	0%
	Total Percent	0%	0%	100%	0%	100%	0%
	Total Enrolled	0	0	1	0	1	0
White							
	Success	81%	0%	71%	0%	56%	0%
	Non-Success	10%	0%	0%	0%	11%	0%
	Withdrawal	10%	0%	29%	0%	33%	0%
	Total Percent	100%	0%	100%	0%	100%	0%