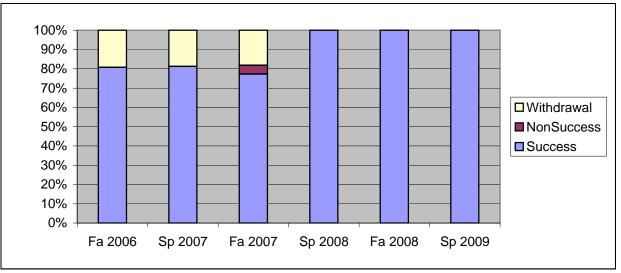
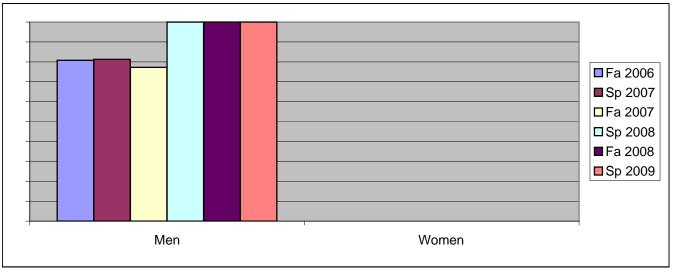
Chabot Success, Non-Success, and Withdrawal Rates By Semester Course: PHED 31



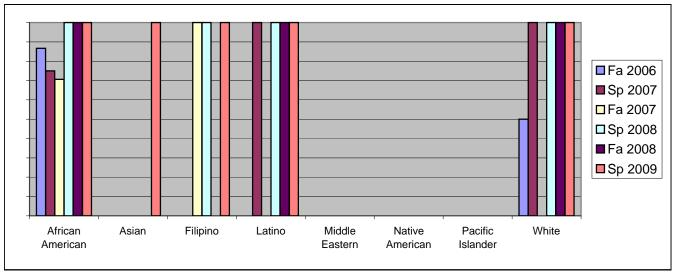
	Fa 2006	Sp 2007	Fa 2007	Sp 2008	Fa 2008	Sp 2009
Success	81%	81%	77%	100%	100%	100%
Non-Success	0%	0%	5%	0%	0%	0%
Withdrawal	19%	19%	18%	0%	0%	0%
Total Percent	100%	100%	100%	100%	100%	100%
Total Enrolled	26	16	22	17	17	17

Chabot Success Rates By Gender and Semester Course: PHED 31



	Fa 2006	Sp 2007	Fa 2007	Sp 2008	Fa 2008	Sp 2009
Men						
Success	81%	81%	77%	100%	100%	100%
Non-Success	0%	0%	5%	0%	0%	0%
Withdrawal	19%	19%	18%	0%	0%	0%
Total Percent	100%	100%	100%	100%	100%	100%
Total Enrolled	26	16	22	17	17	17
Women						
Success	0%	0%	0%	0%	0%	0%
Non-Success	0%	0%	0%	0%	0%	0%
Withdrawal	0%	0%	0%	0%	0%	0%
Total Percent	0%	0%	0%	0%	0%	0%
Total Enrolled	0	0	0	0	0	0

Chabot Success Rates By Ethnicity and Semester Course: PHED 31



		Fa 2006	Sp 2007	Fa 2007	Sp 2008	Fa 2008	Sp 2009		
African American									
	Success	87%	75%	71%	100%	100%	100%		
	Non-Success	0%	0%						
	Withdrawal	13%	25%	24%	0%	0%	0%		
	Total Percent	100%	100%	100%	100%	100%	100%		
	Total Enrolled	15	8	17	12	14	12		
Asian									
	Success	0%	0%	0%	0%	0%	100%		
	Non-Success	0%	0%	0%	0%	0%	0%		
	Withdrawal	0%	0%	0%	0%	0%	0%		
	Total Percent	0%	0%	0%	0%	0%	100%		
	Total Enrolled	0	0	0	0	0	1		
Filipino									
	Success	0%	0%	100%	100%	0%	100%		
	Non-Success	0%	0%	0%	0%	0%	0%		
	Withdrawal	0%	0%	0%	0%	0%	0%		
	Total Percent	0%	0%	100%	100%	0%	100%		
	Total Enrolled	0	0	2	1	0	1		
Latino									
	Success	0%	100%	0%	100%	100%	100%		
	Non-Success	0%	0%	0%	0%	0%	0%		
	Withdrawal	0%	0%	0%	0%	0%	0%		
	Total Percent	0%	100%	0%	100%	100%	100%		
	Total Enrolled	0	1	0	1	2	2		
Middle Ea	astern								
	Success	0%	0%	0%	0%	0%	0%		
	Non-Success	0%	0%	0%	0%	0%	0%		
	Withdrawal	0%	0%	0%	0%	0%	0%		
	Total Percent	0%	0%	0%	0%	0%	0%		
	Total Enrolled	0	0	0	0	0	0		
Native Ar	merican								
	Success	0%	0%	0%	0%	0%	0%		
	Non-Success	0%	0%	0%	0%	0%	0%		
	Withdrawal	0%	0%	0%	0%	0%	0%		

	Total Percent	0%	0%	0%	0%	0%	0%
	Total Enrolled	0	0	0	0	0	0
Pacific Is	slander						
	Success	0%	0%	0%	0%	0%	0%
	Non-Success	0%	0%	0%	0%	0%	0%
	Withdrawal	0%	0%	0%	0%	0%	0%
	Total Percent	0%	0%	0%	0%	0%	0%
	Total Enrolled	0	0	0	0	0	0
White							
	Success	50%	100%	0%	100%	100%	100%
	Non-Success	0%	0%	0%	0%	0%	0%
	Withdrawal	50%	0%	0%	0%	0%	0%
	Total Percent	100%	100%	0%	100%	100%	100%
	Total Enrolled	2	1	0	1	1	1