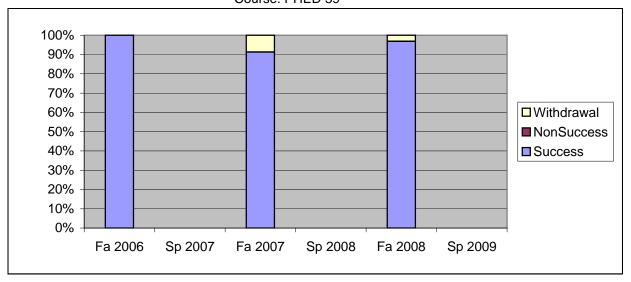
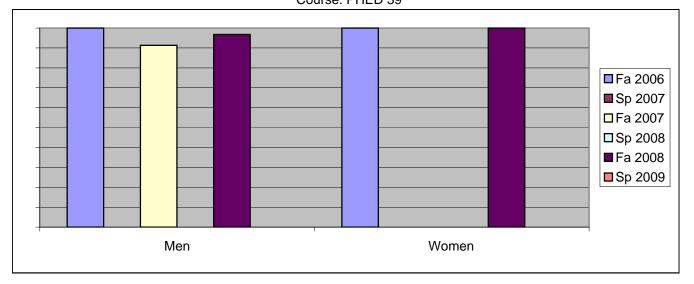
Chabot Success, Non-Success, and Withdrawal Rates By Semester Course: PHED 39



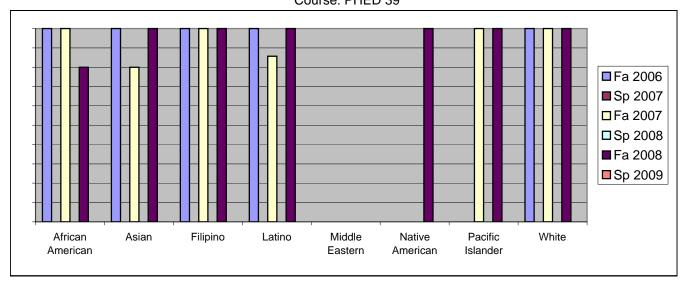
Total Enrolled	17	0	23	0	32	0
Total Percent	100%	0%	100%	0%	100%	0%
Withdrawal	0%	0%	9%	0%	3%	0%
Non-Success	0%	0%	0%	0%	0%	0%
Success	100%	0%	91%	0%	97%	0%
	Fa 2006	Sp 2007	Fa 2007	Sp 2008	Fa 2008	Sp 2009

Chabot Success Rates By Gender and Semester Course: PHED 39



	Fa 2006	Sp 2007	Fa 2007	Sp 2008	Fa 2008	Sp 2009
Men		-		-		-
Success	100%	0%	91%	0%	97%	0%
Non-Success	0%	0%	0%	0%	0%	0%
Withdrawal	0%	0%	9%	0%	3%	0%
Total Percent	100%	0%	100%	0%	100%	0%
Total Enrolled	15	0	23	0	31	0
Women						
Success	100%	0%	0%	0%	100%	0%
Non-Success	0%	0%	0%	0%	0%	0%
Withdrawal	0%	0%	0%	0%	0%	0%
Total Percent	100%	0%	0%	0%	100%	0%
Total Enrolled	2	0	0	0	1	0

Chabot Success Rates By Ethnicity and Semester Course: PHED 39



		Fa 2006	Sp 2007	Fa 2007	Sp 2008	Fa 2008	Sp 2009
African A	American						
	Success	100%	0%	100%	0%	80%	0%
	Non-Success	0%	0%	0%	0%	0%	0%
	Withdrawal	0%	0%				
	Total Percent	100%	0%	100%	0%	100%	0%
	Total Enrolled	2	0	2	0	5	0
Asian							
	Success	100%	0%		0%		
	Non-Success	0%	0%		0%		
	Withdrawal	0%	0%		0%		
	Total Percent	100%	0%			100%	0%
	Total Enrolled	1	0	5	0	1	0
Filipino							
	Success	100%	0%		0%		
	Non-Success	0%	0%				
	Withdrawal	0%	0%		0%		
	Total Percent	100%	0%	100%	0%	100%	0%
	Total Enrolled	1	0	1	0	1	0
Latino							
	Success	100%	0%		0%		
	Non-Success	0%	0%		0%		
	Withdrawal	0%	0%				
	Total Percent	100%	0%				
	Total Enrolled	4	0	7	0	9	0
Middle E							
	Success	0%	0%		0%		
	Non-Success	0%	0%				
	Withdrawal	0%	0%				
	Total Percent	0%					
	Total Enrolled	0	0	0	0	0	0
Native A							
	Success	0%	0%				
	Non-Success	0%	0%				
	Withdrawal	0%	0%	0%	0%	0%	0%

	Total Percent	0%	0%	0%	0%	100%	0%
	Total Enrolled	0	0	0	0	1	0
Pacific I	slander						
	Success	0%	0%	100%	0%	100%	0%
	Non-Success	0%	0%	0%	0%	0%	0%
	Withdrawal	0%	0%	0%	0%	0%	0%
	Total Percent	0%	0%	100%	0%	100%	0%
	Total Enrolled	0	0	1	0	2	0
White							
	Success	100%	0%	100%	0%	100%	0%
	Non-Success	0%	0%	0%	0%	0%	0%
	Withdrawal	0%	0%	0%	0%	0%	0%
	Total Percent	100%	0%	100%	0%	100%	0%
	Total Enrolled	_	0	6	0	10	0