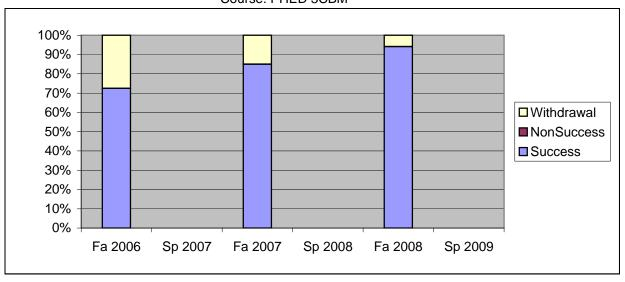
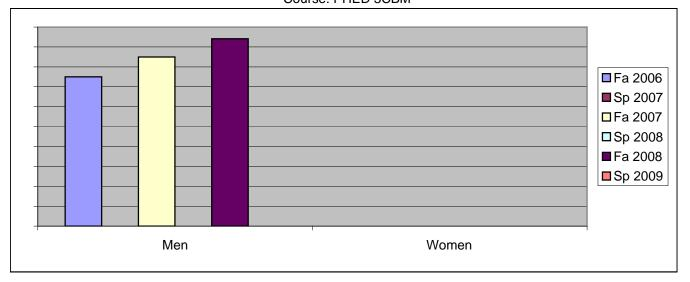
Chabot Success, Non-Success, and Withdrawal Rates By Semester Course: PHED 3CBM



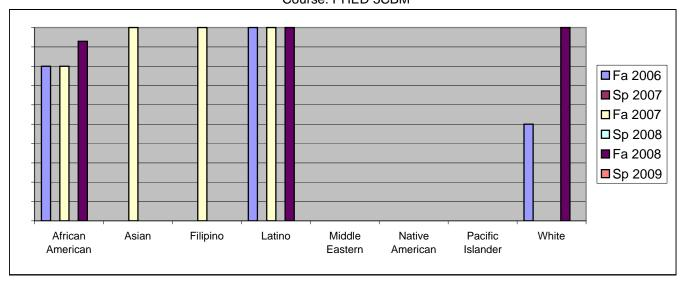
	Fa 2006	Sp 2007	Fa 2007	Sp 2008	Fa 2008	Sp 2009
Success	72%	0%	85%	0%	94%	0%
Non-Success	0%	0%	0%	0%	0%	0%
Withdrawal	28%	0%	15%	0%	6%	0%
Total Percent	100%	0%	100%	0%	100%	0%
Total Enrolled	29	0	20	0	17	0

Chabot Success Rates By Gender and Semester Course: PHED 3CBM



	Fa 2006	Sp 2007	Fa 2007	Sp 2008	Fa 2008	Sp 2009
Men		•		·		
Success	75%	0%	85%	0%	94%	0%
Non-Success	0%	0%	0%	0%	0%	0%
Withdrawal	25%	0%	15%	0%	6%	0%
Total Percent	100%	0%	100%	0%	100%	0%
Total Enrolled	28	0	20	0	17	0
Women						
Success	0%	0%	0%	0%	0%	0%
Non-Success	0%	0%	0%	0%	0%	0%
Withdrawal	100%	0%	0%	0%	0%	0%
Total Percent	100%	0%	0%	0%	0%	0%
Total Enrolled	1	0	0	0	0	0

Chabot Success Rates By Ethnicity and Semester Course: PHED 3CBM



		Fa 2006	Sp 2007	Fa 2007	Sp 2008	Fa 2008	Sp 2009
African A	merican						
	Success	80%	0%	80%	0%	93%	0%
	Non-Success	0%	0%	0%	0%	0%	0%
	Withdrawal	20%	0%				
	Total Percent	100%	0%	100%	0%	100%	0%
	Total Enrolled	15	0	15	0	14	0
Asian							
	Success	0%	0%		0%		
	Non-Success	0%	0%				
	Withdrawal	100%	0%	0%	0%		
	Total Percent	100%	0%	100%	0%	0%	0%
	Total Enrolled	1	0	1	0	0	0
Filipino							
	Success	0%	0%		0%		
	Non-Success	0%					
	Withdrawal	0%	0%		0%		
	Total Percent	0%	0%	100%	0%	0%	0%
	Total Enrolled	0	0	2	0	0	0
Latino							
	Success	100%	0%		0%		
	Non-Success	0%	0%		0%		
	Withdrawal	0%	0%	0%	0%	0%	0%
	Total Percent	100%	0%	100%	0%		
	Total Enrolled	1	0	1	0	2	0
Middle E	astern						
	Success	0%	0%		0%		
	Non-Success	0%	0%				
	Withdrawal	0%	0%				
	Total Percent	0%	0%	0%	0%	0%	0%
	Total Enrolled	0	0	0	0	0	0
Native A							
	Success	0%	0%				
	Non-Success	0%	0%				
	Withdrawal	0%	0%	0%	0%	0%	0%

	Total Percent	0%	0%	0%	0%	0%	0%
	Total Enrolled	0	0	0	0	0	0
Pacific Is	slander						
	Success	0%	0%	0%	0%	0%	0%
	Non-Success	0%	0%	0%	0%	0%	0%
	Withdrawal	0%	0%	0%	0%	0%	0%
	Total Percent	0%	0%	0%	0%	0%	0%
	Total Enrolled	0	0	0	0	0	0
White	Total Enrolled	0	0	0	0	0	0
White	Total Enrolled Success	0 50%	0 0%	0 0%	0 0%	0 100%	0
White			-		-	-	-
White	Success	50%	0%	0%	0%	100%	0%
White	Success Non-Success	50% 0%	0% 0%	0% 0%	0% 0%	100% 0%	0% 0%