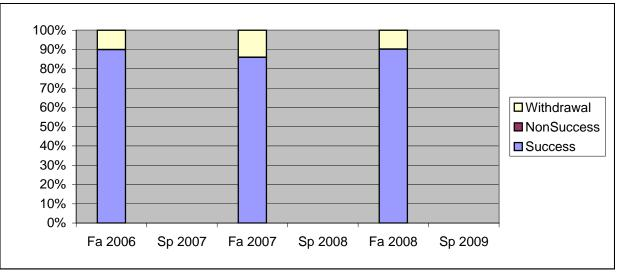
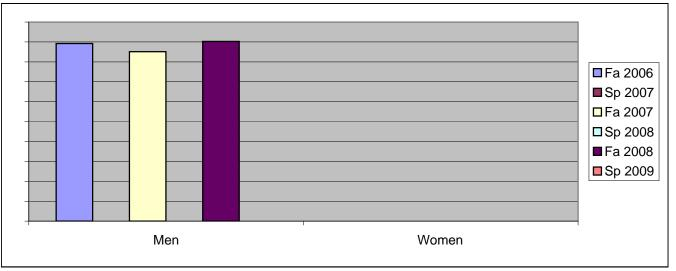
Chabot Success, Non-Success, and Withdrawal Rates By Semester Course: PHED 3TCB



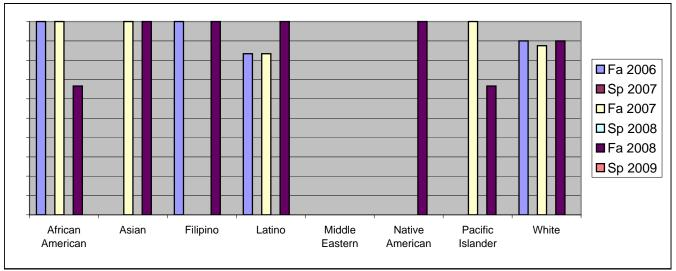
	Fa 2006	Sp 2007	Fa 2007	Sp 2008	Fa 2008	Sp 2009
Success	90%	0%	86%	0%	90%	0%
Non-Success	0%	0%	0%	0%	0%	0%
Withdrawal	10%	0%	14%	0%	10%	0%
Total Percent	100%	0%	100%	0%	100%	0%
Total Enrolled	40	0	50	0	41	0

Chabot Success Rates By Gender and Semester Course: PHED 3TCB



	Fa 2006	Sp 2007	Fa 2007	Sp 2008	Fa 2008	Sp 2009
Men						
Success	89%	0%	85%	0%	90%	0%
Non-Success	0%	0%	0%	0%	0%	0%
Withdrawal	11%	0%	15%	0%	10%	0%
Total Percent	100%	0%	100%	0%	100%	0%
Total Enrolled	37	0	47	0	41	0
Women						
Success	0%	0%	0%	0%	0%	0%
Non-Success	0%	0%	0%	0%	0%	0%
Withdrawal	0%	0%	0%	0%	0%	0%
Total Percent	0%	0%	0%	0%	0%	0%
Total Enrolled	0	0	0	0	0	0

Chabot Success Rates By Ethnicity and Semester Course: PHED 3TCB



		Fa 2006	Sp 2007	Fa 2007	Sp 2008	Fa 2008	Sp 2009		
African American									
	Success	100%	0%		0%	67%	0%		
	Non-Success	0%	0%			0%	0%		
	Withdrawal	0%	0%		0%	33%	0%		
	Total Percent	100%	0%		0%	100%	0%		
	Total Enrolled	2	0	3	0	3	0		
Asian									
	Success	0%	0%	100%	0%	100%	0%		
	Non-Success	0%	0%	0%	0%	0%	0%		
	Withdrawal	0%	0%	0%	0%	0%	0%		
	Total Percent	0%	0%	100%	0%	100%	0%		
	Total Enrolled	0	0	1	0	1	0		
Filipino									
	Success	100%	0%	0%	0%	100%	0%		
	Non-Success	0%	0%	0%	0%	0%	0%		
	Withdrawal	0%	0%	0%	0%	0%	0%		
	Total Percent	100%	0%	0%	0%	100%	0%		
	Total Enrolled	1	0	0	0	1	0		
Latino									
	Success	83%	0%	83%	0%	100%	0%		
	Non-Success	0%	0%	0%	0%	0%	0%		
	Withdrawal	17%	0%	17%	0%	0%	0%		
	Total Percent	100%	0%	100%	0%	100%	0%		
	Total Enrolled	12	0	12	0	4	0		
Middle E	astern								
	Success	0%	0%	0%	0%	0%	0%		
	Non-Success	0%	0%	0%	0%	0%	0%		
	Withdrawal	0%	0%	0%	0%	0%	0%		
	Total Percent	0%	0%	0%	0%	0%	0%		
	Total Enrolled	0	0	0	0	0	0		
Native American									
	Success	0%	0%	0%	0%	100%	0%		
	Non-Success	0%	0%	0%	0%	0%	0%		
	Withdrawal	0%	0%	0%	0%	0%	0%		

	Total Percent	0%	0%	0%	0%	100%	0%
	Total Enrolled	0	0	0	0	1	0
Pacific Is	slander						
	Success	0%	0%	100%	0%	67%	0%
	Non-Success	0%	0%	0%	0%	0%	0%
	Withdrawal	0%	0%	0%	0%	33%	0%
	Total Percent	0%	0%	100%	0%	100%	0%
	Total Enrolled	0	0	1	0	3	0
White							
	Success	90%	0%	88%	0%	90%	0%
	Non-Success	0%	0%	0%	0%	0%	0%
	Withdrawal	10%	0%	13%	0%	10%	0%
	Total Percent	100%	0%	100%	0%	100%	0%
	Total Enrolled	20	0	24	0	20	0