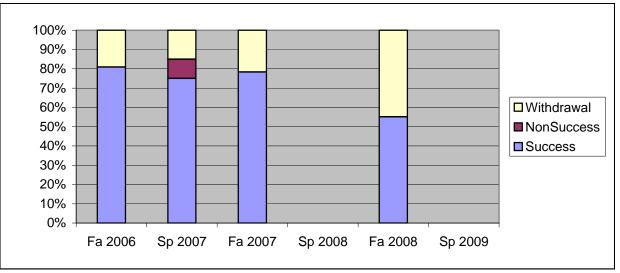
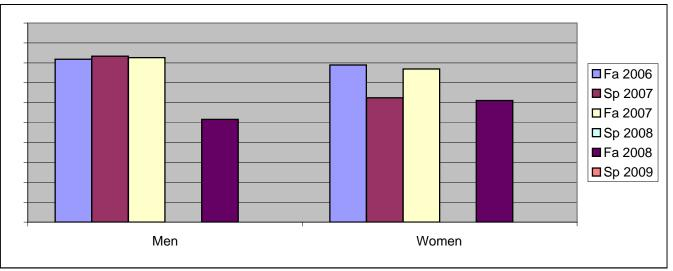
Chabot Success, Non-Success, and Withdrawal Rates By Semester Course: PHED 58



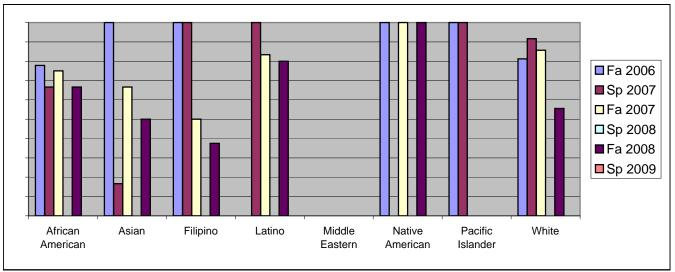
	Fa 2006	Sp 2007	Fa 2007	Sp 2008	Fa 2008	Sp 2009
Success	81%	75%	78%	0%	55%	0%
Non-Success	0%	10%	0%	0%	0%	0%
Withdrawal	19%	15%	22%	0%	45%	0%
Total Percent	100%	100%	100%	0%	100%	0%
Total Enrolled	42	40	37	0	49	0

Chabot Success Rates By Gender and Semester Course: PHED 58



	Fa 2006	Sp 2007	Fa 2007	Sp 2008	Fa 2008	Sp 2009
Men						
Success	82%	83%	83%	0%	52%	0%
Non-Success	0%	8%	0%	0%	0%	0%
Withdrawal	18%	8%	17%	0%	48%	0%
Total Percent	100%	100%	100%	0%	100%	0%
Total Enrolled	22	24	23	0	31	0
Women						
Success	79%	63%	77%	0%	61%	0%
Non-Success	0%	13%	0%	0%	0%	0%
Withdrawal	21%	25%	23%	0%	39%	0%
Total Percent	100%	100%	100%	0%	100%	0%
Total Enrolled	19	16	13	0	18	0

Chabot Success Rates By Ethnicity and Semester Course: PHED 58



		Fa 2006	Sp 2007	Fa 2007	Sp 2008	Fa 2008	Sp 2009		
African American									
	Success	78%							
	Non-Success	0%	11%						
	Withdrawal	22%	22%	25%					
	Total Percent	100%							
	Total Enrolled	9	9	8	0	12	0		
Asian									
	Success	100%							
	Non-Success	0%	33%						
	Withdrawal	0%	50%						
	Total Percent	100%			0%				
	Total Enrolled	8	6	3	0	2	0		
Filipino									
	Success	100%	100%	50%	0%	38%	0%		
	Non-Success	0%	0%	0%	0%	0%	0%		
	Withdrawal	0%	0%	50%	0%	63%	0%		
	Total Percent	100%	100%	100%	0%	100%	0%		
	Total Enrolled	2	1	2	0	8	0		
Latino									
	Success	0%	100%	83%	0%	80%	0%		
	Non-Success	0%	0%	0%	0%	0%	0%		
	Withdrawal	100%	0%	17%	0%	20%	0%		
	Total Percent	100%	100%	100%	0%	100%	0%		
	Total Enrolled	3	4	6	0	5	0		
Middle Eastern									
	Success	0%	0%	0%	0%	0%	0%		
	Non-Success	0%	0%	0%	0%	0%	0%		
	Withdrawal	0%	0%	0%	0%	0%	0%		
	Total Percent	0%	0%	0%	0%	0%	0%		
	Total Enrolled	0	0	0	0	0	0		
Native American									
	Success	100%	0%	100%	0%	100%	0%		
	Non-Success	0%	0%	0%	0%	0%	0%		
	Withdrawal	0%	0%	0%	0%	0%	0%		

	Total Percent	100%	0%	100%	0%	100%	0%
	Total Enrolled	1	0	1	0	1	0
Pacific Is	slander						
	Success	100%	100%	0%	0%	0%	0%
	Non-Success	0%	0%	0%	0%	0%	0%
	Withdrawal	0%	0%	0%	0%	100%	0%
	Total Percent	100%	100%	0%	0%	100%	0%
	Total Enrolled	1	3	0	0	1	0
White							
	Success	81%	92%	86%	0%	56%	0%
	Non-Success	0%	0%	0%	0%	0%	0%
	Withdrawal	19%	8%	14%	0%	44%	0%
	Total Percent	100%	100%	100%	0%	100%	0%
	Total Enrolled	16	12	14	0	18	0