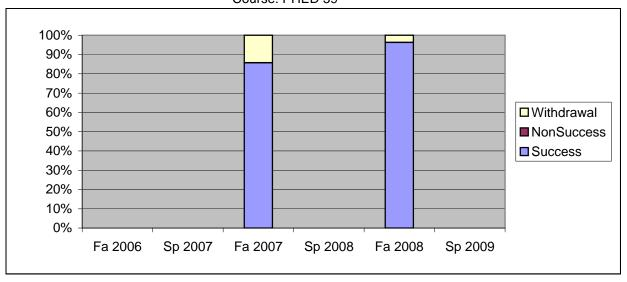
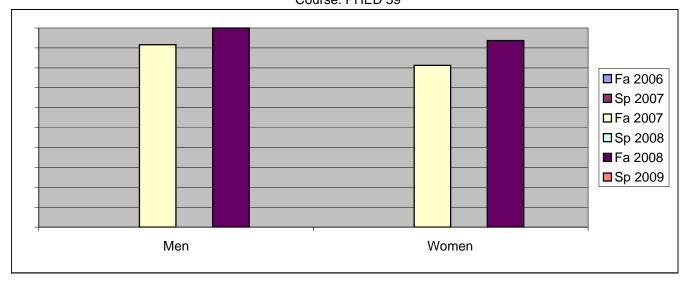
Chabot Success, Non-Success, and Withdrawal Rates By Semester Course: PHED 59



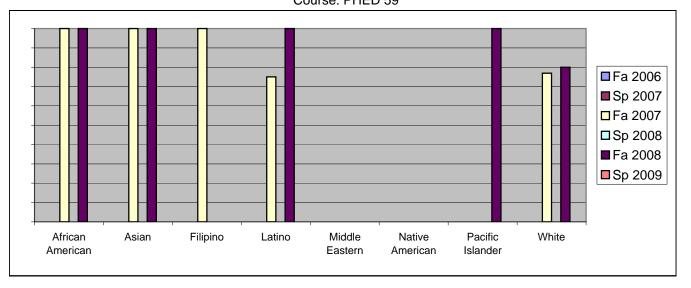
	Fa 2006	Sp 2007	Fa 2007	Sp 2008	Fa 2008	Sp 2009
Success	0%	0%	86%	0%	96%	0%
Non-Success	0%	0%	0%	0%	0%	0%
Withdrawal	0%	0%	14%	0%	4%	0%
Total Percent	0%	0%	100%	0%	100%	0%
Total Enrolled	0	0	28	0	27	0

Chabot Success Rates By Gender and Semester Course: PHED 59



	Fa 2006	Sp 2007	Fa 2007	Sp 2008	Fa 2008	Sp 2009
Men		•		·		•
Success	0%	0%	92%	0%	100%	0%
Non-Success	0%	0%	0%	0%	0%	0%
Withdrawal	0%	0%	8%	0%	0%	0%
Total Percent	0%	0%	100%	0%	100%	0%
Total Enrolled	0	0	12	0	11	0
Women						
Success	0%	0%	81%	0%	94%	0%
Non-Success	0%	0%	0%	0%	0%	0%
Withdrawal	0%	0%	19%	0%	6%	0%
Total Percent	0%	0%	100%	0%	100%	0%
Total Enrolled	0	0	16	0	16	0

Chabot Success Rates By Ethnicity and Semester Course: PHED 59



		Fa 2006	Sp 2007	Fa 2007	Sp 2008	Fa 2008	Sp 2009
African A	American						
	Success	0%	0%	100%	0%	100%	0%
	Non-Success	0%	0%	0%	0%	0%	0%
	Withdrawal	0%	0%		0%		
	Total Percent	0%	0%	100%	0%	100%	0%
	Total Enrolled	0	0	6	0	9	0
Asian							
	Success	0%	0%		0%		
	Non-Success	0%	0%		0%		
	Withdrawal	0%	0%	0%	0%		
	Total Percent	0%	0%		0%		
	Total Enrolled	0	0	2	0	2	0
Filipino							
	Success	0%	0%		0%		
	Non-Success	0%	0%		0%		
	Withdrawal	0%	0%		0%		
	Total Percent	0%	0%	100%	0%	0%	0%
	Total Enrolled	0	0	1	0	0	0
Latino							
	Success	0%	0%		0%		
	Non-Success	0%	0%		0%		
	Withdrawal	0%	0%	25%	0%		
	Total Percent	0%	0%		0%		
	Total Enrolled	0	0	4	0	7	0
Middle E							
	Success	0%	0%		0%		
	Non-Success	0%	0%		0%		
	Withdrawal	0%	0%		0%		
	Total Percent	0%	0%	0%	0%	0%	0%
	Total Enrolled	0	0	0	0	0	0
Native A							
	Success	0%	0%		0%		
	Non-Success	0%	0%		0%		
	Withdrawal	0%	0%	0%	0%	0%	0%

	Total Percent	0%	0%	0%	0%	0%	0%
	Total Enrolled	0	0	0	0	0	0
Pacific Is	slander						
	Success	0%	0%	0%	0%	100%	0%
	Non-Success	0%	0%	0%	0%	0%	0%
	Withdrawal	0%	0%	0%	0%	0%	0%
	Total Percent	0%	0%	0%	0%	100%	0%
	Total Enrolled	0	0	0	0	3	0
White	Total Enrolled	0	0	0	0	3	0
White	Total Enrolled Success	<b>0</b> 0%	<b>0</b> 0%	<b>0</b> 77%	<b>0</b> 0%	<b>3</b> 80%	<b>0</b>
White	_		_	-	-	-	-
White	Success	0%	0%	77%	0%	80%	0%
White	Success Non-Success	0% 0%	0% 0%	77% 0%	0% 0%	80% 0%	0% 0%