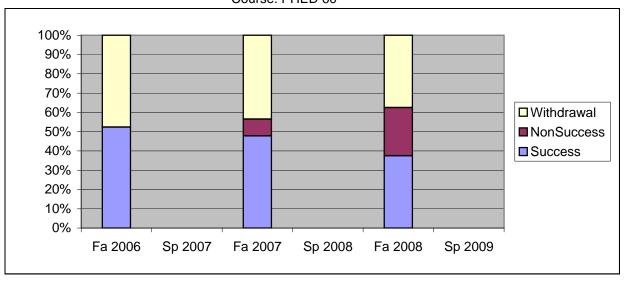
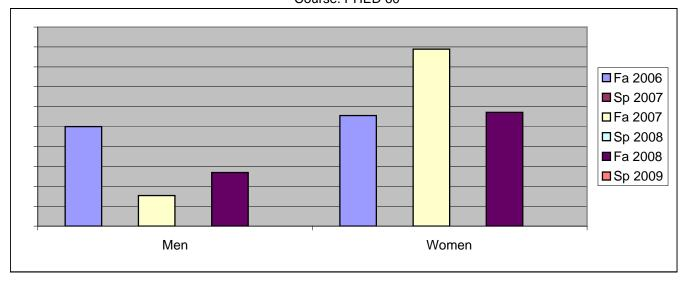
Chabot Success, Non-Success, and Withdrawal Rates By Semester Course: PHED 60



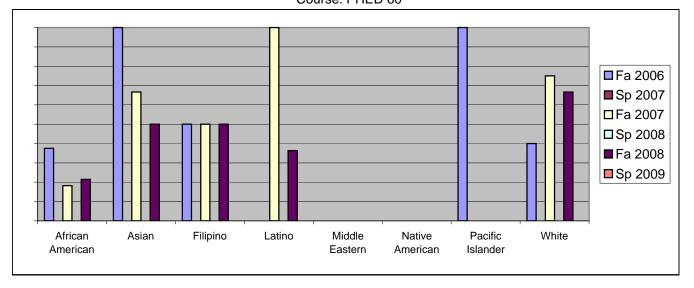
	Fa 2006	Sp 2007	Fa 2007	Sp 2008	Fa 2008	Sp 2009
Success	52%	0%	48%	0%	38%	0%
Non-Success	0%	0%	9%	0%	25%	0%
Withdrawal	48%	0%	43%	0%	38%	0%
Total Percent	100%	0%	100%	0%	100%	0%
Total Enrolled	21	0	23	0	40	0

Chabot Success Rates By Gender and Semester Course: PHED 60



	Fa 2006	Sp 2007	Fa 2007	Sp 2008	Fa 2008	Sp 2009
Men		•		·		•
Success	50%	0%	15%	0%	27%	0%
Non-Success	0%	0%	15%	0%	31%	0%
Withdrawal	50%	0%	69%	0%	42%	0%
Total Percent	100%	0%	100%	0%	100%	0%
Total Enrolled	12	0	13	0	26	0
Women						
Success	56%	0%	89%	0%	57%	0%
Non-Success	0%	0%	0%	0%	14%	0%
Withdrawal	44%	0%	11%	0%	29%	0%
Total Percent	100%	0%	100%	0%	100%	0%
Total Enrolled	9	0	9	0	14	0

Chabot Success Rates By Ethnicity and Semester Course: PHED 60



		Fa 2006	Sp 2007	Fa 2007	Sp 2008	Fa 2008	Sp 2009
African A							
	Success	38%			0%		
	Non-Success	0%	0%		0%		
	Withdrawal	63%			0%		
	Total Percent	100%					
	Total Enrolled	8	0	11	0	14	0
Asian							
	Success	100%			0%		
	Non-Success	0%			0%		
	Withdrawal	0%	0%		0%		
	Total Percent	100%					
	Total Enrolled	2	0	3	0	2	0
Filipino							
	Success	50%			0%		
	Non-Success	0%	0%	0%	0%	0%	0%
	Withdrawal	50%	0%	50%	0%	50%	0%
	Total Percent	100%	0%	100%	0%	100%	0%
	Total Enrolled	2	0	2	0	2	0
Latino							
	Success	0%	0%	100%	0%	36%	0%
	Non-Success	0%	0%	0%	0%	27%	0%
	Withdrawal	100%	0%	0%	0%	36%	0%
	Total Percent	100%	0%	100%	0%	100%	0%
	Total Enrolled	1	0	3	0	11	0
Middle Ea	astern						
	Success	0%	0%	0%	0%	0%	0%
	Non-Success	0%	0%	0%	0%	0%	0%
	Withdrawal	0%	0%	0%	0%	0%	0%
	Total Percent	0%	0%	0%	0%	0%	0%
	Total Enrolled	0	0	0	0	0	0
Native Ar	merican						
	Success	0%	0%	0%	0%	0%	0%
	Non-Success	0%	0%	0%	0%	0%	0%
	Withdrawal	0%	0%	0%	0%	0%	0%

	Total Percent	0%	0%	0%	0%	0%	0%	
	Total Enrolled	0	0	0	0	0	0	
Pacific Is	slander							
	Success	100%	0%	0%	0%	0%	0%	
	Non-Success	0%	0%	0%	0%	100%	0%	
	Withdrawal	0%	0%	0%	0%	0%	0%	
	Total Percent	100%	0%	0%	0%	100%	0%	
	Total Enrolled	2	0	0	0	1	0	
White	Total Enrolled	2	0	0	0	1	0	
White	Total Enrolled Success	2 40%	0	0 75%	0	1 67%	0	
White		_	-	-	-		-	
White	Success	40%	0%	75%	0%	67%	0%	
White	Success Non-Success	40% 0%	0% 0%	75% 25%	0% 0%	67% 17%	0% 0%	