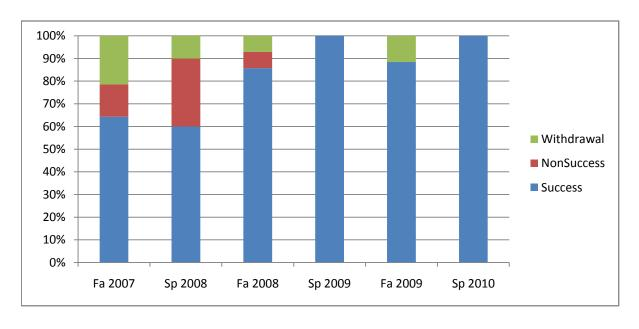
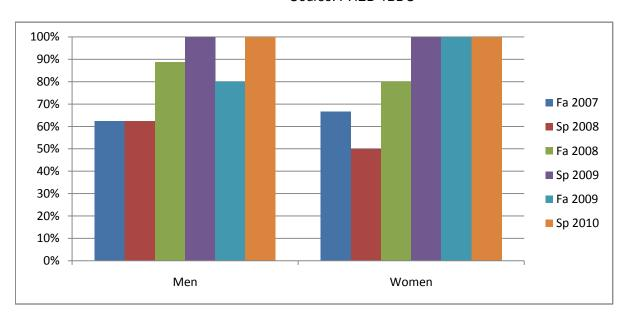
Chabot Success, Non-Success, and Withdrawal Rates By Semester Course: PHED 1BDC



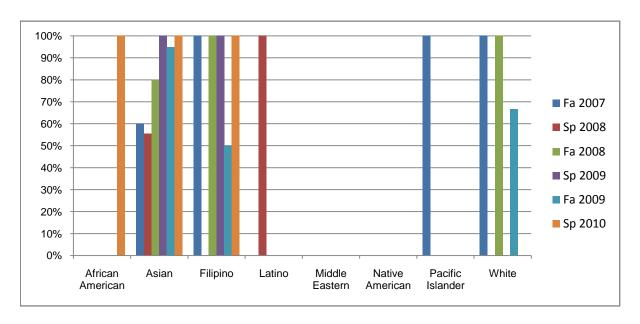
	Fa 2007	Sp 2008	Fa 2008	Sp 2009	Fa 2009	Sp 2010
Success	64%	60%	86%	100%	88%	100%
Non-Success	14%	30%	7%	0%	0%	0%
Withdrawal	21%	10%	7%	0%	12%	0%
Total Percent	100%	100%	100%	100%	100%	100%
Total Enrolled	14	10	14	14	26	22

Chabot Success Rates By Gender and Semester Course: PHED 1BDC



	Fa 2007	Sp 2008	Fa 2008	Sp 2009	Fa 2009	Sp 2010
Men						
Success	63%	63%	89%	100%	80%	100%
Non-Success	13%	25%	0%	0%	0%	0%
Withdrawal	25%	13%	11%	0%	20%	0%
Total Percent	100%	100%	100%	100%	100%	100%
Total Enrolled	8	8	9	7	15	11
Women						
Success	67%	50%	80%	100%	100%	100%
Non-Success	17%	50%	20%	0%	0%	0%
Withdrawal	17%	0%	0%	0%	0%	0%
Total Percent	100%	100%	100%	100%	100%	100%
Total Enrolled	6	2	5	7	8	11

Chabot Success Rates By Ethnicity and Semester Course: PHED 1BDC



		Fa 2007	Sp 2008	Fa 2008	Sp 2009	Fa 2009	Sp 2010
African A	merican						
	Success	0%	0%	0%	0%	0%	100%
	Non-Success	0%	0%	0%	0%	0%	0%
	Withdrawal	0%	0%	0%	0%	0%	0%
	Total Percent	0%	0%	0%	0%	0%	100%
	Total Enrolled	0	0	0	0	0	2
Asian							
	Success	60%	56%	80%	100%	95%	100%
	Non-Success	20%	33%	10%	0%	0%	0%
	Withdrawal	20%	11%	10%	0%	5%	0%
	Total Percent	100%	100%	100%	100%	100%	100%
	Total Enrolled	10	9	10	11	19	14
Filipino							
-	Success	100%	0%	100%	100%	50%	100%
	Non-Success	0%	0%	0%	0%	0%	0%
	Withdrawal	0%	0%	0%	0%	50%	0%
	Total Percent	100%	0%	100%	100%	100%	100%
	Total Enrolled	1	0	1	2	2	4
Latino							
	Success	0%	100%	0%	0%	0%	0%
	Non-Success	0%	0%	0%	0%	0%	0%
	Withdrawal	0%	0%	0%	0%	0%	0%
	Total Percent	0%	100%	0%	0%	0%	0%
	Total Enrolled	0	1	0	0	0	0
Middle Ea	astern						
	Success	0%	0%	0%	0%	0%	0%
	Non-Success	0%	0%	0%	0%	0%	0%
	Withdrawal	0%	0%	0%	0%	0%	0%

	Total Percent	0%	0%	0%	0%	0%	0%
	Total Enrolled	0	0	0	0	0	0
Native A	merican						
	Success	0%	0%	0%	0%	0%	0%
	Non-Success	0%	0%	0%	0%	0%	0%
	Withdrawal	0%	0%	0%	0%	0%	0%
	Total Percent	0%	0%	0%	0%	0%	0%
	Total Enrolled	0	0	0	0	0	0
Pacific Is	slander						
	Success	100%	0%	0%	0%	0%	0%
	Non-Success	0%	0%	0%	0%	0%	0%
	Withdrawal	0%	0%	0%	0%	0%	0%
	Total Percent	100%	0%	0%	0%	0%	0%
	Total Enrolled	1	0	0	0	0	0
White							
	Success	100%	0%	100%	0%	67%	0%
	Non-Success	0%	0%	0%	0%	0%	0%
	Withdrawal	0%	0%	0%	0%	33%	0%
	Total Percent	100%	0%	100%	0%	100%	0%
	Total Enrolled	1	0	2	0	3	0