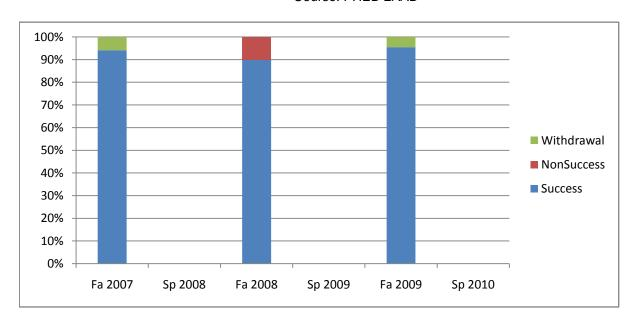
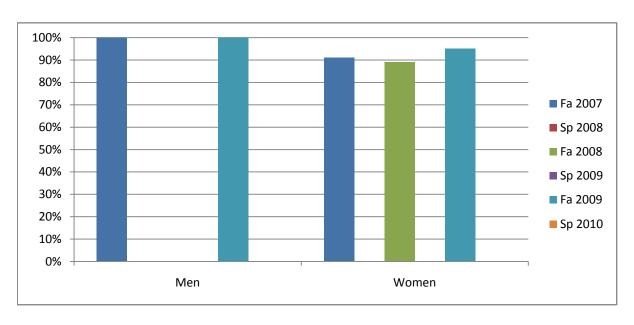
Chabot Success, Non-Success, and Withdrawal Rates By Semester Course: PHED 2AAD



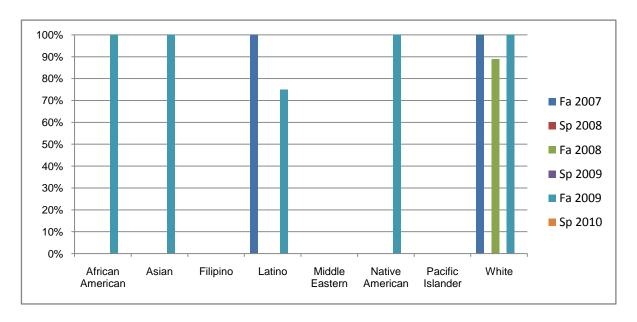
|                | Fa 2007 | Sp 2008 | Fa 2008 | Sp 2009 | Fa 2009 | Sp 2010 |
|----------------|---------|---------|---------|---------|---------|---------|
| Success        | 94%     | 0%      | 90%     | 0%      | 95%     | 0%      |
| Non-Success    | 0%      | 0%      | 10%     | 0%      | 0%      | 0%      |
| Withdrawal     | 6%      | 0%      | 0%      | 0%      | 5%      | 0%      |
| Total Percent  | 100%    | 0%      | 100%    | 0%      | 100%    | 0%      |
| Total Enrolled | 17      | 0       | 10      | 0       | 22      | 0       |

Chabot Success Rates By Gender and Semester Course: PHED 2AAD



|                | Fa 2007 | Sp 2008 | Fa 2008 | Sp 2009 | Fa 2009 | Sp 2010 |
|----------------|---------|---------|---------|---------|---------|---------|
| Men            |         | -       |         | -       |         |         |
| Success        | 100%    | 0%      | 0%      | 0%      | 100%    | 0%      |
| Non-Success    | 0%      | 0%      | 0%      | 0%      | 0%      | 0%      |
| Withdrawal     | 0%      | 0%      | 0%      | 0%      | 0%      | 0%      |
| Total Percent  | 100%    | 0%      | 0%      | 0%      | 100%    | 0%      |
| Total Enrolled | 5       | 0       | 0       | 0       | 2       | 0       |
| Women          |         |         |         |         |         |         |
| Success        | 91%     | 0%      | 89%     | 0%      | 95%     | 0%      |
| Non-Success    | 0%      | 0%      | 11%     | 0%      | 0%      | 0%      |
| Withdrawal     | 9%      | 0%      | 0%      | 0%      | 5%      | 0%      |
| Total Percent  | 100%    | 0%      | 100%    | 0%      | 100%    | 0%      |
| Total Enrolled | 11      | 0       | 9       | 0       | 20      | 0       |

Chabot Success Rates By Ethnicity and Semester Course: PHED 2AAD



|           |                | Fa 2007 | Sp 2008 | Fa 2008 | Sp 2009 | Fa 2009 | Sp 2010 |
|-----------|----------------|---------|---------|---------|---------|---------|---------|
| African A | American       |         | •       |         |         |         |         |
|           | Success        | 0%      | 0%      | 0%      | 0%      | 100%    | 0%      |
|           | Non-Success    | 0%      | 0%      | 0%      | 0%      | 0%      | 0%      |
|           | Withdrawal     | 0%      | 0%      | 0%      | 0%      | 0%      | 0%      |
|           | Total Percent  | 0%      | 0%      | 0%      | 0%      | 100%    | 0%      |
|           | Total Enrolled | 0       | 0       | 0       | 0       | 3       | 0       |
| Asian     |                |         |         |         |         |         |         |
|           | Success        | 0%      | 0%      | 0%      | 0%      | 100%    | 0%      |
|           | Non-Success    | 0%      | 0%      | 0%      | 0%      | 0%      | 0%      |
|           | Withdrawal     | 0%      | 0%      | 0%      | 0%      | 0%      | 0%      |
|           | Total Percent  | 0%      | 0%      | 0%      | 0%      | 100%    | 0%      |
|           | Total Enrolled | 0       | 0       | 0       | 0       | 2       | 0       |
| Filipino  |                |         |         |         |         |         |         |
|           | Success        | 0%      | 0%      | 0%      | 0%      | 0%      | 0%      |
|           | Non-Success    | 0%      | 0%      | 0%      | 0%      | 0%      | 0%      |
|           | Withdrawal     | 0%      | 0%      | 0%      | 0%      | 0%      | 0%      |
|           | Total Percent  | 0%      | 0%      | 0%      | 0%      | 0%      | 0%      |
|           | Total Enrolled | 0       | 0       | 0       | 0       | 0       | 0       |
| Latino    |                |         |         |         |         |         |         |
|           | Success        | 100%    | 0%      | 0%      | 0%      | 75%     | 0%      |
|           | Non-Success    | 0%      | 0%      | 0%      | 0%      | 0%      | 0%      |
|           | Withdrawal     | 0%      | 0%      | 0%      | 0%      | 25%     | 0%      |
|           | Total Percent  | 100%    | 0%      | 0%      | 0%      | 100%    | 0%      |
|           | Total Enrolled | 1       | 0       | 0       | 0       | 4       | 0       |
| Middle E  | astern         |         |         |         |         |         |         |
|           | Success        | 0%      | 0%      | 0%      | 0%      | 0%      | 0%      |
|           | Non-Success    | 0%      | 0%      | 0%      | 0%      | 0%      | 0%      |
|           | Withdrawal     | 0%      | 0%      | 0%      | 0%      | 0%      | 0%      |
|           |                |         |         |         |         |         |         |

|           | Total Percent  | 0%   | 0% | 0%   | 0% | 0%   | 0% |
|-----------|----------------|------|----|------|----|------|----|
|           | Total Enrolled | 0    | 0  | 0    | 0  | 0    | 0  |
| Native A  | merican        |      |    |      |    |      |    |
|           | Success        | 0%   | 0% | 0%   | 0% | 100% | 0% |
|           | Non-Success    | 0%   | 0% | 0%   | 0% | 0%   | 0% |
|           | Withdrawal     | 100% | 0% | 0%   | 0% | 0%   | 0% |
|           | Total Percent  | 100% | 0% | 0%   | 0% | 100% | 0% |
|           | Total Enrolled | 1    | 0  | 0    | 0  | 1    | 0  |
| Pacific I | slander        |      |    |      |    |      |    |
|           | Success        | 0%   | 0% | 0%   | 0% | 0%   | 0% |
|           | Non-Success    | 0%   | 0% | 0%   | 0% | 0%   | 0% |
|           | Withdrawal     | 0%   | 0% | 0%   | 0% | 0%   | 0% |
|           | Total Percent  | 0%   | 0% | 0%   | 0% | 0%   | 0% |
|           | Total Enrolled | 0    | 0  | 0    | 0  | 0    | 0  |
| White     |                |      |    |      |    |      |    |
|           | Success        | 100% | 0% | 89%  | 0% | 100% | 0% |
|           | Non-Success    | 0%   | 0% | 11%  | 0% | 0%   | 0% |
|           | Withdrawal     | 0%   | 0% | 0%   | 0% | 0%   | 0% |
|           | Total Percent  | 100% | 0% | 100% | 0% | 100% | 0% |
|           | Total Enrolled | 15   | 0  | 9    | 0  | 11   | 0  |