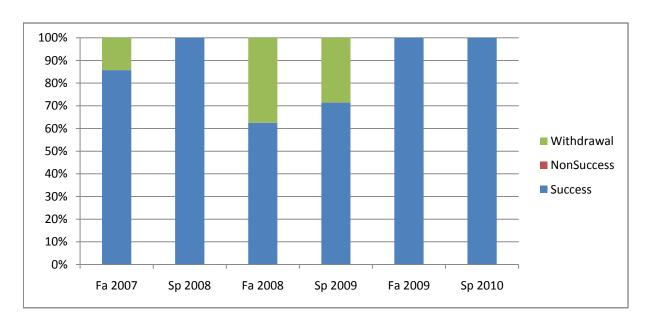
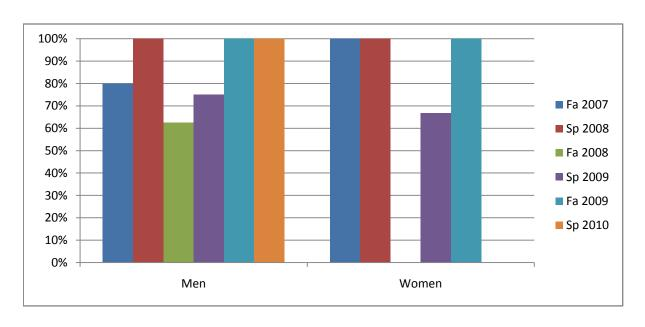
Chabot Success, Non-Success, and Withdrawal Rates By Semester Course: PHED 2ARI



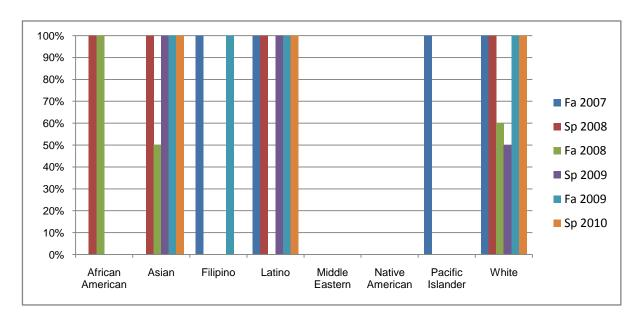
	Fa 2007	Sp 2008	Fa 2008	Sp 2009	Fa 2009	Sp 2010
Success	86%	100%	63%	71%	100%	100%
Non-Success	0%	0%	0%	0%	0%	0%
Withdrawal	14%	0%	38%	29%	0%	0%
Total Percent	100%	100%	100%	100%	100%	100%
Total Enrolled	7	8	8	7	6	7

Chabot Success Rates By Gender and Semester Course: PHED 2ARI



	Fa 2007	Sp 2008	Fa 2008	Sp 2009	Fa 2009	Sp 2010
Men						
Success	80%	100%	63%	75%	100%	100%
Non-Success	0%	0%	0%	0%	0%	0%
Withdrawal	20%	0%	38%	25%	0%	0%
Total Percent	100%	100%	100%	100%	100%	100%
Total Enrolled	5	6	8	4	3	7
Women						
Success	100%	100%	0%	67%	100%	0%
Non-Success	0%	0%	0%	0%	0%	0%
Withdrawal	0%	0%	0%	33%	0%	0%
Total Percent	100%	100%	0%	100%	100%	0%
Total Enrolled	2	2	0	3	2	0

Chabot Success Rates By Ethnicity and Semester Course: PHED 2ARI



		Fa 2007	Sp 2008	Fa 2008	Sp 2009	Fa 2009	Sp 2010
African A	American		•		·		
	Success	0%	100%	100%	0%	0%	0%
	Non-Success	0%	0%	0%	0%	0%	0%
	Withdrawal	0%	0%	0%	100%	0%	0%
	Total Percent	0%	100%	100%	100%	0%	0%
	Total Enrolled	0	2	1	1	0	0
Asian							
	Success	0%	100%	50%	100%	100%	100%
	Non-Success	0%	0%	0%	0%	0%	0%
	Withdrawal	100%	0%	50%	0%	0%	0%
	Total Percent	100%	100%	100%	100%	100%	100%
	Total Enrolled	1	2	2	1	1	1
Filipino							
	Success	100%	0%	0%	0%	100%	0%
	Non-Success	0%	0%	0%	0%	0%	0%
	Withdrawal	0%	0%	0%	0%	0%	0%
	Total Percent	100%	0%	0%	0%	100%	0%
	Total Enrolled	1	0	0	0	1	0
Latino							
	Success	100%	100%	0%	100%	100%	100%
	Non-Success	0%	0%	0%	0%	0%	0%
	Withdrawal	0%	0%	0%	0%	0%	0%
	Total Percent	100%	100%	0%	100%	100%	100%
	Total Enrolled	1	1	0	2	1	1
Middle E	astern						
	Success	0%	0%	0%	0%	0%	0%
	Non-Success	0%	0%	0%	0%	0%	0%
	Withdrawal	0%	0%	0%	0%	0%	0%

	Total Percent	0%	0%	0%	0%	0%	0%
	Total Enrolled	0	0	0	0	0	0
Native A	merican						
	Success	0%	0%	0%	0%	0%	0%
	Non-Success	0%	0%	0%	0%	0%	0%
	Withdrawal	0%	0%	0%	0%	0%	0%
	Total Percent	0%	0%	0%	0%	0%	0%
	Total Enrolled	0	0	0	0	0	0
Pacific Is	slander						
	Success	100%	0%	0%	0%	0%	0%
	Non-Success	0%	0%	0%	0%	0%	0%
	Withdrawal	0%	0%	0%	0%	0%	0%
	Total Percent	100%	0%	0%	0%	0%	0%
	Total Enrolled	1	0	0	0	0	0
White							
	Success	100%	100%	60%	50%	100%	100%
	Non-Success	0%	0%	0%	0%	0%	0%
	Withdrawal	0%	0%	40%	50%	0%	0%
	Total Percent	100%	100%	100%	100%	100%	100%
	Total Enrolled	3	1	5	2	2	3