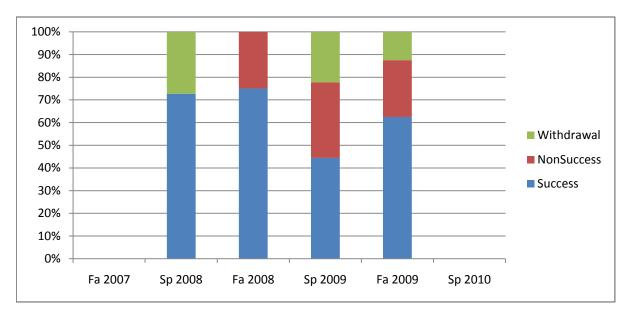
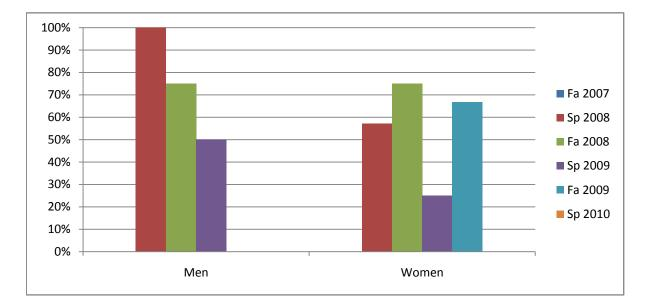
College_Totals_Course



Chabot Success, Non-Success, and Withdrawal Rates By Semester Course: PHED 2BAI

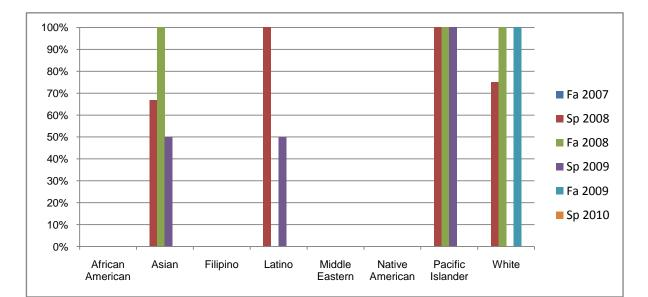
	Fa 2007	Sp 2008	Fa 2008	Sp 2009	Fa 2009	Sp 2010
Success	0%	73%	75%	44%	63%	0%
Non-Success	0%	0%	25%	33%	25%	0%
Withdrawal	0%	27%	0%	22%	13%	0%
Total Percent	0%	100%	100%	100%	100%	0%
Total Enrolled	0	11	8	9	8	0

Gender_Totals_Course



Chabot Success Rates By Gender and Semester Course: PHED 2BAI

	Fa 2007	Sp 2008	Fa 2008	Sp 2009	Fa 2009	Sp 2010
Men						
Success	0%	100%	75%	50%	0%	0%
Non-Success	0%	0%	25%	50%	100%	0%
Withdrawal	0%	0%	0%	0%	0%	0%
Total Percent	0%	100%	100%	100%	100%	0%
Total Enrolled	0	4	4	4	1	0
Women						
Success	0%	57%	75%	25%	67%	0%
Non-Success	0%	0%	25%	25%	17%	0%
Withdrawal	0%	43%	0%	50%	17%	0%
Total Percent	0%	100%	100%	100%	100%	0%
Total Enrolled	0	7	4	4	6	0



Chabot Success Rates By Ethnicity and Semester Course: PHED 2BAI

	Fa 2007	Sp 2008	Fa 2008	Sp 2009	Fa 2009	Sp 2010
African American						
Success	0%	0%	0%	0%	0%	0%
Non-Success	0%	0%	0%	0%	0%	0%
Withdrawal	0%	100%	0%	0%	0%	0%
Total Percent	0%	100%	0%	0%	0%	0%
Total Enrolled	0	1	0	0	0	0
Asian						
Success	0%	67%	100%	50%	0%	0%
Non-Success	0%	0%	0%	0%	0%	0%
Withdrawal	0%	33%	0%	50%	0%	0%
Total Percent	0%	100%	100%	100%	0%	0%
Total Enrolled	0	3	1	2	0	0
Filipino						
Success	0%	0%	0%	0%	0%	0%
Non-Success	0%	0%	0%	100%	100%	0%
Withdrawal	0%	0%	0%	0%	0%	0%
Total Percent	0%	0%	0%	100%	100%	0%
Total Enrolled	0	0	0	1	1	0
Latino						
Success	0%	100%	0%	50%	0%	0%
Non-Success	0%	0%	100%	50%	50%	0%
Withdrawal	0%	0%	0%	0%	50%	0%
Total Percent	0%	100%	100%	100%	100%	0%
Total Enrolled	0	2	2	2	2	0
Middle Eastern						
Success	0%	0%	0%	0%	0%	0%
Non-Success	0%	0%	0%	0%	0%	0%
Withdrawal	0%	0%	0%	0%	0%	0%

	Total Percent	0%	0%	0%	0%	0%	0%
	Total Enrolled	0	0	0	0	0	0
Native A	merican						
	Success	0%	0%	0%	0%	0%	0%
	Non-Success	0%	0%	0%	0%	0%	0%
	Withdrawal	0%	0%	0%	0%	0%	0%
	Total Percent	0%	0%	0%	0%	0%	0%
	Total Enrolled	0	0	0	0	0	0
Pacific Is	slander						
	Success	0%	100%	100%	100%	0%	0%
	Non-Success	0%	0%	0%	0%	0%	0%
	Withdrawal	0%	0%	0%	0%	0%	0%
	Total Percent	0%	100%	100%	100%	0%	0%
	Total Enrolled	0	1	1	1	0	0
White							
	Success	0%	75%	100%	0%	100%	0%
	Non-Success	0%	0%	0%	0%	0%	0%
	Withdrawal	0%	25%	0%	100%	0%	0%
	Total Percent	0%	100%	100%	100%	100%	0%
	Total Enrolled	0	4	3	1	4	0