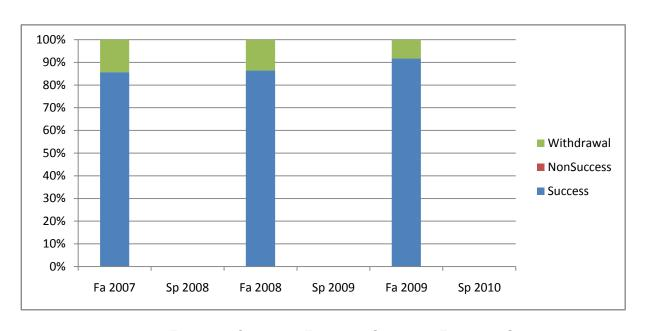
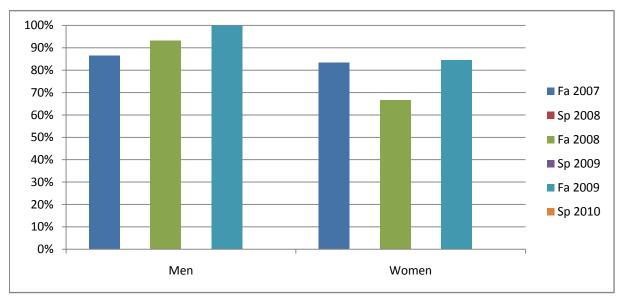
Chabot Success, Non-Success, and Withdrawal Rates By Semester Course: PHED 2BDI



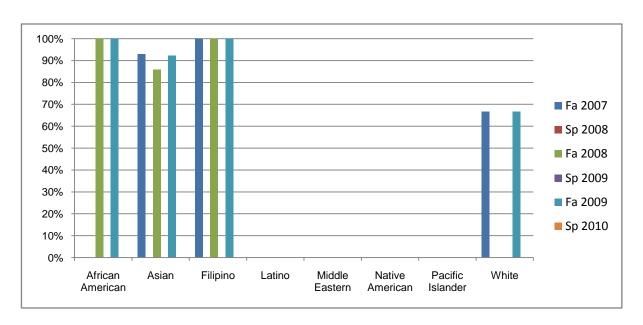
	Fa 2007	Sp 2008	Fa 2008	Sp 2009	Fa 2009	Sp 2010
Success	86%	0%	86%	0%	92%	0%
Non-Success	0%	0%	0%	0%	0%	0%
Withdrawal	14%	0%	14%	0%	8%	0%
Total Percent	100%	0%	100%	0%	100%	0%
Total Enrolled	21	0	22	0	24	0

Chabot Success Rates By Gender and Semester Course: PHED 2BDI



	Fa 2007	Sp 2008	Fa 2008	Sp 2009	Fa 2009	Sp 2010
Men						
Success	87%	0%	93%	0%	100%	0%
Non-Success	0%	0%	0%	0%	0%	0%
Withdrawal	13%	0%	7%	0%	0%	0%
Total Percent	100%	0%	100%	0%	100%	0%
Total Enrolled	15	0	15	0	10	0
Women						
Success	83%	0%	67%	0%	85%	0%
Non-Success	0%	0%	0%	0%	0%	0%
Withdrawal	17%	0%	33%	0%	15%	0%
Total Percent	100%	0%	100%	0%	100%	0%
Total Enrolled	6	0	6	0	13	0

Chabot Success Rates By Ethnicity and Semester Course: PHED 2BDI



		Fa 2007	Sp 2008	Fa 2008	Sp 2009	Fa 2009	Sp 2010
African American							
	Success	0%	0%	100%	0%	100%	0%
	Non-Success	0%	0%	0%	0%	0%	0%
	Withdrawal	0%	0%	0%	0%	0%	0%
	Total Percent	0%	0%	100%	0%	100%	0%
	Total Enrolled	0	0	1	0	1	0
Asian							
	Success	93%	0%	86%	0%	92%	0%
	Non-Success	0%	0%	0%	0%	0%	0%
	Withdrawal	7%	0%	14%	0%	8%	0%
	Total Percent	100%	0%	100%	0%	100%	0%
	Total Enrolled	14	0	14	0	13	0
Filipino							
	Success	100%	0%	100%	0%	100%	0%
	Non-Success	0%	0%	0%	0%	0%	0%
	Withdrawal	0%	0%	0%	0%	0%	0%
	Total Percent	100%	0%	100%	0%	100%	0%
	Total Enrolled	1	0	6	0	4	0
Latino							
	Success	0%	0%	0%	0%	0%	0%
	Non-Success	0%	0%	0%	0%	0%	0%
	Withdrawal	0%	0%	100%	0%	0%	0%
	Total Percent	0%	0%	100%	0%	0%	0%
	Total Enrolled	0	0	1	0	0	0
Middle Ea	astern						
	Success	0%	0%	0%	0%	0%	0%
	Non-Success	0%	0%	0%	0%	0%	0%
	Withdrawal	0%	0%	0%	0%	0%	0%

	Total Percent	0%	0%	0%	0%	0%	0%
	Total Enrolled	0	0	0	0	0	0
Native A	merican						
	Success	0%	0%	0%	0%	0%	0%
	Non-Success	0%	0%	0%	0%	0%	0%
	Withdrawal	0%	0%	0%	0%	0%	0%
	Total Percent	0%	0%	0%	0%	0%	0%
	Total Enrolled	0	0	0	0	0	0
Pacific Is	slander						
	Success	0%	0%	0%	0%	0%	0%
	Non-Success	0%	0%	0%	0%	0%	0%
	Withdrawal	0%	0%	0%	0%	0%	0%
	Total Percent	0%	0%	0%	0%	0%	0%
	Total Enrolled	0	0	0	0	0	0
White							
	Success	67%	0%	0%	0%	67%	0%
	Non-Success	0%	0%	0%	0%	0%	0%
	Withdrawal	33%	0%	0%	0%	33%	0%
	Total Percent	100%	0%	0%	0%	100%	0%
	Total Enrolled	3	0	0	0	3	0