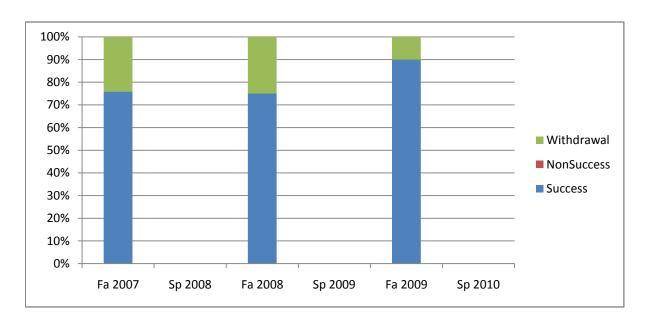
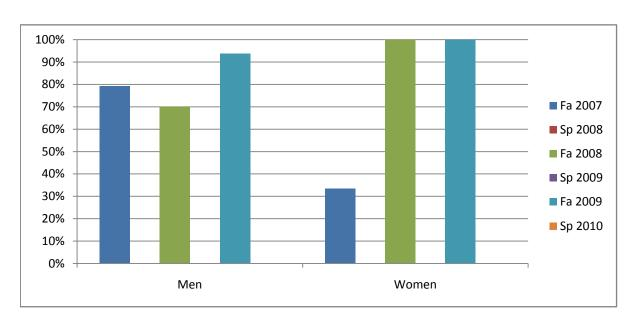
Chabot Success, Non-Success, and Withdrawal Rates By Semester Course: PHED 2BKB



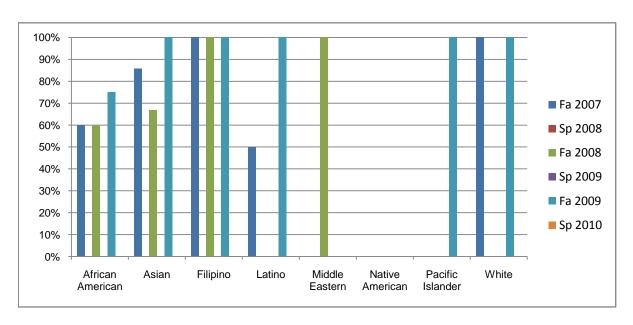
	Fa 2007	Sp 2008	Fa 2008	Sp 2009	Fa 2009	Sp 2010
Success	76%	0%	75%	0%	90%	0%
Non-Success	0%	0%	0%	0%	0%	0%
Withdrawal	24%	0%	25%	0%	10%	0%
Total Percent	100%	0%	100%	0%	100%	0%
Total Enrolled	29	0	12	0	20	0

Chabot Success Rates By Gender and Semester Course: PHED 2BKB



	Fa 2007	Sp 2008	Fa 2008	Sp 2009	Fa 2009	Sp 2010
Men		-		-		-
Success	79%	0%	70%	0%	94%	0%
Non-Success	0%	0%	0%	0%	0%	0%
Withdrawal	21%	0%	30%	0%	6%	0%
Total Percent	100%	0%	100%	0%	100%	0%
Total Enrolled	24	0	10	0	16	0
Women						
Success	33%	0%	100%	0%	100%	0%
Non-Success	0%	0%	0%	0%	0%	0%
Withdrawal	67%	0%	0%	0%	0%	0%
Total Percent	100%	0%	100%	0%	100%	0%
Total Enrolled	3	0	1	0	2	0

Chabot Success Rates By Ethnicity and Semester Course: PHED 2BKB



		Fa 2007	Sp 2008	Fa 2008	Sp 2009	Fa 2009	Sp 2010
African A	American		•		•		-
	Success	60%	0%	60%	0%	75%	0%
	Non-Success	0%	0%	0%	0%	0%	0%
	Withdrawal	40%	0%	40%	0%	25%	0%
	Total Percent	100%	0%	100%	0%	100%	0%
	Total Enrolled	10	0	5	0	8	0
Asian							
	Success	86%	0%	67%	0%	100%	0%
	Non-Success	0%	0%	0%	0%	0%	0%
	Withdrawal	14%	0%	33%	0%	0%	0%
	Total Percent	100%	0%	100%	0%	100%	0%
	Total Enrolled	7	0	3	0	3	0
Filipino							
	Success	100%	0%	100%	0%	100%	0%
	Non-Success	0%	0%	0%	0%	0%	0%
	Withdrawal	0%	0%	0%	0%	0%	0%
	Total Percent	100%	0%	100%	0%	100%	0%
	Total Enrolled	3	0	2	0	1	0
Latino							
	Success	50%	0%	0%	0%	100%	0%
	Non-Success	0%	0%	0%	0%	0%	0%
	Withdrawal	50%	0%	0%	0%	0%	0%
	Total Percent	100%	0%	0%	0%	100%	0%
	Total Enrolled	4	0	0	0	5	0
Middle E	astern						
	Success	0%	0%	100%	0%	0%	0%
	Non-Success	0%	0%	0%	0%	0%	0%
	Withdrawal	0%	0%	0%	0%	0%	0%

	Total Percent	0%	0%	100%	0%	0%	0%
	Total Enrolled	0	0	1	0	0	0
Native A	merican						
	Success	0%	0%	0%	0%	0%	0%
	Non-Success	0%	0%	0%	0%	0%	0%
	Withdrawal	0%	0%	0%	0%	0%	0%
	Total Percent	0%	0%	0%	0%	0%	0%
	Total Enrolled	0	0	0	0	0	0
Pacific Is	slander						
	Success	0%	0%	0%	0%	100%	0%
	Non-Success	0%	0%	0%	0%	0%	0%
	Withdrawal	0%	0%	0%	0%	0%	0%
	Total Percent	0%	0%	0%	0%	100%	0%
	Total Enrolled	0	0	0	0	1	0
White							
	Success	100%	0%	0%	0%	100%	0%
	Non-Success	0%	0%	0%	0%	0%	0%
	Withdrawal	0%	0%	0%	0%	0%	0%
	Total Percent	100%	0%	0%	0%	100%	0%
	Total Enrolled	3	0	0	0	2	0