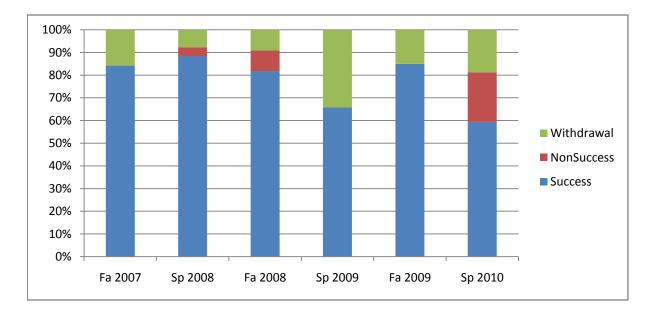
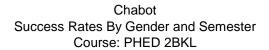
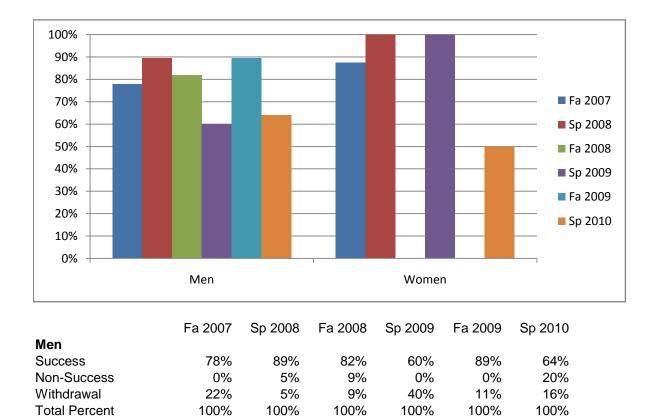
Chabot Success, Non-Success, and Withdrawal Rates By Semester Course: PHED 2BKL



	Fa 2007	Sp 2008	Fa 2008	Sp 2009	Fa 2009	Sp 2010
Success	84%	88%	82%	66%	85%	59%
Non-Success	0%	4%	9%	0%	0%	22%
Withdrawal	16%	8%	9%	34%	15%	19%
Total Percent	100%	100%	100%	100%	100%	100%
Total Enrolled	19	26	11	35	20	32

Gender_Totals_Course





19

100%

0%

0%

5

100%

9

88%

0%

13%

8

100%

11

0%

0%

0%

0%

0

30

100%

0%

0%

5

100%

19

0%

0%

0%

0%

0

25

50%

33%

17%

6

100%

Total Enrolled

Women

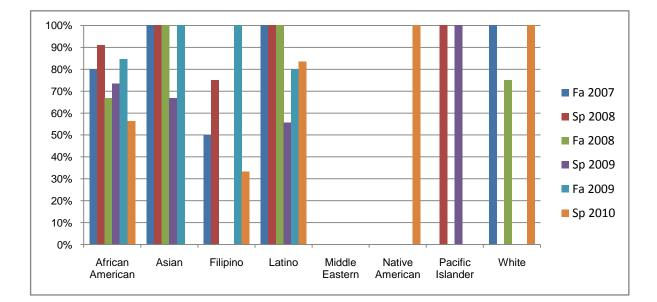
Success Non-Success

Withdrawal

Total Percent

Total Enrolled

Ethnicity_Totals_Course



Chabot Success Rates By Ethnicity and Semester Course: PHED 2BKL

		Fa 2007	Sp 2008	Fa 2008	Sp 2009	Fa 2009	Sp 2010
African American							
	Success	80%	91%	67%	73%	85%	56%
	Non-Success	0%	9%	33%	0%	0%	31%
	Withdrawal	20%	0%	0%	27%	15%	13%
	Total Percent	100%	100%	100%	100%	100%	100%
	Total Enrolled	10	11	3	15	13	16
Asian							
	Success	100%	100%	100%	67%	100%	0%
	Non-Success	0%	0%	0%	0%	0%	0%
	Withdrawal	0%	0%	0%	33%	0%	0%
	Total Percent	100%	100%	100%	100%	100%	0%
	Total Enrolled	1	2	2	6	1	0
Filipino							
	Success	50%	75%	0%	0%	100%	33%
	Non-Success	0%	0%	0%	0%	0%	0%
	Withdrawal	50%	25%	0%	0%	0%	67%
	Total Percent	100%	100%	0%	0%	100%	100%
	Total Enrolled	2	4	0	0	1	3
Latino							
	Success	100%	100%	100%	56%	80%	83%
	Non-Success	0%	0%	0%	0%	0%	17%
	Withdrawal	0%	0%	0%	44%	20%	0%
	Total Percent	100%	100%	100%	100%	100%	100%
	Total Enrolled	2	4	2	9	5	6
Middle E	astern						
	Success	0%	0%	0%	0%	0%	0%
	Non-Success	0%	0%	0%	0%	0%	0%
	Withdrawal	0%	0%	0%	0%	0%	0%

	Total Percent	0%	0%	0%	0%	0%	0%
	Total Enrolled	0	0	0	0	0	0
Native A	merican						
	Success	0%	0%	0%	0%	0%	100%
	Non-Success	0%	0%	0%	0%	0%	0%
	Withdrawal	0%	0%	0%	0%	0%	0%
	Total Percent	0%	0%	0%	0%	0%	100%
	Total Enrolled	0	0	0	0	0	1
Pacific Is	lander						
	Success	0%	100%	0%	100%	0%	0%
	Non-Success	0%	0%	0%	0%	0%	100%
	Withdrawal	0%	0%	0%	0%	0%	0%
	Total Percent	0%	100%	0%	100%	0%	100%
	Total Enrolled	0	2	0	2	0	1
White							
	Success	100%	0%	75%	0%	0%	100%
	Non-Success	0%	0%	0%	0%	0%	0%
	Withdrawal	0%	0%	25%	0%	0%	0%
	Total Percent	100%	0%	100%	0%	0%	100%
	Total Enrolled	1	0	4	0	0	1