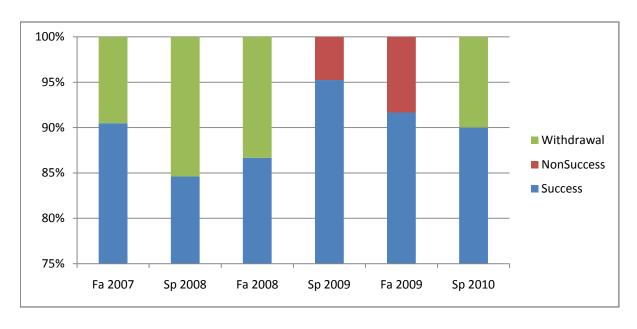
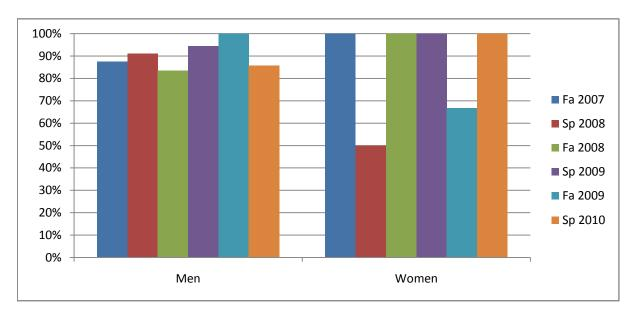
Chabot Success, Non-Success, and Withdrawal Rates By Semester Course: PHED 2BLL



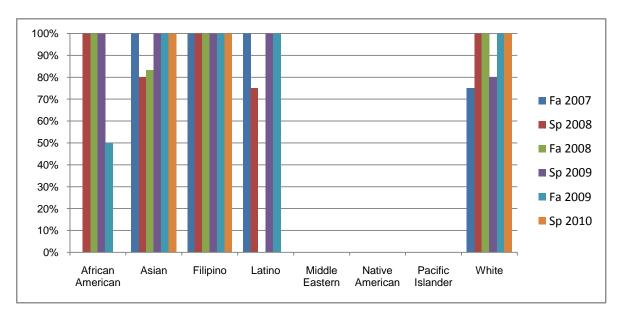
	Fa 2007	Sp 2008	Fa 2008	Sp 2009	Fa 2009	Sp 2010
Success	90%	85%	87%	95%	92%	90%
Non-Success	0%	0%	0%	5%	8%	0%
Withdrawal	10%	15%	13%	0%	0%	10%
Total Percent	100%	100%	100%	100%	100%	100%
Total Enrolled	21	13	15	21	12	10

Chabot Success Rates By Gender and Semester Course: PHED 2BLL



	Fa 2007	Sp 2008	Fa 2008	Sp 2009	Fa 2009	Sp 2010
Men				-		
Success	88%	91%	83%	94%	100%	86%
Non-Success	0%	0%	0%	6%	0%	0%
Withdrawal	13%	9%	17%	0%	0%	14%
Total Percent	100%	100%	100%	100%	100%	100%
Total Enrolled	16	11	12	18	9	7
Women						
Success	100%	50%	100%	100%	67%	100%
Non-Success	0%	0%	0%	0%	33%	0%
Withdrawal	0%	50%	0%	0%	0%	0%
Total Percent	100%	100%	100%	100%	100%	100%
Total Enrolled	5	2	3	3	3	3

Chabot Success Rates By Ethnicity and Semester Course: PHED 2BLL



		Fa 2007	Sp 2008	Fa 2008	Sp 2009	Fa 2009	Sp 2010
African American			•		·		
	Success	0%	100%	100%	100%	50%	0%
	Non-Success	0%	0%	0%	0%	50%	0%
	Withdrawal	0%	0%	0%	0%	0%	0%
	Total Percent	0%	100%	100%	100%	100%	0%
	Total Enrolled	0	1	1	2	2	0
Asian							
	Success	100%	80%	83%	100%	100%	100%
	Non-Success	0%	0%	0%	0%	0%	0%
	Withdrawal	0%	20%	17%	0%	0%	0%
	Total Percent	100%	100%	100%	100%	100%	100%
	Total Enrolled	8	5	6	7	1	3
Filipino							
	Success	100%	100%	100%	100%	100%	100%
	Non-Success	0%	0%	0%	0%	0%	0%
	Withdrawal	0%	0%	0%	0%	0%	0%
	Total Percent	100%	100%	100%	100%	100%	100%
	Total Enrolled	4	1	1	5	3	1
Latino							
	Success	100%	75%	0%	100%	100%	0%
	Non-Success	0%	0%	0%	0%	0%	0%
	Withdrawal	0%	25%	100%	0%	0%	100%
	Total Percent	100%	100%	100%	100%	100%	100%
	Total Enrolled	1	4	1	1	2	1
Middle E	astern						
	Success	0%	0%	0%	0%	0%	0%
	Non-Success	0%	0%	0%	0%	0%	0%
	Withdrawal	0%	0%	0%	0%	0%	0%

	Total Percent	0%	0%	0%	0%	0%	0%
	Total Enrolled	0	0	0	0	0	0
Native A	merican						
	Success	0%	0%	0%	0%	0%	0%
	Non-Success	0%	0%	0%	0%	0%	0%
	Withdrawal	0%	0%	0%	0%	0%	0%
	Total Percent	0%	0%	0%	0%	0%	0%
	Total Enrolled	0	0	0	0	0	0
Pacific Is	slander						
	Success	0%	0%	0%	0%	0%	0%
	Non-Success	0%	0%	0%	0%	0%	0%
	Withdrawal	0%	0%	0%	0%	0%	0%
	Total Percent	0%	0%	0%	0%	0%	0%
	Total Enrolled	0	0	0	0	0	0
White							
	Success	75%	100%	100%	80%	100%	100%
	Non-Success	0%	0%	0%	20%	0%	0%
	Withdrawal	25%	0%	0%	0%	0%	0%
	Total Percent	100%	100%	100%	100%	100%	100%
	Total Enrolled	8	2	5	5	4	3