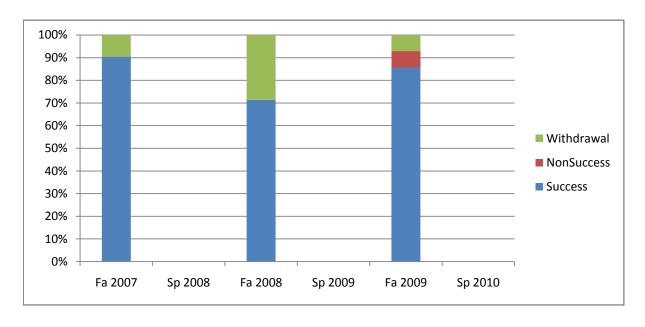
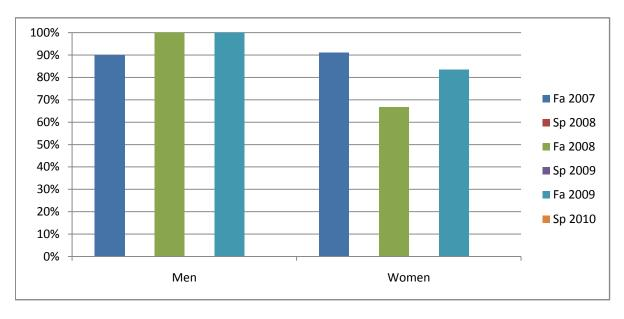
Chabot Success, Non-Success, and Withdrawal Rates By Semester Course: PHED 2BS



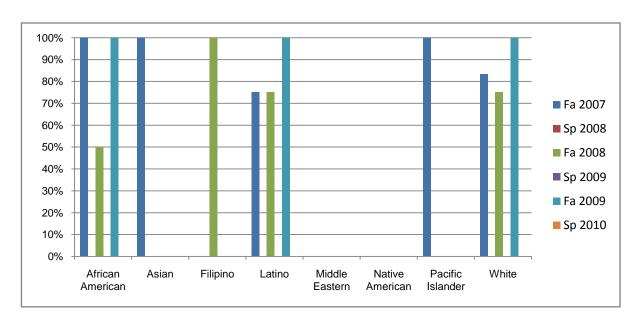
	Fa 2007	Sp 2008	Fa 2008	Sp 2009	Fa 2009	Sp 2010
Success	90%	0%	71%	0%	86%	0%
Non-Success	0%	0%	0%	0%	7%	0%
Withdrawal	10%	0%	29%	0%	7%	0%
Total Percent	100%	0%	100%	0%	100%	0%
Total Enrolled	21	0	14	0	14	0

Chabot Success Rates By Gender and Semester Course: PHED 2BS



	Fa 2007	Sp 2008	Fa 2008	Sp 2009	Fa 2009	Sp 2010
Men						
Success	90%	0%	100%	0%	100%	0%
Non-Success	0%	0%	0%	0%	0%	0%
Withdrawal	10%	0%	0%	0%	0%	0%
Total Percent	100%	0%	100%	0%	100%	0%
Total Enrolled	10	0	2	0	2	0
Women						
Success	91%	0%	67%	0%	83%	0%
Non-Success	0%	0%	0%	0%	8%	0%
Withdrawal	9%	0%	33%	0%	8%	0%
Total Percent	100%	0%	100%	0%	100%	0%
Total Enrolled	11	0	12	0	12	0

Chabot Success Rates By Ethnicity and Semester Course: PHED 2BS



	Fa 2007	Sp 2008	Fa 2008	Sp 2009	Fa 2009	Sp 2010
African American						
Success	100%	0%	50%	0%	100%	0%
Non-Success	0%	0%	0%	0%	0%	0%
Withdrawal	0%	0%	50%	0%	0%	0%
Total Percent	100%	0%	100%	0%	100%	0%
Total Enrolled	6	0	4	0	2	0
Asian						
Success	100%	0%	0%	0%	0%	0%
Non-Success	0%	0%	0%	0%	0%	0%
Withdrawal	0%	0%	0%	0%	0%	0%
Total Percent	100%	0%	0%	0%	0%	0%
Total Enrolled	3	0	0	0	0	0
Filipino						
Success	0%	0%	100%	0%	0%	0%
Non-Success	0%	0%	0%	0%	0%	0%
Withdrawal	0%	0%	0%	0%	0%	0%
Total Percent	0%	0%	100%	0%	0%	0%
Total Enrolled	0	0	2	0	0	0
Latino						
Success	75%	0%	75%	0%	100%	0%
Non-Success	0%	0%	0%	0%	0%	0%
Withdrawal	25%	0%	25%	0%	0%	0%
Total Percent	100%	0%	100%	0%	100%	0%
Total Enrolled	4	0	4	0	7	0
Middle Eastern						
Success	0%	0%	0%	0%	0%	0%
Non-Success	0%	0%	0%	0%	0%	0%
Withdrawal	0%	0%	0%	0%	0%	0%

	Total Dargant	00/	00/	00/	00/	00/	00/
	Total Percent	0%	0%	0%	0%	0%	0%
	Total Enrolled	0	0	0	0	0	0
Native A	American						
	Success	0%	0%	0%	0%	0%	0%
	Non-Success	0%	0%	0%	0%	0%	0%
	Withdrawal	0%	0%	0%	0%	0%	0%
	Total Percent	0%	0%	0%	0%	0%	0%
	Total Enrolled	0	0	0	0	0	0
Pacific I	slander						
	Success	100%	0%	0%	0%	0%	0%
	Non-Success	0%	0%	0%	0%	0%	0%
	Withdrawal	0%	0%	0%	0%	0%	0%
	Total Percent	100%	0%	0%	0%	0%	0%
	Total Enrolled	1	0	0	0	0	0
White							
	Success	83%	0%	75%	0%	100%	0%
	Non-Success	0%	0%	0%	0%	0%	0%
	Withdrawal	17%	0%	25%	0%	0%	0%
	Total Percent	100%	0%	100%	0%	100%	0%
	Total Enrolled	6	0	4	0	1	0