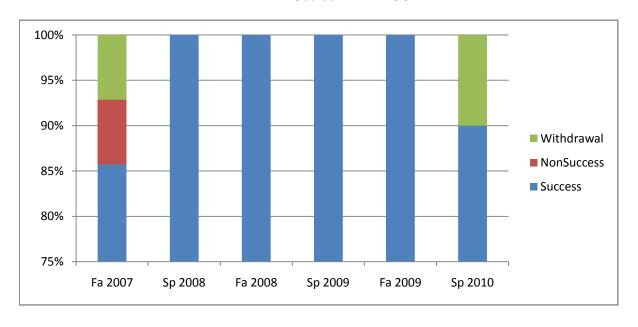
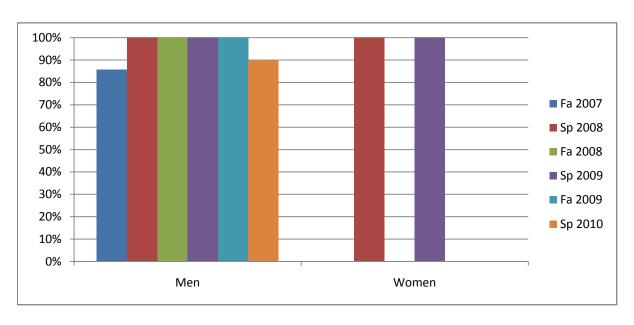
Chabot Success, Non-Success, and Withdrawal Rates By Semester Course: PHED 2GCA



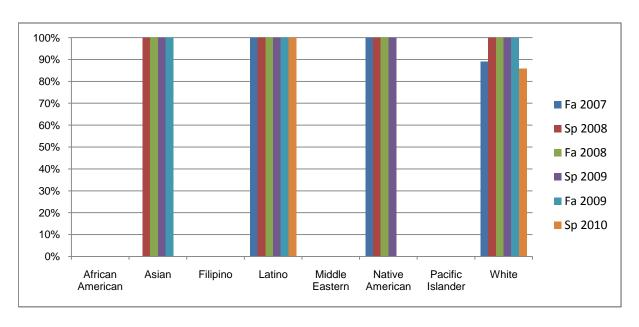
	Fa 2007	Sp 2008	Fa 2008	Sp 2009	Fa 2009	Sp 2010
Success	86%	100%	100%	100%	100%	90%
Non-Success	7%	0%	0%	0%	0%	0%
Withdrawal	7%	0%	0%	0%	0%	10%
Total Percent	100%	100%	100%	100%	100%	100%
Total Enrolled	14	21	10	20	12	10

Chabot Success Rates By Gender and Semester Course: PHED 2GCA



	Fa 2007	Sp 2008	Fa 2008	Sp 2009	Fa 2009	Sp 2010
Men		-		•		-
Success	86%	100%	100%	100%	100%	90%
Non-Success	7%	0%	0%	0%	0%	0%
Withdrawal	7%	0%	0%	0%	0%	10%
Total Percent	100%	100%	100%	100%	100%	100%
Total Enrolled	14	18	10	18	12	10
Women						
Success	0%	100%	0%	100%	0%	0%
Non-Success	0%	0%	0%	0%	0%	0%
Withdrawal	0%	0%	0%	0%	0%	0%
Total Percent	0%	100%	0%	100%	0%	0%
Total Enrolled	0	3	0	2	0	0

Chabot Success Rates By Ethnicity and Semester Course: PHED 2GCA



African American Success 0% 0% 0% 0% 0%	0% 0%
Success 00/ 00/ 00/ 00/ 00/	
Success 0/0 0/0 0/0 0/0 0/0	0%
Non-Success 100% 0% 0% 0% 0%	
Withdrawal 0% 0% 0% 0% 0%	0%
Total Percent 100% 0% 0% 0% 0%	0%
Total Enrolled 1 0 0 0 0	0
Asian	
Success 0% 100% 100% 100% 100%	0%
Non-Success 0% 0% 0% 0% 0%	0%
Withdrawal 0% 0% 0% 0%	0%
Total Percent 0% 100% 100% 100% 100%	0%
Total Enrolled 0 2 1 2 2	0
Filipino	
Success 0% 0% 0% 0% 0%	0%
Non-Success 0% 0% 0% 0% 0%	0%
Withdrawal 0% 0% 0% 0% 0%	0%
Total Percent 0% 0% 0% 0% 0%	0%
Total Enrolled 0 0 0 0 0	0
Latino	
Success 100% 100% 100% 100% 1	00%
Non-Success 0% 0% 0% 0% 0%	0%
Withdrawal 0% 0% 0% 0% 0%	0%
Total Percent 100% 100% 100% 100% 1	00%
Total Enrolled 1 1 1 1 2	3
Middle Eastern	
Success 0% 0% 0% 0% 0%	0%
Non-Success 0% 0% 0% 0% 0%	0%
Withdrawal 0% 0% 0% 0%	0%

	Total Percent	0%	0%	0%	0%	0%	0%
	Total Enrolled	0	0	0	0	0	0
Native A	merican						
	Success	100%	100%	100%	100%	0%	0%
	Non-Success	0%	0%	0%	0%	0%	0%
	Withdrawal	0%	0%	0%	0%	0%	0%
	Total Percent	100%	100%	100%	100%	0%	0%
	Total Enrolled	1	1	1	1	0	0
Pacific Is	slander						
	Success	0%	0%	0%	0%	0%	0%
	Non-Success	0%	0%	0%	0%	0%	0%
	Withdrawal	0%	0%	0%	0%	0%	0%
	Total Percent	0%	0%	0%	0%	0%	0%
	Total Enrolled	0	0	0	0	0	0
White							
	Success	89%	100%	100%	100%	100%	86%
	Non-Success	0%	0%	0%	0%	0%	0%
	Withdrawal	11%	0%	0%	0%	0%	14%
	Total Percent	100%	100%	100%	100%	100%	100%
	Total Enrolled	9	11	5	12	8	7