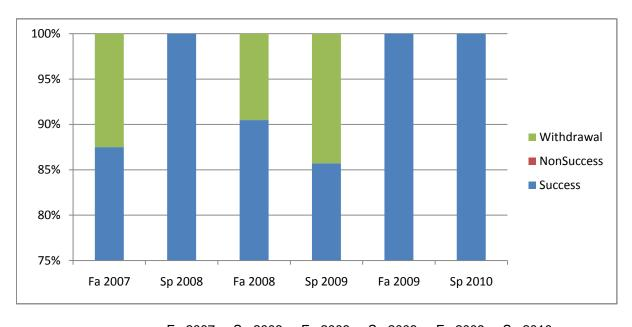
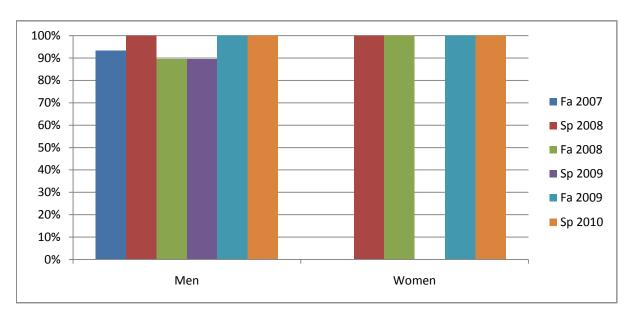
Chabot Success, Non-Success, and Withdrawal Rates By Semester Course: PHED 2JUA



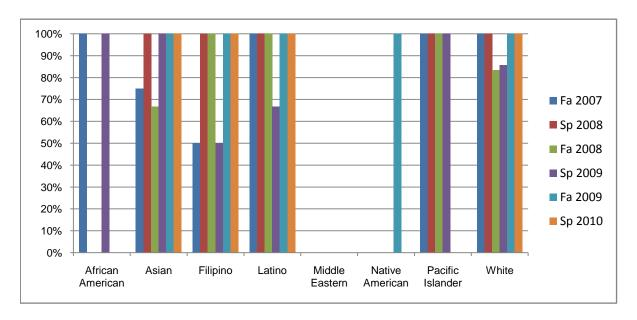
	Fa 2007	Sp 2008	Fa 2008	Sp 2009	Fa 2009	Sp 2010
Success	88%	100%	90%	86%	100%	100%
Non-Success	0%	0%	0%	0%	0%	0%
Withdrawal	13%	0%	10%	14%	0%	0%
Total Percent	100%	100%	100%	100%	100%	100%
Total Enrolled	16	23	21	21	14	13

Chabot Success Rates By Gender and Semester Course: PHED 2JUA



	Fa 2007	Sp 2008	Fa 2008	Sp 2009	Fa 2009	Sp 2010
Men				•		-
Success	93%	100%	89%	89%	100%	100%
Non-Success	0%	0%	0%	0%	0%	0%
Withdrawal	7%	0%	11%	11%	0%	0%
Total Percent	100%	100%	100%	100%	100%	100%
Total Enrolled	15	18	19	19	12	10
Women						
Success	0%	100%	100%	0%	100%	100%
Non-Success	0%	0%	0%	0%	0%	0%
Withdrawal	100%	0%	0%	100%	0%	0%
Total Percent	100%	100%	100%	100%	100%	100%
Total Enrolled	1	4	1	1	2	2

Chabot Success Rates By Ethnicity and Semester Course: PHED 2JUA



		Fa 2007	Sp 2008	Fa 2008	Sp 2009	Fa 2009	Sp 2010
African A	American		•				
	Success	100%	0%	0%	100%	0%	0%
	Non-Success	0%	0%	0%	0%	0%	0%
	Withdrawal	0%	0%	0%	0%	0%	0%
	Total Percent	100%	0%	0%	100%	0%	0%
	Total Enrolled	1	0	0	1	0	0
Asian							
	Success	75%	100%	67%	100%	100%	100%
	Non-Success	0%	0%	0%	0%	0%	0%
	Withdrawal	25%	0%	33%	0%	0%	0%
	Total Percent	100%	100%	100%	100%	100%	100%
	Total Enrolled	4	4	3	2	2	3
Filipino							
	Success	50%	100%	100%	50%	100%	100%
	Non-Success	0%	0%	0%	0%	0%	0%
	Withdrawal	50%	0%	0%	50%	0%	0%
	Total Percent	100%	100%	100%	100%	100%	100%
	Total Enrolled	2	2	3	2	2	5
Latino							
	Success	100%	100%	100%	67%	100%	100%
	Non-Success	0%	0%	0%	0%	0%	0%
	Withdrawal	0%	0%	0%	33%	0%	0%
	Total Percent	100%	100%	100%	100%	100%	100%
	Total Enrolled	3	6	3	3	4	1
Middle E	astern						
	Success	0%	0%	0%	0%	0%	0%
	Non-Success	0%	0%	0%	0%	0%	0%
	Withdrawal	0%	0%	0%	0%	0%	0%

	Total Percent	0%	0%	0%	0%	0%	0%
	Total Enrolled	0	0	0	0	0	0
Native A	merican						
	Success	0%	0%	0%	0%	100%	0%
	Non-Success	0%	0%	0%	0%	0%	0%
	Withdrawal	0%	0%	0%	0%	0%	0%
	Total Percent	0%	0%	0%	0%	100%	0%
	Total Enrolled	0	0	0	0	1	0
Pacific Is	slander						
	Success	100%	100%	100%	100%	0%	0%
	Non-Success	0%	0%	0%	0%	0%	0%
	Withdrawal	0%	0%	0%	0%	0%	0%
	Total Percent	100%	100%	100%	100%	0%	0%
	Total Enrolled	1	2	3	2	0	0
White							
	Success	100%	100%	83%	86%	100%	100%
	Non-Success	0%	0%	0%	0%	0%	0%
	Withdrawal	0%	0%	17%	14%	0%	0%
	Total Percent	100%	100%	100%	100%	100%	100%
	Total Enrolled	4	6	6	7	3	1