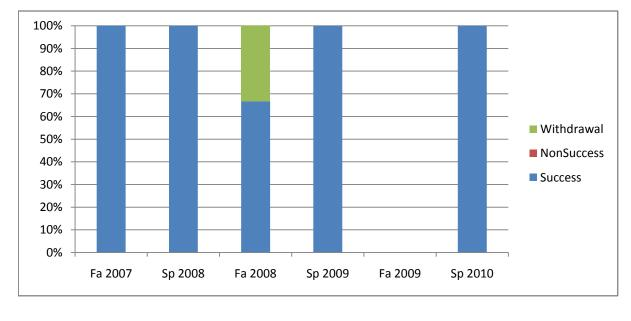
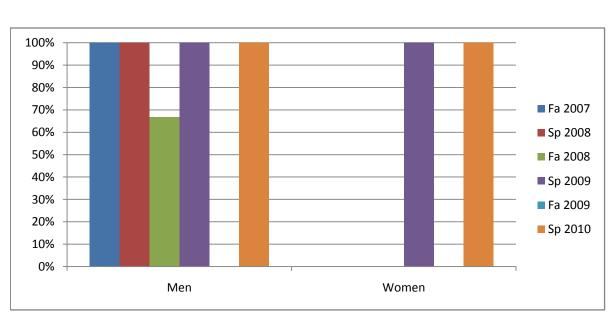
Chabot Success, Non-Success, and Withdrawal Rates By Semester Course: PHED 2RFF



	Fa 2007	Sp 2008	Fa 2008	Sp 2009	Fa 2009	Sp 2010
Success	100%	100%	67%	100%	0%	100%
Non-Success	0%	0%	0%	0%	0%	0%
Withdrawal	0%	0%	33%	0%	0%	0%
Total Percent	100%	100%	100%	100%	0%	100%
Total Enrolled	4	2	3	5	0	4

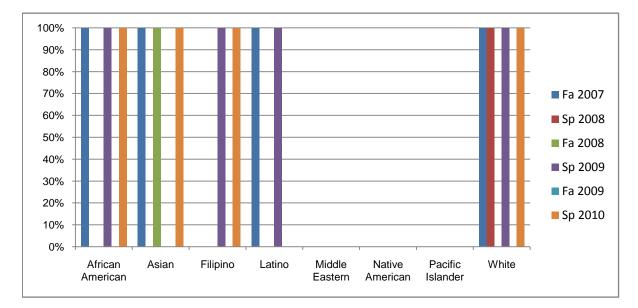
Gender_Totals_Course



Chabot Success Rates By Gender and Semester Course: PHED 2RFF

	Fa 2007	Sp 2008	Fa 2008	Sp 2009	Fa 2009	Sp 2010
Men						
Success	100%	100%	67%	100%	0%	100%
Non-Success	0%	0%	0%	0%	0%	0%
Withdrawal	0%	0%	33%	0%	0%	0%
Total Percent	100%	100%	100%	100%	0%	100%
Total Enrolled	4	2	3	4	0	3
Women						
Success	0%	0%	0%	100%	0%	100%
Non-Success	0%	0%	0%	0%	0%	0%
Withdrawal	0%	0%	0%	0%	0%	0%
Total Percent	0%	0%	0%	100%	0%	100%
Total Enrolled	0	0	0	1	0	1

Ethnicity_Totals_Course



Chabot Success Rates By Ethnicity and Semester Course: PHED 2RFF

		Fa 2007	Sp 2008	Fa 2008	Sp 2009	Fa 2009	Sp 2010
African A	merican						
	Success	100%	0%	0%	100%	0%	100%
	Non-Success	0%	0%	0%	0%	0%	0%
	Withdrawal	0%	0%	0%	0%	0%	0%
	Total Percent	100%	0%	0%	100%	0%	100%
	Total Enrolled	1	0	0	2	0	1
Asian							
	Success	100%	0%	100%	0%	0%	100%
	Non-Success	0%	0%	0%	0%	0%	0%
	Withdrawal	0%	0%	0%	0%	0%	0%
	Total Percent	100%	0%	100%	0%	0%	100%
	Total Enrolled	1	0	2	0	0	1
Filipino							
-	Success	0%	0%	0%	100%	0%	100%
	Non-Success	0%	0%	0%	0%	0%	0%
	Withdrawal	0%	0%	0%	0%	0%	0%
	Total Percent	0%	0%	0%	100%	0%	100%
	Total Enrolled	0	0	0	1	0	1
Latino							
	Success	100%	0%	0%	100%	0%	0%
	Non-Success	0%	0%	0%	0%	0%	0%
	Withdrawal	0%	0%	0%	0%	0%	0%
	Total Percent	100%	0%	0%	100%	0%	0%
	Total Enrolled	1	0	0	1	0	0
Middle E	astern						
	Success	0%	0%	0%	0%	0%	0%
	Non-Success	0%	0%	0%	0%	0%	0%
	Withdrawal	0%	0%	0%	0%	0%	0%

	Total Percent	0%	0%	0%	0%	0%	0%	
	Total Enrolled	0	0	0	0	0	0	
Native American								
	Success	0%	0%	0%	0%	0%	0%	
	Non-Success	0%	0%	0%	0%	0%	0%	
	Withdrawal	0%	0%	0%	0%	0%	0%	
	Total Percent	0%	0%	0%	0%	0%	0%	
	Total Enrolled	0	0	0	0	0	0	
Pacific Is	slander							
	Success	0%	0%	0%	0%	0%	0%	
	Non-Success	0%	0%	0%	0%	0%	0%	
	Withdrawal	0%	0%	0%	0%	0%	0%	
	Total Percent	0%	0%	0%	0%	0%	0%	
	Total Enrolled	0	0	0	0	0	0	
White								
	Success	100%	100%	0%	100%	0%	100%	
	Non-Success	0%	0%	0%	0%	0%	0%	
	Withdrawal	0%	0%	100%	0%	0%	0%	
	Total Percent	100%	100%	100%	100%	0%	100%	
	Total Enrolled	1	2	1	1	0	1	