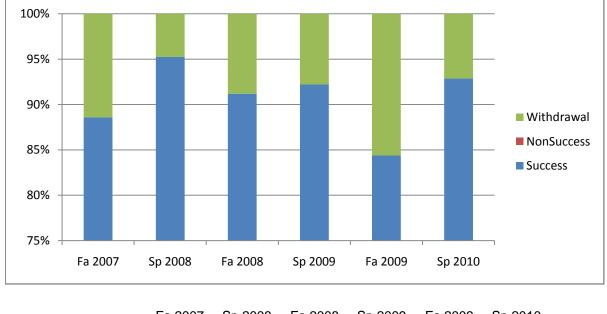
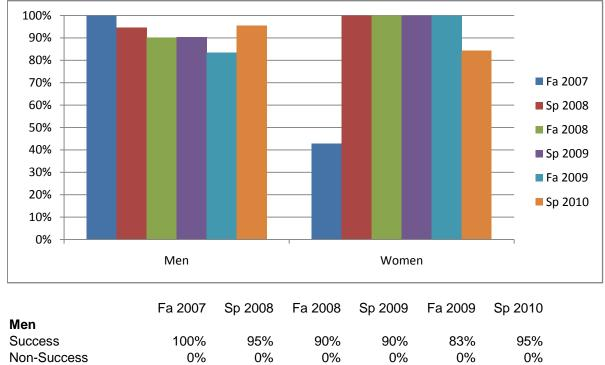
Chabot Success, Non-Success, and Withdrawal Rates By Semester Course: PHED 2SI

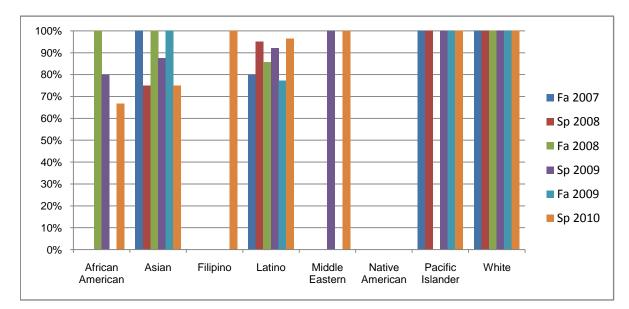


	Fa 2007	Sp 2008	Fa 2008	Sp 2009	Fa 2009	Sp 2010
Success	89%	95%	91%	92%	84%	93%
Non-Success	0%	0%	0%	0%	0%	0%
Withdrawal	11%	5%	9%	8%	16%	7%
Total Percent	100%	100%	100%	100%	100%	100%
Total Enrolled	35	63	34	77	32	84

Chabot Success Rates By Gender and Semester Course: PHED 2SI



Men						
Success	100%	95%	90%	90%	83%	95%
Non-Success	0%	0%	0%	0%	0%	0%
Withdrawal	0%	5%	10%	10%	17%	5%
Total Percent	100%	100%	100%	100%	100%	100%
Total Enrolled	28	55	30	61	30	64
Women						
Success	43%	100%	100%	100%	100%	84%
Non-Success	0%	0%	0%	0%	0%	0%
Withdrawal	57%	0%	0%	0%	0%	16%
Total Percent	100%	100%	100%	100%	100%	100%
Total Enrolled	7	7	3	15	1	19



Chabot Success Rates By Ethnicity and Semester Course: PHED 2SI

		Fa 2007	Sp 2008	Fa 2008	Sp 2009	Fa 2009	Sp 2010
African A	American						
	Success	0%	0%	100%	80%	0%	67%
	Non-Success	0%	0%	0%	0%	0%	0%
	Withdrawal	0%	0%	0%	20%	0%	33%
	Total Percent	0%	0%	100%	100%	0%	100%
	Total Enrolled	0	0	4	5	0	6
Asian							
	Success	100%	75%	100%	88%	100%	75%
	Non-Success	0%	0%	0%	0%	0%	0%
	Withdrawal	0%	25%	0%	13%	0%	25%
	Total Percent	100%	100%	100%	100%	100%	100%
	Total Enrolled	6	4	3	8	4	4
Filipino							
	Success	0%	0%	0%	0%	0%	100%
	Non-Success	0%	0%	0%	0%	0%	0%
	Withdrawal	0%	0%	0%	0%	0%	0%
	Total Percent	0%	0%	0%	0%	0%	100%
	Total Enrolled	0	0	0	0	0	2
Latino							
	Success	80%	95%	86%	92%	77%	96%
	Non-Success	0%	0%	0%	0%	0%	0%
	Withdrawal	20%	5%	14%	8%	23%	4%
	Total Percent	100%	100%	100%	100%	100%	100%
	Total Enrolled	20	40	21	50	22	54
Middle Eastern							
	Success	0%	0%	0%	100%	0%	100%
	Non-Success	0%	0%	0%	0%	0%	0%
	Withdrawal	0%	0%	0%	0%	0%	0%

	Total Percent	0%	0%	0%	100%	0%	100%
	Total Enrolled	0	0	0	1	0	2
Native American							
	Success	0%	0%	0%	0%	0%	0%
	Non-Success	0%	0%	0%	0%	0%	0%
	Withdrawal	0%	0%	0%	0%	0%	0%
	Total Percent	0%	0%	0%	0%	0%	0%
	Total Enrolled	0	0	0	0	0	0
Pacific Is	slander						
	Success	100%	100%	0%	100%	100%	100%
	Non-Success	0%	0%	0%	0%	0%	0%
	Withdrawal	0%	0%	0%	0%	0%	0%
	Total Percent	100%	100%	0%	100%	100%	100%
	Total Enrolled	1	1	0	2	2	3
White							
	Success	100%	100%	100%	100%	100%	100%
	Non-Success	0%	0%	0%	0%	0%	0%
	Withdrawal	0%	0%	0%	0%	0%	0%
	Total Percent	100%	100%	100%	100%	100%	100%
	Total Enrolled	5	11	3	4	4	8