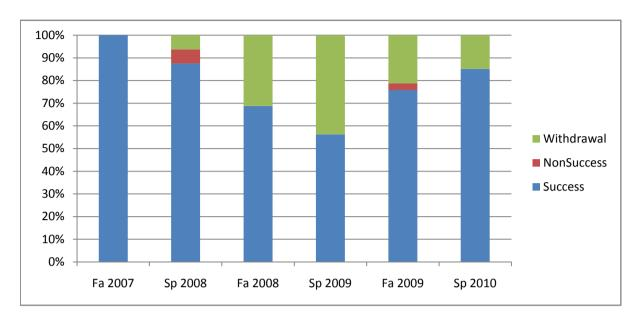
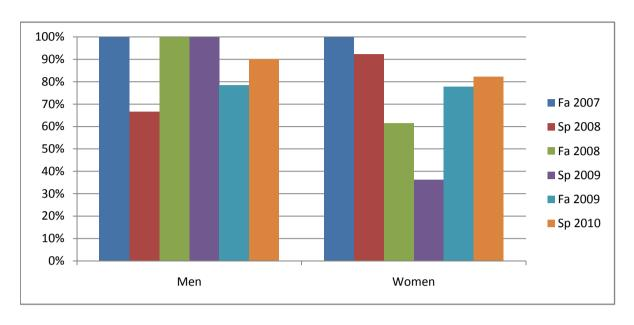
Chabot Success, Non-Success, and Withdrawal Rates By Semester Course: PHED 2WFF



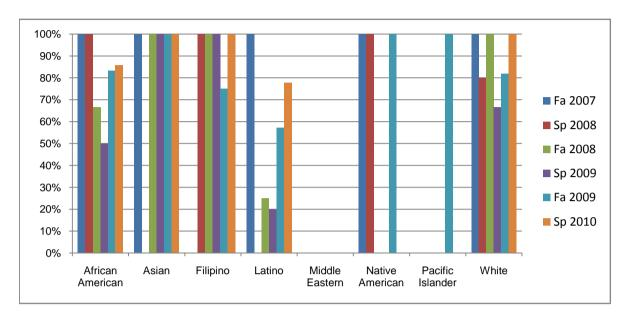
	Fa 2007	Sp 2008	Fa 2008	Sp 2009	Fa 2009	Sp 2010
Success	100%	88%	69%	56%	76%	85%
Non-Success	0%	6%	0%	0%	3%	0%
Withdrawal	0%	6%	31%	44%	21%	15%
Total Percent	100%	100%	100%	100%	100%	100%
Total Enrolled	14	16	16	16	33	27

Chabot Success Rates By Gender and Semester Course: PHED 2WFF



	Fa 2007	Sp 2008	Fa 2008	Sp 2009	Fa 2009	Sp 2010
Men		•		•		•
Success	100%	67%	100%	100%	79%	90%
Non-Success	0%	0%	0%	0%	7%	0%
Withdrawal	0%	33%	0%	0%	14%	10%
Total Percent	100%	100%	100%	100%	100%	100%
Total Enrolled	6	3	3	5	14	10
Women						
Success	100%	92%	62%	36%	78%	82%
Non-Success	0%	8%	0%	0%	0%	0%
Withdrawal	0%	0%	38%	64%	22%	18%
Total Percent	100%	100%	100%	100%	100%	100%
Total Enrolled	8	13	13	11	18	17

Chabot Success Rates By Ethnicity and Semester Course: PHED 2WFF



		Fa 2007	Sp 2008	Fa 2008	Sp 2009	Fa 2009	Sp 2010
African A	merican		•		•		•
	Success	100%	100%	67%	50%	83%	86%
	Non-Success	0%	0%	0%	0%	0%	0%
	Withdrawal	0%	0%	33%	50%	17%	14%
	Total Percent	100%	100%	100%	100%	100%	100%
	Total Enrolled	1	6	6	4	6	7
Asian							
	Success	100%	0%	100%	100%	100%	100%
	Non-Success	0%	0%	0%	0%	0%	0%
	Withdrawal	0%	0%	0%	0%	0%	0%
	Total Percent	100%	0%	100%	100%	100%	100%
	Total Enrolled	3	0	2	3	1	3
Filipino							
	Success	0%	100%	100%	100%	75%	100%
	Non-Success	0%	0%	0%	0%	0%	0%
	Withdrawal	0%	0%	0%	0%	25%	0%
	Total Percent	0%	100%	100%	100%	100%	100%
	Total Enrolled	0	3	1	1	4	2
Latino							
	Success	100%	0%			57%	
	Non-Success	0%	0%	0%		0%	
	Withdrawal	0%	100%	75%		43%	22%
	Total Percent	100%	100%	100%	100%	100%	100%
	Total Enrolled	4	1	4	5	7	9
Middle Eastern							
	Success	0%	0%				
	Non-Success	0%	0%	0%		0%	0%
	Withdrawal	0%	0%	0%	0%	0%	0%

	Total Percent	0%	0%	0%	0%	0%	0%
	Total Enrolled	0	0	0	0	0	0
Native A	merican						
	Success	100%	100%	0%	0%	100%	0%
	Non-Success	0%	0%	0%	0%	0%	0%
	Withdrawal	0%	0%	0%	0%	0%	0%
	Total Percent	100%	100%	0%	0%	100%	0%
	Total Enrolled	1	1	0	0	1	0
Pacific Is	slander						
	Success	0%	0%	0%	0%	100%	0%
	Non-Success	0%	0%	0%	0%	0%	0%
	Withdrawal	0%	0%	0%	0%	0%	0%
	Total Percent	0%	0%	0%	0%	100%	0%
	Total Enrolled	0	0	0	0	1	0
White							
	Success	100%	80%	100%	67%	82%	100%
	Non-Success	0%	20%	0%	0%	0%	0%
	Withdrawal	0%	0%	0%	33%	18%	0%
	Total Percent	100%	100%	100%	100%	100%	100%
	Total Enrolled	3	5	2	3	11	5