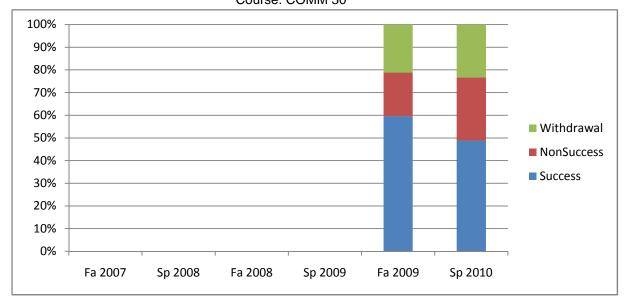
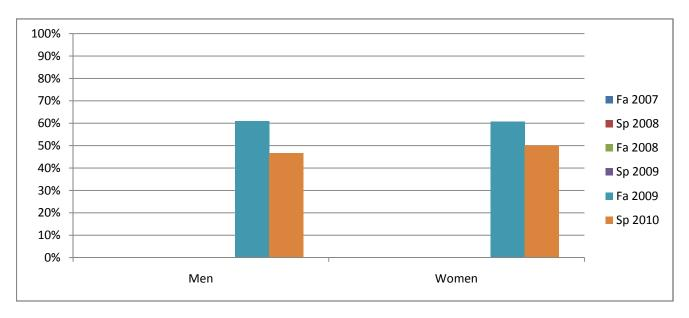
Chabot Success, Non-Success, and Withdrawal Rates By Semester Course: COMM 30



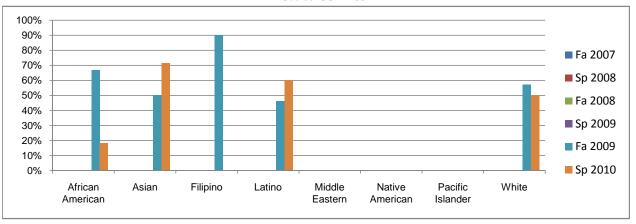
	Fa 2007	Sp 2008	Fa 2008	Sp 2009	Fa 2009	Sp 2010
Success	0%	0%	0%	0%	60%	49%
Non-Success	0%	0%	0%	0%	19%	28%
Withdrawal	0%	0%	0%	0%	21%	23%
Total Percent	0%	0%	0%	0%	100%	100%
Total Enrolled	0	0	0	0	52	43

Chabot Success Rates By Gender and Semester Course: COMM 30



	Fa 2007	Sp 2008	Fa 2008	Sp 2009	Fa 2009	Sp 2010
Men		•		·		
Success	0%	0%	0%	0%	61%	47%
Non-Success	0%	0%	0%	0%	22%	20%
Withdrawal	0%	0%	0%	0%	17%	33%
Total Percent	0%	0%	0%	0%	100%	100%
Total Enrolled	0	0	0	0	23	15
Women						
Success	0%	0%	0%	0%	61%	50%
Non-Success	0%	0%	0%	0%	14%	32%
Withdrawal	0%	0%	0%	0%	25%	18%
Total Percent	0%	0%	0%	0%	100%	100%
Total Enrolled	0	0	0	0	28	28

Chabot Success Rates By Ethnicity and Semester Course: COMM 30



		Fa 2007	Sp 2008	Fa 2008	Sp 2009	Fa 2009	Sp 2010
African Ame							
	Success	0%	0%	0%	0%	67%	18%
	Non-Success	0%	0%	0%	0%	8%	36%
	Withdrawal	0%	0%	0%	0%	25%	45%
	Total Percent	0%	0%	0%	0%	100%	100%
	Total Enrolled	0	0	0	0	12	11
Asian							
	Success	0%	0%	0%	0%	50%	71%
	Non-Success	0%	0%	0%	0%	0%	14%
	Withdrawal	0%	0%	0%	0%	50%	14%
	Total Percent	0%	0%	0%	0%	100%	100%
	Total Enrolled	0	0	0	0	4	7
Filipino							
-	Success	0%	0%	0%	0%	90%	0%
	Non-Success	0%	0%	0%	0%	10%	0%
	Withdrawal	0%	0%	0%	0%	0%	0%
	Total Percent	0%	0%	0%	0%	100%	0%
	Total Enrolled	0	0	0	0	10	0
Latino							
	Success	0%	0%	0%	0%	46%	60%
	Non-Success	0%	0%	0%	0%	23%	30%
	Withdrawal	0%	0%	0%	0%	31%	10%
	Total Percent	0%	0%	0%	0%	100%	100%
	Total Enrolled	0	0	0	0	13	10
Middle Easte			-				
	Success	0%	0%	0%	0%	0%	0%
	Non-Success	0%	0%	0%	0%	0%	0%
	Withdrawal	0%	0%	0%	0%	0%	0%
	Total Percent	0%	0%	0%	0%	0%	0%
	Total Enrolled	0	0	0	0	0	0
Native Amer		•	·	Ū	·	·	•
Native Airie	Success	0%	0%	0%	0%	0%	0%
	Non-Success	0%	0%	0%	0%	0%	0%
	Withdrawal	0%	0%	0%	0%	0%	0%
	Total Percent	0%	0%	0%	0%	0%	0%
	Total Enrolled	0 %	0 %	0%	0%	0%	0
Pacific Islan		U	U	U	U	U	·
raciiic isiaii	Success	0%	0%	0%	0%	0%	0%
	Non-Success	0%	0% 0%	0% 0%	0% 0%	100%	0%
	Withdrawal						
		0%	0%	0%	0%	0%	100%
	Total Percent	0%	0%	0%	0%	100%	100%
	Total Enrolled	0	0	0	0	1	1
White	•	664	001	201	001	F70'	F 00/
	Success	0%	0%	0%	0%	57%	50%
	Non-Success	0%	0%	0%	0%	14%	38%
	Withdrawal	0%	0%	0%	0%	29%	13%
	Total Percent	0%	0%	0%	0%	100%	100%
	Total Enrolled	0	0	0	0	7	8